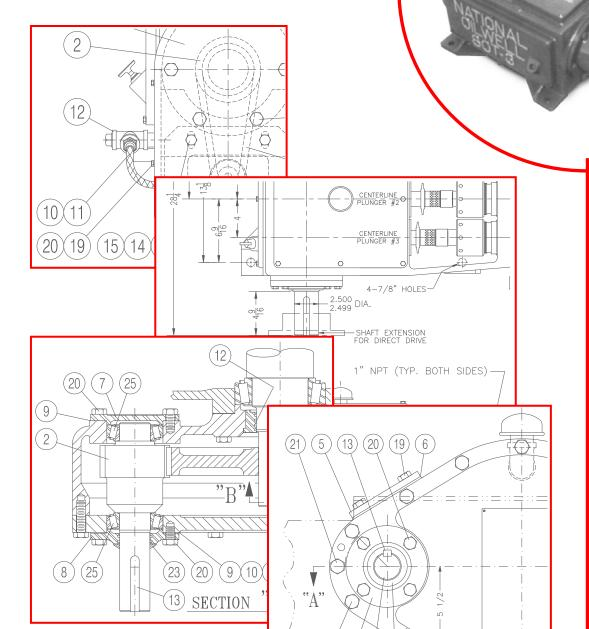


80T-3 Triplex Plunger Pump Parts List



Types: 80T-3L 80T-3M 80T-3H

80T-3

Sales / Technical Information

USA Tollfree: 1 (800) 324-4706 **Phone:** 1 (918) 447-4600 **Fax:** 1 (918) 447-4677 **Internet:** http://www.nov.com

REVISED: AUGUST 21, 2007 REVISED: JULY 12, 2005 ISSUE: MARCH 1, 2000

Houston, Texas 77210-4638

(8)(2)

NATIONAL OILWELL VARCO

Parts List Triplex Plunger Pump 80T-3



Rated input horsepower

"T" Triplex

Stroke Length (in.)

Fluid end pressure ranges

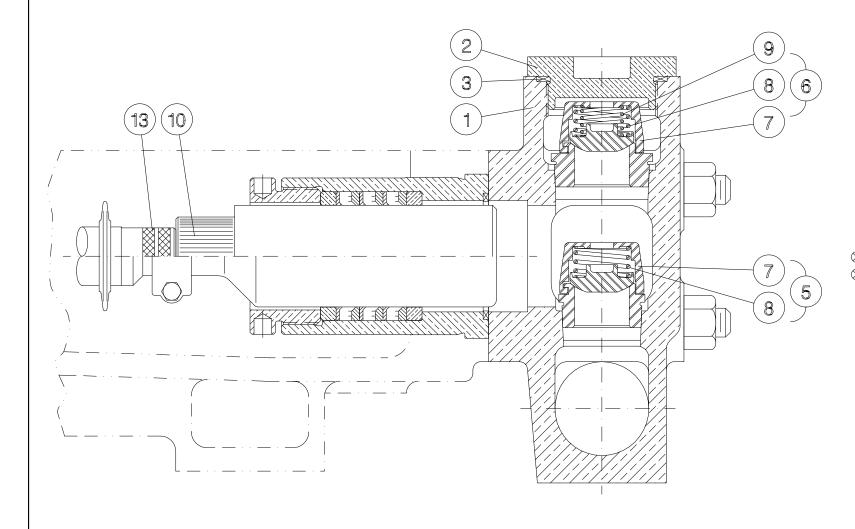
"L" Low, "M" Medium, "H" High

Index and Check List:

PAGE	DWG. NUMBER	DESCRIPTION	SERIES OF ISSUE	DATE OF ISSUE
1	171066980	ASSEMBLY, FLUID END, 80T-3L - (THREADED- ALUM. BRZ.)	SECOND	8-21-07
2	171067080	ASSEMBLY, FLUID END, 80T-3L - (FLANGED- ALUM. BRZ.)	SECOND	8-21-07
3	171067180	ASSEMBLY, FLUID END, 80T-3M - ALUM. BRZ.	FOURTH	8-21-07
4	171067280	ASSEMBLY, FLUID END, 80T-3H - ALUM. BRZ.	FOURTH	8-21-07
5	171067380	POWER END ASSEMBLY	THIRD	6-6-05
6	171067480	CRANKSHAFT ASSEMBLY	SECOND	6-7-05
7	171067580	SEVERE DUTY VALVE ASSEMBLY	SECOND	8-21-07
8	171067680	CAGE VALVE SERVICE – S.S. PLATE, BOTTOM GUIDED, AND BALL AND SEAT	FIRST	12-15-96
9	171067780	VALVE SERVICE KITS – SPHERICAL SEAT TAPERED SEAT	SECOND	8-21-07
10	171067880	VALVE SERVICE KITS – NOV TAPERED SEAT AND CAGE TYPE	FIRST	12-15-96
11	171067980	GEAR REDUCER ASSEMBLY (ALL RATIOS)	FIRST	12-15-96
12	171068080	PLUNGER KIT ASSEMBLY, 80T-3L, 3M	SECOND	5-17-05
13	171068180	PLUNGER KIT ASSEMBLY, 80T-3M, 3H	SECOND	3-23-07
14	171068280	PLUNGER KIT ASSEMBLY, S.S. W/ KEVLAR PACKING 80T-3L, 3M	THIRD	2-26-07
15	171068380	PLUNGER KIT ASSEMBLY, S.S. W/ KEVLAR PACKING 80T-3H	SECOND	2-23-07
16	171068480	PLUNGER / INTERMEDIATE ROD ASSY., DBL. TAPERED CLAMP	FIRST	12-15-96
17	171068580	PLUNGER / INTERMEDIATE ROD ASSY., THREADED PLUNGER	FIRST	12-15-96
18	171068680	LUBRICATOR ASSY. PIPING, 3-FEED R.H. / L.H.	FIRST	12-15-96
19	171068780	OPTIONAL ACCESSORIES	FIRST	12-15-96
20	171068880	LOW PRESSURE PLASTIC BODY, IN-LINE SUCTION DAMPENER	FIRST	12-15-96
21	171068980	80T-3 AUXILIARY LUBE SYSTEM – SLOW SPEED	FIRST	12-15-96
22	171069080	OUTLINE DRAWING 80T-3 W/O GEAR REDUCER	FIRST	12-15-96
23	171069180	OUTLINE DRAWING 80T-3 W/ GEAR REDUCER	FIRST	12-15-96

Revisions effective August 21, 2007 – updated logo; drawing number 171067580 was Durabla Tapered Seat; revised pages 1 thru 4, 9, and pages 13-15.

LTR		DESCRIPTION	OF CHAN	IGE	MADE CHKD	DATE	APPROVED	м по
Α	REMOVED	DURABLA VALVES			MTH RPQ	8.21.07		
A1	REMOVED	INDIVIDUAL VALVE	AND SEAT P	ART NUMBERS	MTH RPQ	8.21.07		



		171015714-80S (NI ALUM BRZ) ASSY. WITH SPHERICAL VALVES	★ ITEM NOT SHOWN FOR CLAIRITY ⊗ FOR SHIPPING PURPOSES ONLY	
	QTY. REQ'D	PART NUMBERS	MATERIAL/SPECIFICATION	ITEM NO.
	1	171015814-80	CYLINDER ONLY, FLUID	1
	3	1710073	COVER, CYLINDER TOP	2
Ī	3	2410031343	PACKING, TOP COVER	3
ж	1	1710270	BAR, STUFFING BOX ADJUSTING NUT	4
	3	1792520-25	VALVE CPT., SPHERICAL SUCT. INCL.	5
İ	3	1792522-25	VALVE CPT., SPHERICAL DISCH.	6
İ	1	1792524-6	RETAINER, SPRING	7
	1	1792525	SPRING, OUTER	8
Ī	1	1792526	SPRING, INNER	9
	3	SEE PAGES 12, 13, 14 & 15	STD. PLUNGER KIT SELECTION	10
\otimes	2	#24-S	CAPLUG	11
\otimes	2	#501	CAPLUG	12
	3	SEE PAGES 16 & 17	80T INT. ROD SCREW OR CLAMP TYPE	13

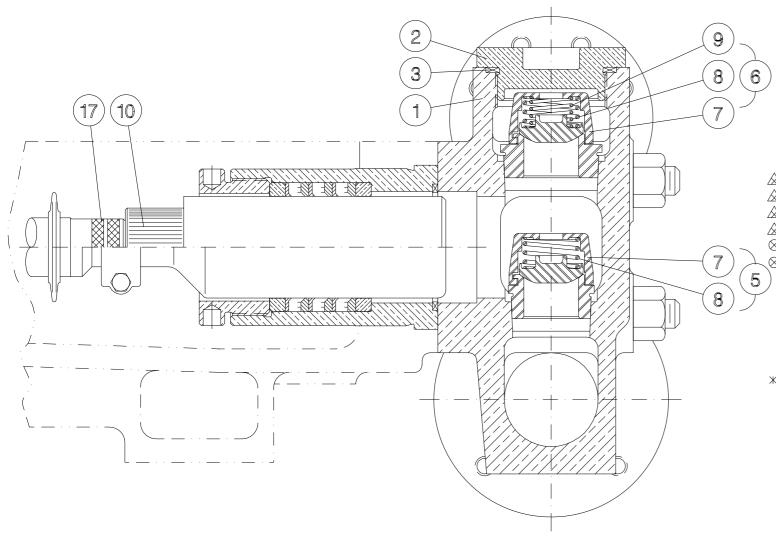
NATIONAL OILWELL VARCO

tle fluid end assy. (threaded) shown with 3¹/4'' & 3³/8'' plunger only 80t-3l triplex plunger pump

				_
SIZE	REFERENCE No.	DRAWING No.		REV
В		171066	<u> 69-80</u>	A
SCALE	1 /7 EST W	Т	CUEET 1 (1

1 /3|5

LTR	DESCRIPTION OF CHANGE	MADE CHKD	DATE	APPROVED	мк	10
Α	REMOVED DURABLA VALVES	MTH RPQ	8.21.07			
Δ1	REMOVED INDIVIDUAL VALVE AND SEAT PART NUMBER	SMTH OPQ	8 21 07			



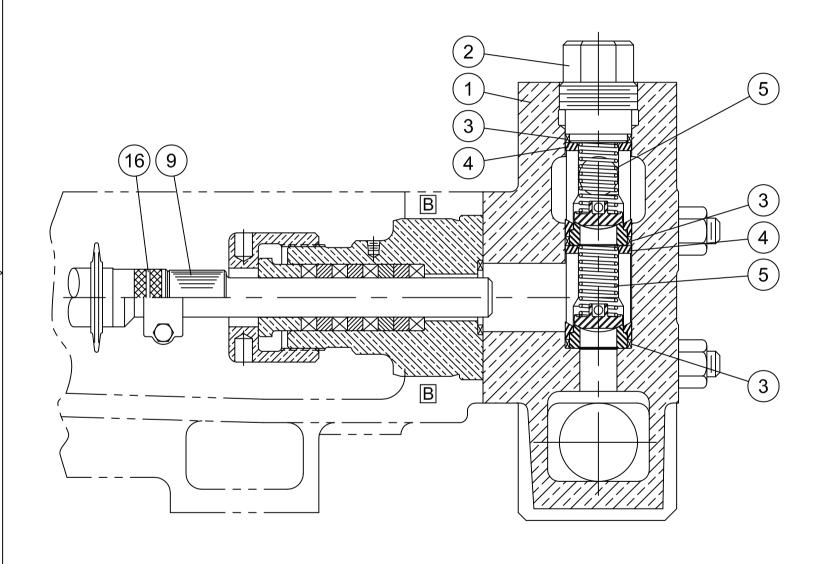
-				
3	SEE	PAGES 16 & 17	80T INT. ROD SCREW OR CLAMP TYPE	17
<u></u> 16	700	0039911	CAPSCREW, $\frac{5}{8}$ -11 x $2\frac{1}{2}$ " LG. HEX HD DISCH. CONN.	16
<u>8</u>	700	0039711	CAPSCREW, 5/8-11 x 2" LG. HEX HD SUCT. CONN.	15
<u>A</u> 2	690	08011	RING, OVAL JOINT R-23	14
<u>A</u> 2	601	0019	GASKET, 3" FLAT RING	13
⊗ 2	#19		CAPLUG	12
⊗ 2	#55	5 - A	CAPLUG	11
) 3	SEE	PAGES 12, 13, 14 & 15	STD. PLUNGER KIT SELECTION	10
1	179	2526	SPRING, INNER	9
1	179	2525	SPRING, OUTER	8
1	179	2524-6	RETAINER, SPRING	7
3	179	2522-25	VALVE CPT., SPHERICAL DISCH.	6
3	179	2520-25	VALVE CPT., SPHERICAL SUCT.	5
* 1	1710	0270	BAR, STUFFING BOX ADJUSTING NUT	4
3	241	0031343	PACKING, TOP COVER	3
3	1710	0073	COVER, CYLINDER TOP	2
1	1710)414-1480	CYLINDER ONLY, FLUID	1
QTY RE	Q'D	PART NUMBERS	MATERIAL/SPECIFICATION	ITEM NO.
		1710413-1480S (NI ALUM BRZ) ASSY. WITH PHERICAL VALVES	★ ITEM NOT SHOWN FOR CLAIRITY ⊗ FOR SHIPPING PURPOSES ONLY △ SHIPPED SEPERATELY	
		LIS	ST OF MATERIAL	

NATIONAL OILWELL VARCO

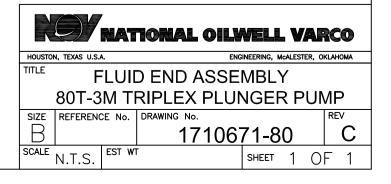
FLUID END ASSY. (FLANGED)
SHOWN WITH 31/4" & 33/8" PLUNGER ONLY
80T-3L TRIPLEX PLUNGER PUMP

SIZE REFERENCE No. DRAWING No. 1710670-80 A SHEET 1 OF

•	00					
	LTR	DESCRIPTION OF CHANGE	MADE CHKD	DATE	APPROVED	M NO
	В	REMOVED STUFFING BOX BUSHING	DCP RPQ	2.23.07		
	С	REMOVED DURABLA VALVES	MTH RPQ	8.21.07		
	C1	REMOVED INDIVIDUAL VALVE AND SEAT PART NUMBERS	MTH RPQ	8.21.07		

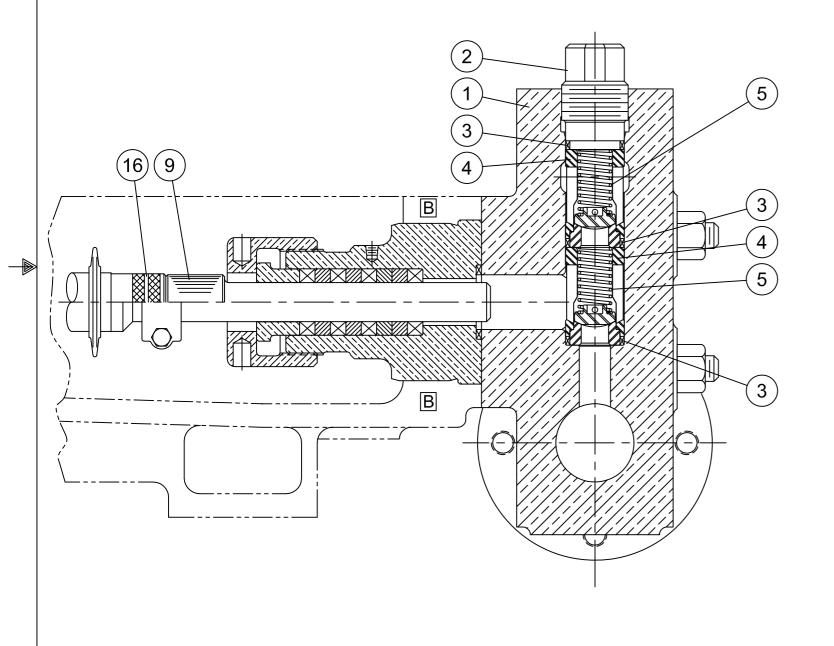


3	SEE PAGES 16 & 17	80T INT. ROD SCREW OR CLAMP TYPE	16
8	700052510	SCREW, 1" x 2 3/4" HEX HD. CAP - DISCH. CONN.	15
. 8	700039711	SCREW, 5/8" x 2 HEX HD. CAP - SUCT. CONN.	14
. 2	6908004	RING, OVAL JOINT R-20	13
. 2	6010016	GASKET, 2 1/2" FLAT RING	12
2	#250	CAPLUG	11
2	#17	CAPLUG	10
3	SEE PAGES 12, 13, 14 & 15	STD. PLUNGER KIT SELECTION	9
1	1 1710270 BAR, STUFFING BOX ADJUSTMENT NUT		8
6	1711500-25	VALVE COMPLETE, BG CAGE	7
6	1711450-25	VALVE COMPLETE, SPHERICAL	6
6	1709033	SPRING, BALL VALVE	5
6	17094276	CAGE, VALVE	4
9	1711112	SEAL, VALVE CAGE	3
3	1709073	COVER, CYLINDER TOP	2
1	1710377-1480	CYLINDER ONLY, FLUID	1
QTY REQ'D	PART NUMBERS	MATERIAL/SPECIFICATION	ITEM No.
	1710376-1480S (NI ALUM BRZ)	* ITEM NOT SHOWN FOR CLAIRITY	
	ASSY. WITH		
	SPHERICAL VALVES	▲ SHIPPED SEPERATELY	
		LIST OF MATERIAL	

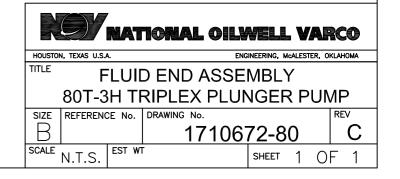


DWG NO	1710672-80	SHT 1
--------	------------	-------

_								
	LTR		DESCRIPTION OF CHANGE	MADE CHKD	DATE	APPROVED	M N	10
	В	REMOV	ED STUFFING BOX BUSHING	DCP RPQ	2.23.07			
	С	REMOVE	ED DURABLA VALVES	MTH RPQ	8.21.07			
	C1	REMOVED	INDIVIDUAL VALVE AND SEAT PART NUMBERS	MTH RPQ	8.21.07			

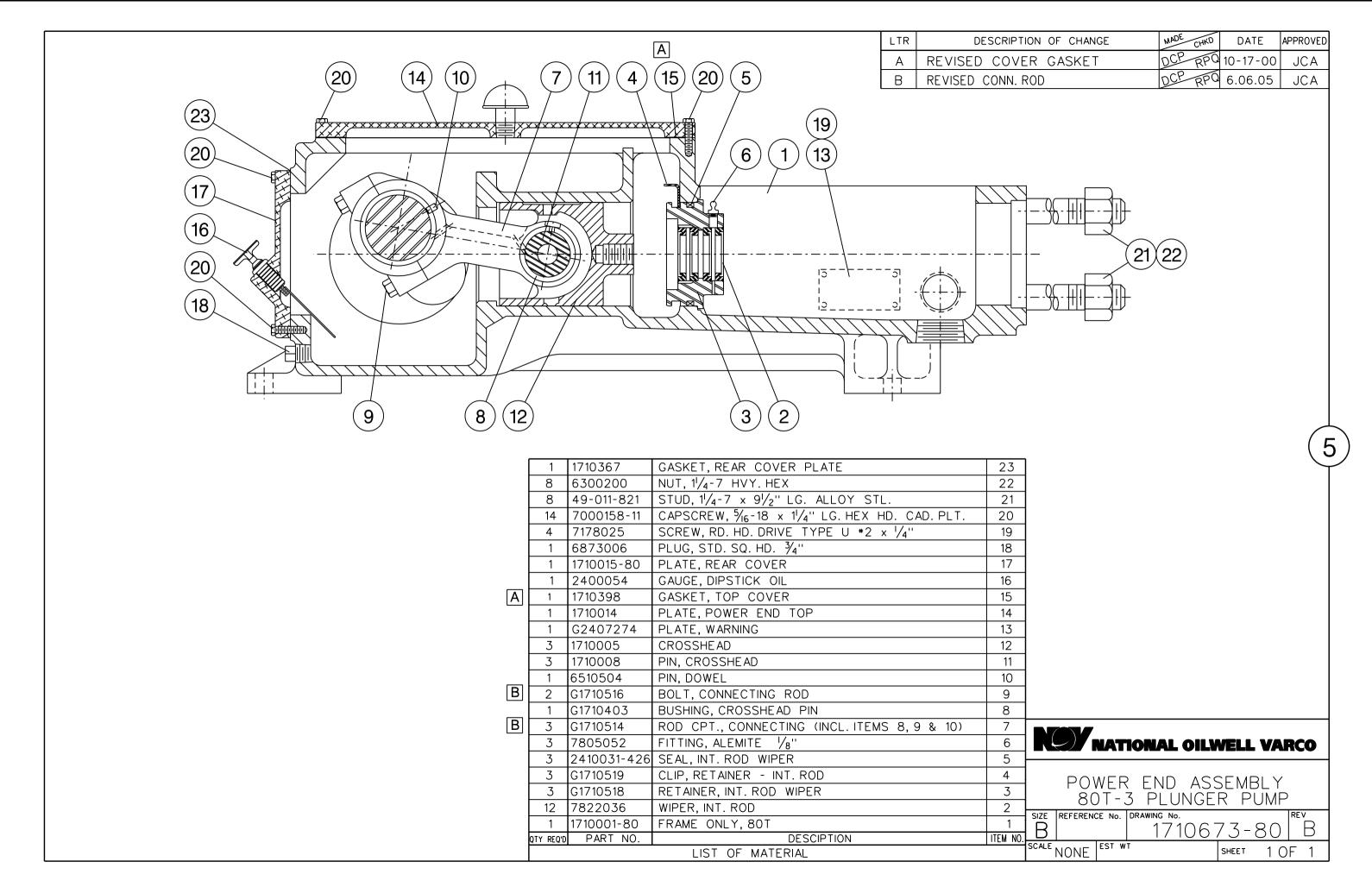


		(NI ALUM BRZ) ASSY. WITH	⊗ FOR SHIPPING PURPOSES ONLY ♠ SHIPPED SEPERATELY	
		1710376-1480S	★ ITEM NOT SHOWN FOR CLAIRITY	
[QTY REQ'D	PART NUMBERS	MATERIAL/SPECIFICATION	ITEM N
ı	1	171006214	CYLINDER ONLY, FLUID	1
İ	3	1710144	COVER, CYLINDER TOP	2
ı	9	1710112	SEAL, VALVE CAGE	3
ı	6	17103356	CAGE. VALVE	4
ı	6	1710326	SPRING, BALL VALVE	5
ı	6	1710510-25	VALVE COMPLETE, SPHERICAL	6
	6	1710500-25	VALVE COMPLETE, BG CAGE	7
ĸ	1	1710270	BAR, STUFFING BOX ADJUSTMENT NUT	8
٦	3 SEE PAGES 12, 13, 14 & 15		STD. PLUNGER KIT SELECTION	9
8	2	#17	CAPLUG CAPLUG	10
8	2 2	6010015 #250	GASKET, 2 1/2" FLAT RING CAPLUG	12
<u>&</u> &	2	6908008	RING, OVAL JOINT R-21	13
爋	8	700044011	SCREW, 3/4" x 2" HEX HD. CAP — SUCT. CONN.	14
爋	8	700052810	SCREW, 1" x 3 1/2" HEX HD. CAP - DISCH. CONN.	15
	3	SEE PAGES 16 & 17	80T INT. ROD SCREW OR CLAMP TYPE	16

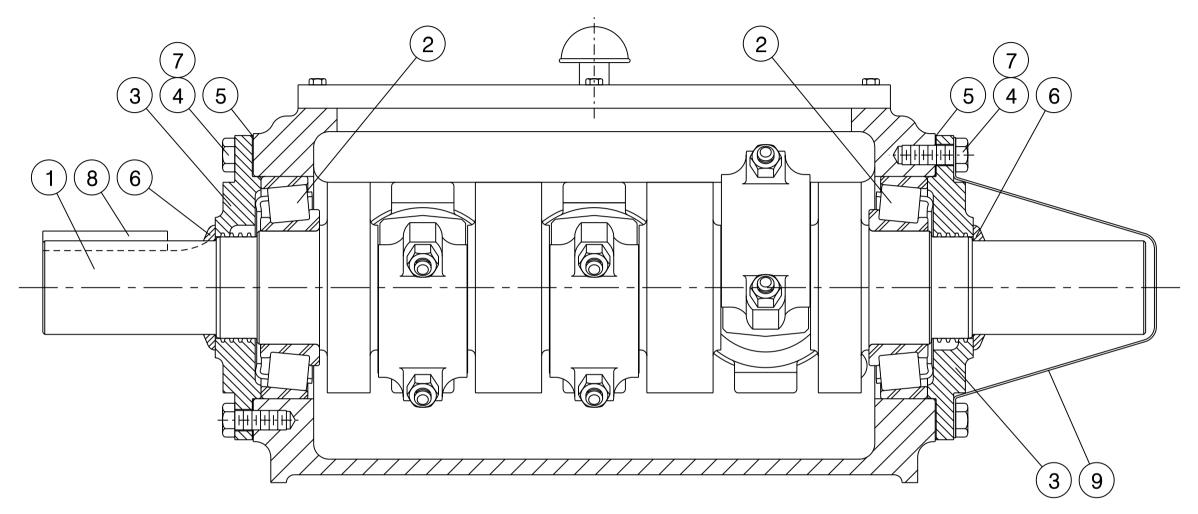


4









*	*
	*

1	1710129	COVER, CRANKSHAFT EXT. (SLOTTED - LUBRICATOR)	9
1	1710128	COVER, CRANKSHAFT EXT. (SOLID)	9
1	2401710	KEY, CRANKSHAFT $\frac{3}{4}$ " x $\frac{3}{4}$ " x 4" LG.	8
6 FT.	59-800-016	WIRE, #16 GA. ANNEALED	7
2	7804040	EXCLUDER, DIRT	6
6	1713627	SHIM, .007 BRG. RETAINER	
6	1713625	SHIM, .005 BRG. RETAINER	5
2	1713620	SHIM, .020 BRG. RETAINER	
12	2400680	CAPSCREW, $\frac{5}{8}$ -11 x $\frac{1}{2}$ " LG. DRLD. HD. HEX	4
2	1710011	RETAINER, CRANKSHAFT BEARING	3
2	ZT-3621	BEARING, TIMKEN	2
1	G1710002	CRANKSHAFT	1
QTY REQ') PART NO.	DESCIPTION /MATERIAL /SPECIFICATION	ITEM NO.

LIST OF MATERIAL

* FURNISHED ONLY WHEN NO ACCESSORY DRIVES ARE REQUIRED

** OPTIONAL EQUIPMENT

NATIONAL OILWELL VARCO

TITLE CRANKSHAFT ASSEMBLY

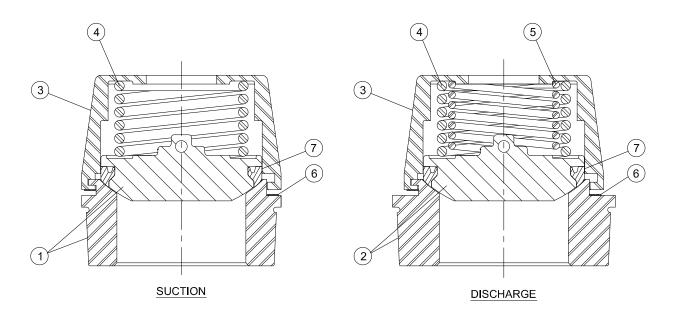
80T-3 PLUNGER PUMP

SIZE REFERENCE No. DRAWING No.
1710674-80 A

SCALE 1/3 EST WT SHEET 1 OF 1

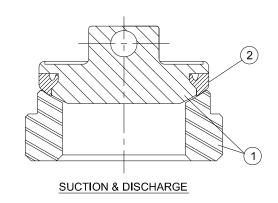
SHEET 1 OF

LTR	DESCRIPTION OF CHANGE	MADE CHKD	DATE	APPROVED	M NO
Α	WAS DURABLA TAPERED SEAT VALVE ASSY	WFL RPQ	8.21.07		



1	9707087	SEAL / INSERT	7
1	9707083	WAVE RING	6
1	1792526	SPRING, INNER	5
1	1792525	SPRING, OUTER	4
1	1792524-6W	RETAINER, SPRING	3
1	1792522-25SD	VALVE CPT., DISCHARGE - SEVERE DUTY	2
1	1792520-25SD	VALVE CPT., SUCTION - SEVERE DUTY	1
OTV DEOID	DART No.	DESCRIPTION	ITENANI-

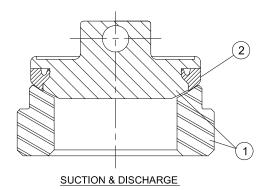
1	9707087	SEAL / INSERT	1
1	9707083	WAVE RING	6
1	1792526	SPRING, INNER	5
1	1792525	SPRING, OUTER	4
1	1792524-6W	RETAINER, SPRING	3
1	1792522-25SD	VALVE CPT., DISCHARGE - SEVERE DUTY	2
1	1792520-25SD	VALVE CPT., SUCTION - SEVERE DUTY	1
Y REQ'D	PART No.	DESCRIPTION	ITEM No.



1	9707090	SEAL / INSERT	2
1	1711450-25SD	VALVE CPT., SUCTION & DISCHARGE - SEVERE DUTY	1
QTY REQ'D	PART No.	DESCRIPTION	ITEM No.


80T-3M CAGE TYPE SPHERICAL SD TYPE

80T-3L TAPERED SEAT SPHERICAL SD TYPE



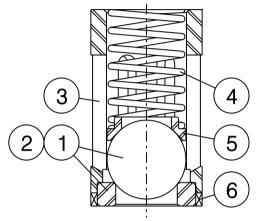
1	9707092	SEAL / INSERT	2
1	1710510-25SD	VALVE CPT., SUCTION & DISCHARGE - SEVERE DUTY	1
QTY REQ'D	PART No.	DESCRIPTION	ITEM No.

80T-3H CAGE TYPE SPHERICAL SD TYPE



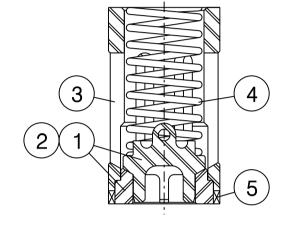
1	1711112	1710112	SEAL	6	
1	1709025	1710105	RETAINER, SPRING	5	
1	1709010	1710103	SPRING	4	
1	1709007-6	1710101-6	CAGE	3	
1	1711106	1710106	VALVE & SEAT (DISCHARGE)	2	
1	1711106	1710106	VALVE & SEAT (SUCTION)	1	
QTY REQ'D	PART NO. 80T-3M	PART NO. 80T-3H	DESCRIPTION	ITEM NO.	
	LIST OF MATERIAL				
		1			

1	1711112	1710112	SEAL	5
1	1709033	1710326	SPRING	4
1	1709427-6	1710335-6	CAGE	3
1	1711500-25	1710500-25	VALVE & SEAT (DISCHARGE)	2
1	1711500-25	1710500-25	VALVE & SEAT (SUCTION)	1
QTY REQ'D	PART NO. 80T-3M	PART NO. 80T-3H	DESCRIPTION	ITEM NO.
		LIST OF	MATERIAL	



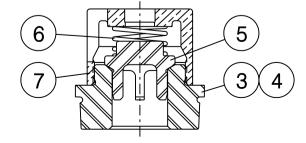
80T - 3M & 80T - 3H & 3PO CAGE TYPE BALL VALVE

1	1792504-26	1792004-26	RETAINER, SPRING	7
1	1792505P	1792005P	SPRING	6
1	1790066	1711502	VALVE	5
1		1792003-4	SEAT, VALVE - DISCHARGE	4
1		1792001-4	SEAT, VALVE - SUCTION	4
1	1792503-4		SEAT, VALVE - DISCHARGE	7
1	1792501-4		SEAT, VALVE - SUCTION	3
1	1792502-4	1792002-4	VALVE CPT DISCHARGE	2
1	1792500-4	1792000-4	VALVE CPT SUCTION	1
QTY REQ'D	PART NO. 80T-3L	PART NO. 80T-3M	DESCRIPTION	ITEM NO.
		LIST OF	MATERIAL	

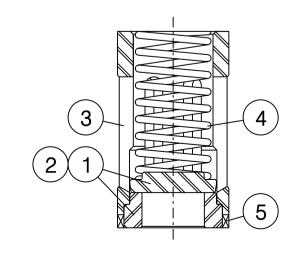


80T – 3MCA & 3HCA BOTTOM GUIDED CAGE TYPE VALVE

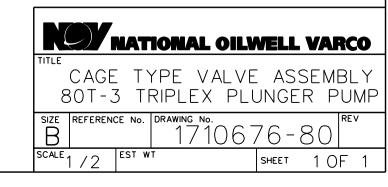
1	1711112	1710112	SEAL	5	
1	1709033	1710326	SPRING	4	
1	1709027-6	1710335-6	CAGE	3	
1	1711332	1710332	VALVE & SEAT (DISCHARGE)	2	
1	1711330	1710330	VALVE & SEAT (SUCTION)	1	
QTY REQ'D	PART NO. 80T-3M	PART NO. 80T-3H	DESCRIPTION	ITEM NO.	
LIST OF MATERIAL					



80T - 3L & 3M BOTTOM GUIDED TAPERED SEAT VALVE

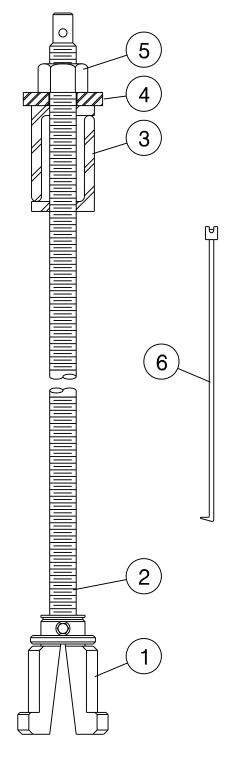


80T - 3MCA & 3HCA CAGE TYPE DISC VALVE




1 2

LTR	DESCRIPTION OF CHANGE	MADE CHKO	DATE	APPROVEC	М	NO
Α	REMOVED DURABLA VALVES	MTH RPO	8.21.07			



SPHERICAL TAPERED SEAT VALVE KIT

	80T – 3L				
ITEM NO.	PART NO.	DESCRIPTION	QTY. REQD.		
	180104119	VALVE KIT COMPLETE	1		
1	18259250	HEAD	1		
2	20220159	STEM	1		
3	181205709	SPACER	1		
4	75518308	NUT, 1''-8	1		
5	20220194	WASHER	1		
6	1790034	RETRIEVER	1		

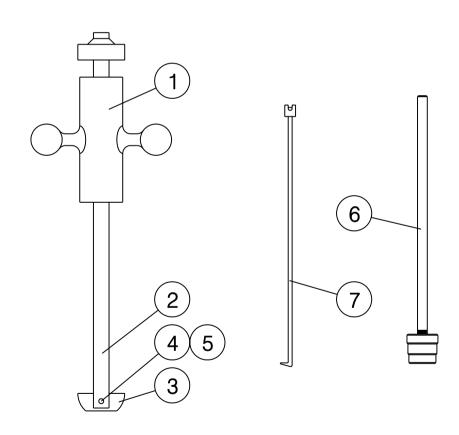


	80	T - 3MCA	
ITEM NO.	PART NO.	DESCRIPTION	QTY. REQD.
	1711251	VALVE KIT COMPLETE	1
	1711249	BAR CPT. (INCL. 1-5)	1
1	1790080	BUMPER	1
2	1710250	BAR	1
3	1711252	PLATE	1
4	6572016	PIN	1
5	6571216	PIN	1
6	1790041	DRIVER	1
7	1790034	RETRIEVER	1

	80T –	3HCA / 3PO	
ITEM NO.	PART NO.	DESCRIPTION	QTY. REQD.
	1710292	VALVE KIT COMPLETE	1
	1710249	BAR CPT. (INCL. 1-5)	1
1	1790080	BUMPER	1
2	1710250	BAR	1
3	1710252	PLATE	1
4	6572016	PIN	1
5	6571216	PIN	1
6	1790040	DRIVER	1
7	1790034	RETRIEVER	1

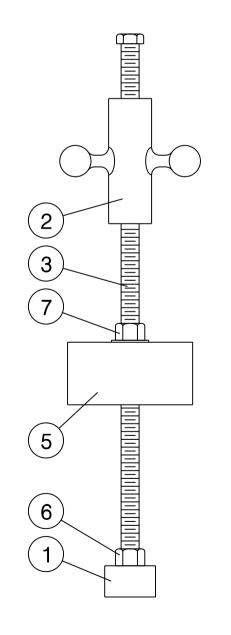
	8	30T – 3L	
ITEM NO.	PART NO.	DESCRIPTION	QTY. REQD.
	1792507	VALVE KIT COMPLETE	1
1	1792506	HE AD	1
2	1790080	BUMPER	1
3	1790081	BAR	1
4	1790082	WRENCH	1
5	1713109	SUPPORT	1
6	6300160	NUT	1
7	6314002	NUT	1
8	1790034	RETRIEVER	1

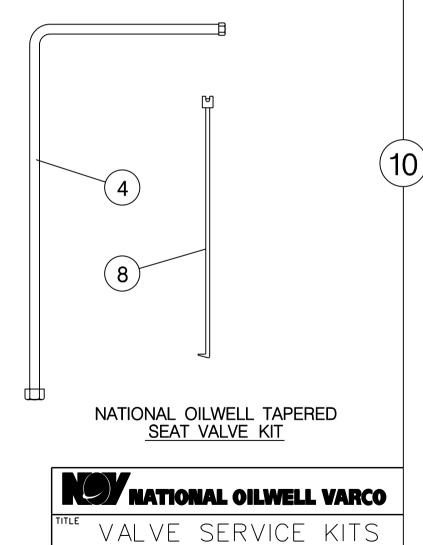
	80T – 3M						
ITEM NO.	PART NO.	DESCRIPTION	QTY. REQD.				
	1792007 VALVE KIT COMPLET		1				
1	1792006	HE AD	1				
2	1790080	BUMPER	1				
3	1790081	BAR	1				
4	1790082	WRENCH	1				
5	1713109	SUPPORT	1				
6	6300160	NUT	1				
7	6314002	NUT	1				
8	1790034	RETRIEVER	1				





(SPHERICAL, BOTTOM GUIDED, DISC, OR BALL)





SIZE REFERENCE No. DRAWING No. 1710678-80

SHEET 1 OF

	80	T - 3MCA	
ITEM NO.	PART NO.	DESCRIPTION	QTY. REQD.
	1711251	VALVE KIT COMPLETE	1
	1711249	BAR CPT. (INCL. 1-5)	1
1	1790080	BUMPER	1
2	1710250	BAR	1
3	1711252	PLATE	1
4	6572016	PIN	1
5	6571216	PIN	1
6	1790041	DRIVER	1
7	1790034	RETRIEVER	1

	80T –	3HCA / 3PO	
ITEM NO.	PART NO.	DESCRIPTION	QTY. REQD.
	1710292	VALVE KIT COMPLETE	1
	1710249	BAR CPT. (INCL. 1-5)	1
1	1790080	BUMPER	1
2	1710250	BAR	1
3	1710252	PLATE	1
4	6572016	PIN	1
5	6571216	PIN	1
6	1790040	DRIVER	1
7	1790034	RETRIEVER	1

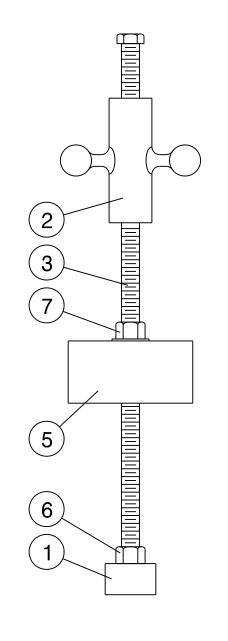
	B
	6
2 4 5	7

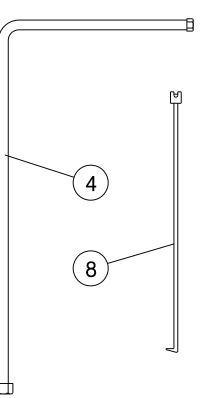
CAGE TYPE VALVE KIT

(SPHERICAL, BOTTOM GUIDED, DISC, OR BALL)

	80T – 3L					
ITEM NO.	PART NO.	DESCRIPTION	QTY. REQD.			
	1792507	VALVE KIT COMPLETE	1			
1	1792506	HEAD	1			
2	1790080	BUMPER	1			
3	1790081	BAR	1			
4	1790082 WRENCH		1			
5	1713109	SUPPORT	1			
6	6300160	NUT	1			
7	6314002	NUT	1			
8	1790034	RETRIEVER	1			

	80T – 3M					
ITEM NO.	PART NO.	DESCRIPTION	QTY. REQD.			
	1792007	VALVE KIT COMPLETE	1			
1	1792006	HE AD	1			
2	1790080	BUMPER	1			
3	1790081	BAR	1			
4	1790082	WRENCH	1			
5	1713109	SUPPORT	1			
6	6300160	NUT	1			
7	6314002	NUT	1			
8	1790034	RETRIEVER	1			





NATIONAL OILWELL VARCO TAPERED SEAT VALVE KIT



VALVE SERVICE KITS 80T-3 PLUNGER PUMP

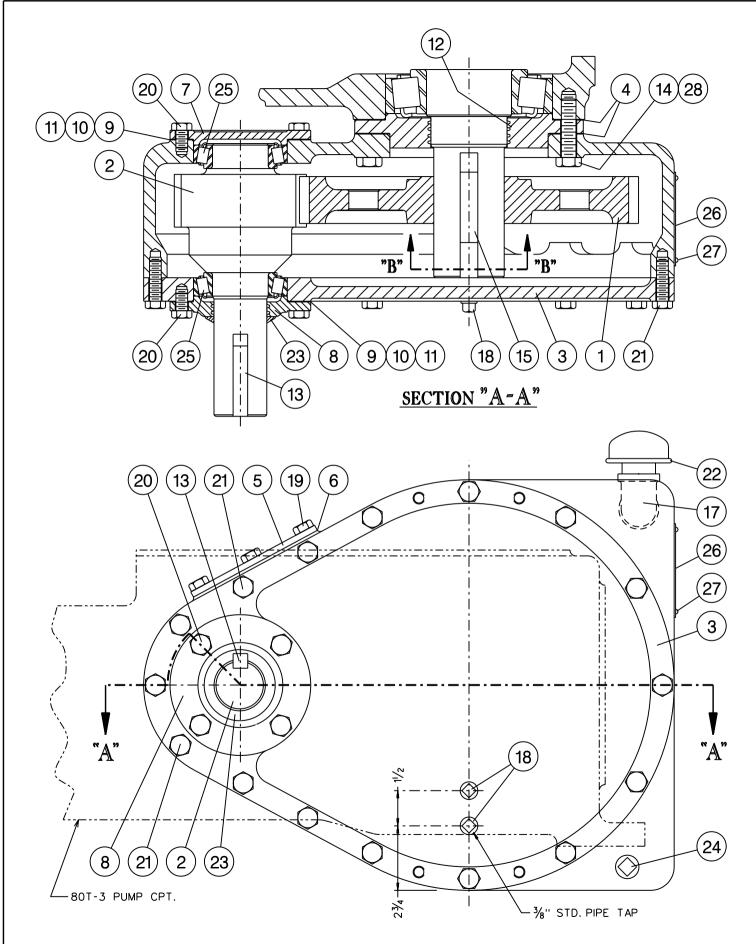
SIZE REFERENCE No. DRAWING No.

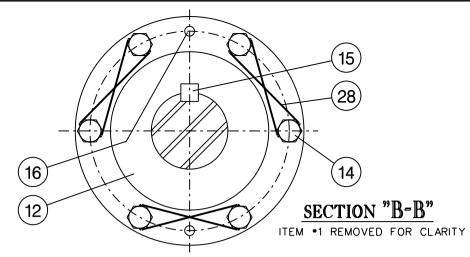
1710678-80

SCALE 1/6 EST WT SHEET 1 01

SHEET 10F







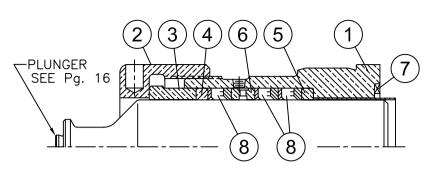
3 FT			5980	0016			LOCKWIRE, *16 GA. ANNEALED	28
1			7178	3025			SCREW, RD HD DRIVE #2 x 1/4"	27
1			1711	606			PLATE, NAME & INSTRUCTION	26
2			ZT-2	2370			BEARING, PINION SHAFT	25
1			7815	5056			PLUG, MAGNETIC DRAIN 1"	24
1			780	804041			EXCLUDER, BRG	23
1			780:	302020			CAP, BREATHER *S-183	22
16			7000	0306-11			SCREW, HEX HD CAP 1/2" x 13/4"	21
8			7000	301-11			SCREW, HEX HD CAP 1/2" x 3/4"	20
4			7000	303-11			SCREW, HEX HD CAP 1/2" x 1"	19
2	687		4003			PLUG, STD PIPE 3/8"	18	
1			6829	8009			ELBOW, STD 1" x 90° STREET	17
2			6580	0844			PIN, TAPER *8 x 2¾"	16
1			240:	2640			KEY, GEAR $\frac{3}{4}$ " x $\frac{3}{4}$ " x 3"	15
8			240:	2850			SCREW, HEX HD DRLD 5/8" x 21/2"	14
1			240	4050			KEY, PINION $\frac{5}{8}$ " x $\frac{5}{8}$ " x 3"	13
1			1710	0618			RETAINER, CRANKSHAFT BRG	12
6				710627			SHIM, BEARING RETAINER .007	11
6			1710	710625			SHIM, BEARING RETAINER .005	10
2				0620			SHIM, BEARING RETAINER .020	9
1			1710	1710605			CAP, H.S. PINION BRG OPEN	8
1			1710	10604			CAP, H.S. PINION BRG BLIND	7
1				1710619			GASKET, INSPECTION COVER	6
1				6529			COVER, INSPECTION	5
1			78172	00-68			GASKET, LOCTITE PLASTIC	4
1	1710602		0602		602	1710602	HOUSING CPT, GEAR REDUCER	3
1	1710615)614	1710		1710612	PINION	2
1	1710608		0609	1710		1710611	GEAR	1
QTY REQ'D			T NO.		Γ NO.	PART NO.	DESCRIPTION	ITEM NO.
	1710633 3.03 RATIO	3.50	0632 RATIO	2.77		1710630 2.34 RATIO		
	GEAR REDUCER ASSY. COMPLETE B/M No.'s							

NOY NATIONAL OILWELL VARCO

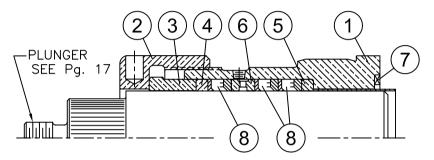
TITLE

GEAR REDUCER ASSEMBLY 80T-3 TRIPLEX PLUNGER PUMP

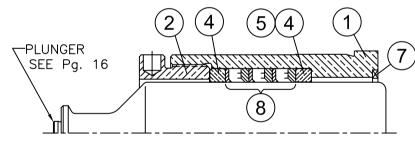
SIZE	REFEREN	CE No.	DRAWING No. 17106	79-	2	REV	,
SCALE	 1 / 4	EST W	T 17 10 0	SHEET	1.0	F	1



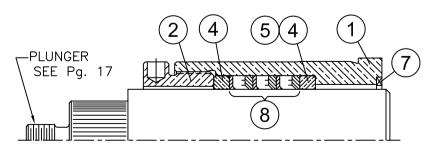
80T - 3L & 3M PLUNGER KIT WITH CLAMPED PLUNGER



80T - 3L & 3M PLUNGER KIT WITH THREADED PLUNGER



80T - 3L PLUNGER KIT WITH CLAMPED PLUNGER (3¹/₄" & 3³/₈" SIZE ONLY)



80T - 3L PLUNGER KIT WITH THREADED PLUNGER

 $(3\frac{1}{4}^{11} & 3\frac{3}{8}^{11} \text{ SIZE ONLY})$

1	1710098 1710095 1710094	2 WASHER 13/4" WASHER 3" GLAND	
1	1710097 1710096	21/4" WASHER 2" WASHER	
1	1710098	2 ¹ / ₂ '' WASHER	4
1	1710100	2 ³ / ₄ " WASHER	
1	1711072 1710100	31/4" WASHER 3" WASHER	
		J/8 WASHER	
1	1711100	1¾4" SLEEVE WASHER 3¾8" WASHER	
1	1710113	13/4" SLEEVE WASHER	
1	1710114	12" SLEEVE WASHER	
1	1710115	21/4" SLEEVE WASHER	
		2/2 SLEEVE WASHER	
1	1710116	21/2" SLEEVE WASHER	<u> </u>
1	1710117	2¾" SLEEVE WASHER	/5\
		23/4" SLEEVE WASHER	\wedge
1	1710118	3" SLEEVE WASHER	
1	1710939-80	31/4" SLEEVE WASHER	
1	1710938-80		
		174 LUDE KING	
1	1710132	13/4" LUBE RING	
1	1710132	2" LUBE RING	
1	1710133	21/4" LUBE RING	O
1	1710134	2½" LUBE RING	6
1	1712131	2¾" LUBE RING	
1	1712132	3" LUBE RING	
1		SEAL, STUFFING BOX	7
1	6422319		
1	6422322		
		2" - 850-N UNIVERSAL PACKING	
1	6422330	$2^{1}/4$ " - 850-N UNIVERSAL PACKING	
1	6422333	21/2" - 850-N UNIVERSAL PACKING	8
1	6422338	2¾" - 850-N UNIVERSAL PACKING	0
1	6422340	3" - 850-N UNIVERSAL PACKING	
<u> </u>	1710937	31/4" - 850-N UNIVERSAL PACKING	
1 1	6422344	33/8" - 850-N UNIVERSAL PACKING	

LTR	DESCRIPTION OF CHANGE	MADE CHKD	DATE	APPROVED
Α	REMOVED ITEM #9	DCP RPQ	5.17.05	JCA

1	6422322	2" - 850-N UNIVERSAL PACKING	
1	6422319	$1\frac{3}{4}$ " - 850-N UNIVERSAL PACKING	8
1	6422316	$1\frac{5}{8}$ " - 850-N UNIVERSAL PACKING	0
1	6422312	$1\frac{1}{2}$ " - 850-N UNIVERSAL PACKING	
1	2410031-342	13/4" & 2" SEAL, STUFFING BOX	7
1	2410031-334	$1\frac{1}{2}$ " & $1\frac{5}{8}$ " SEAL, STUFFING BOX	/
1	1710132	2" LUBE RING	
1	1710131	1¾" LUBE RING	_
1	1710142	15/8" LUBE RING	6
1	1710141	1/2" LUBE RING	
1	1710114	2" SLEEVE WASHER	
1	1710113	1¾'' SLEEVE WASHER	\triangle
1	1710161	15/8" SLEEVE WASHER	<u> </u>
1	1710162	1/2" SLEEVE WASHER	
1	1710096	2" WASHER	
1	1710095	1¾'' WASHER	
2	1710060	15/8" WASHER	4
2	1710059	1/2" WASHER	
1	1710090	2" GLAND	
1	1710089	1 ³ / ₄ " GLAND	-
1	1710054	15/8" GLAND	3
1	1710053	11/2" GLAND	
1	1710065	13/4" & 2" ADJUSTING NUT	
1	1710025	$1\frac{1}{2}$ " & $1\frac{5}{8}$ " ADJUSTING NUT	2
1	1710074	2" PLG'R x 23/4" BORE STUFFING BOX	
1	1710074	13/4" PLG'R x 23/4" BORE STUFFING BOX	4
1	1710036	15/8" PLG'R x 23/8" BORE STUFFING BOX	1
1	1710036	1/2" PLG'R x 23/8" BORE STUFFING BOX	
QTY REQ'D	PART NO.	DESCRIPTION	ITEM NO.
, ,		LIST OF MATERIAL	

80T - 3M PLUNGER KIT

SCALE

SCALE

USE ONLY WITH CERAMIC PLUNGER.
REPLACE ONE OF ITEM #4 WITH ITEM #5

NATIONAL OILWELL VARCO



LTR		DESCRIPTION OF CHANGE	MADE CHKD	DATE	APPROVED	M N	10
Α	REMOVI	ED STUFFING BOX BUSHING	DCP RPQ	3.23.07	JCA		

Α

1	6420402	$1\frac{3}{8}$ " - 1045 UNIVERSAL PACKING	_
1	6420420	11/4" - 1045 UNIVERSAL PACKING	5
1	2410031-334	SEAL, STUFFING BOX	4
1	1710052	$1\frac{3}{8}$ " GLAND	- 3
1	1710051	$1\frac{1}{4}$ " GLAND	
1	1710025	NUT, ADJUSTING	2
1	1710036-80	$1\frac{3}{8}$ " PLG'R x $2\frac{3}{8}$ " BORE STUFFING BOX	1
1	1710035-80	$1\frac{1}{4}$ " PLG'R x 2" BORE STUFFING BOX	'
QTY REQ'D	PART No.	DESCRIPTION	ITEM No.
LIST OF MATERIAL			

80T - 3M PLUNGER KIT

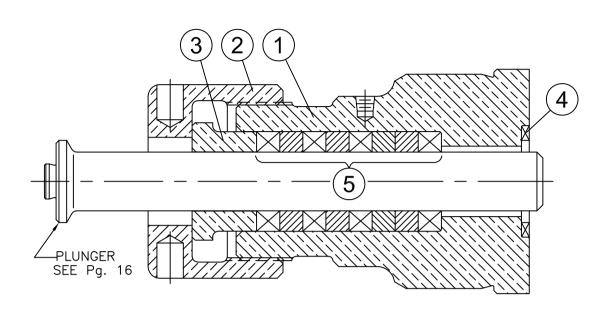
Α

LICT OF MATERIAL				
QTY REQ'D	PART No.	DESCRIPTION	ITEM No.	
1	1710294-80	1" PLG'R x 17/8" BORE STUFFING BOX	9 7 9	
1	1710294-80	$1\frac{1}{8}$ " PLG'R x $1\frac{7}{8}$ " BORE STUFFING BOX	ı	
1	1710295-80	$1\frac{1}{4}$ " PLG'R x $2\frac{1}{8}$ " BORE STUFFING BOX	1	
1	1710295-80	$1\frac{3}{8}$ " PLG'R x $2\frac{1}{8}$ " BORE STUFFING BOX		
1	1710025	NUT, ADJUSTING	2	
1	1710301	' GLAND		
1	1710302	/8" GLAND		
1	1710303	1 ¹ / ₄ " GLAND	3	
1	1710304	13/8" GLAND		
1	2410031-329	,	4	
1	6420419	1" - 1045 UNIVERSAL PACKING		
1	6420415	8" - 1045 UNIVERSAL PACKING		
1	6420401	$1^{1}/_{4}$ " - 1045 UNIVERSAL PACKING	5	
1	6420421	13/8" - 1045 UNIVERSAL PACKING		

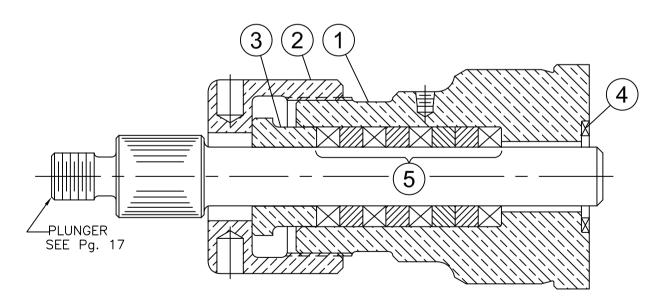
LIST OF MATERIAL

80T - 3H PLUNGER KIT

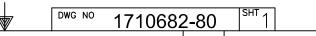
NATIONAL OILWELL VARCO				
HOUSTON, TEXAS U.S.A.	. Et	GINEERING, McALESTER, O	KLAHOMA	
TITLE ASS	SEMBLY, PLUN	GER KIT		
T08	80T-3M/3H TRIPLEX PUMP			
SIZE REFERENC	E No. DRAWING No.		REV	
B	17106	81-80	Α	
SCALE N.T.S.	EST WT	SHEET 1 ()	F 1	

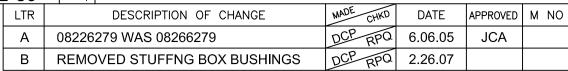


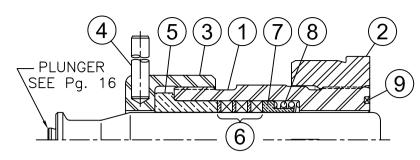
80T-3M / 3H PLUNGER KIT WITH CLAMPED PLUNGER



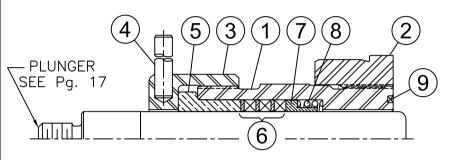
80T-3M / 3H PLUNGER KIT WITH THREADED PLUNGER



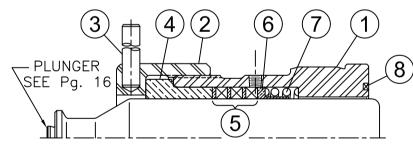




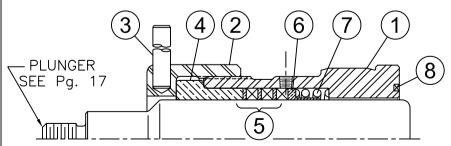
80T-3M (1 3/8" THRU 1 3/4" PLG'R) PLUNGER KIT WITH CLAMPED PLUNGER



80T-3M (1 3/8" THRU 1 3/4" PLG'R) PLUNGER KIT WITH THREADED PLUNGER



80T-3L & (80T-3M 1 7/8" & 2" PLG'R)
PLUNGER KIT WITH CLAMPED PLUNGER



80T-3L & (80T-3M 1 7/8" & 2" PLG'R) PLUNGER KIT WITH THREADED PLUNGER

	В		
1	2410031-342	SEAL, STUFFING BOX	8
1	342-268	$3\frac{1}{4}$ " & $3\frac{3}{8}$ " SPRING	
1	342-008	23/4" & 3" SPRING	7 ,
1	342-000	2 ¹ / ₄ " & 2 ¹ / ₂ " SPRING	7
1	L342-260	2" SPRING	
1	342-358	33/8" FOLLOWER	
1	342-404	31/4" FOLLOWER	
1	342-015	3" FOLLOWER	
1	342-014	2¾" FOLLOWER	一 6
1	342-002	2½" FOLLOWER	
1	342-001	2 ¹ / ₄ " FOLLOWER	
1	L342-368	2" FOLLOWER	
1	342-756	33/8" KEVLAR PACKING	
1	342-843	31/4" KEVLAR PACKING	1
1	342-019	3" KEVLAR PACKING	
1	342-018	2¾" KEVLAR PACKING	7 5
1	342-004	21/2" KEVLAR PACKING	
1	342-003	21/4" KEVLAR PACKING	
1	342-768	2" KEVLAR PACKING	
1	08-800-228	33/8" GLAND	
1	08-226-279	31/4" GLAND	
1	342-022	2¾" & 3" GLAND	٦ ,
1	342-006	21/2" GLAND	4
1	342-005	2 ¹ / ₄ " GLAND	
1	L342-168	2" GLAND	
1	342-914	PIN, LOCKING	3
1	342-986	$3\frac{1}{4}$ " & $3\frac{3}{8}$ " ADJUSTING NUT	
1	342-961	23/4" & 3" ADJUSTING NUT	٦ ,
1	342-922	$2\frac{1}{4}$ " & $2\frac{1}{2}$ " ADJUSTING NUT	2
1	L342-913	2" ADJUSTING NUT	
1	342-980	33/8" PLG'R x 41/8" BORE STUFFING BOX	
1	342-980	31/4" PLG'R x 41/8" BORE STUFFING BOX	1
1	343-096	3" PLG'R x 33/4" BORE STUFFING BOX	
1	343-096	2¾" PLG'R x 3¾" BORE STUFFING BOX	1
1	343-095	21/2" PLG'R x 31/4" BORE STUFFING BOX	
1	343-095	21/4" PLG'R x 31/4" BORE STUFFING BOX	
1	343-094	2" PLG'R x 23/4" BORE STUFFING BOX	
	PART No.	DESCRIPTION	ITEM N

	В		
1	2410031-342	17/8" & 2" SEAL, STUFFING BOX	9
1	2410031-332	$1\frac{3}{8}$ ", $1\frac{1}{2}$ ", $1\frac{5}{8}$ " & $1\frac{3}{4}$ " SEAL, STUFFING BOX	
1	L342-260	17/8" & 2" SPRING	
1	L342-240	$1\frac{1}{2}$ ", $1\frac{5}{8}$ " & $1\frac{3}{4}$ " SPRING	8
1	L342-210	13/8" SPRING	<u></u>
1	L342-368	2" FOLLOWER	
1	L342-367	1½" FOLLOWER]
1	L342-346	1¾" FOLLOWER	7
1	L342-345	15/8" FOLLOWER] ′
1	L342-344	1½" FOLLOWER]
1	L342-313	13/8" FOLLOWER	<u></u>
1	L342-768	2" KEVLAR PACKING	
1	L342-767	17/8" KEVLAR PACKING]
1	L342-746	1¾4" KEVLAR PACKING] _
1	L342-745	15/8" KEVLAR PACKING	6
1	L342-744	1/2" KEVLAR PACKING	1
1	L342-713	13/8" KEVLAR PACKING	1
1	L342-168	2" GLAND	
1	L342-167	17/8" GLAND	1
1	L342-146	13/4" GLAND	5
1	L342-145	15/8" GLAND]]
1	L342-144	11/2" GLAND	1
1	L342-113	13/8" GLAND	1
1	342-914	PIN, LOCKING	4
1	L342-913	17/8" & 2" ADJUSTING NUT	- 3
1	L342-912	$1\frac{3}{8}$ ", $1\frac{1}{2}$ ", $1\frac{5}{8}$ " & $1\frac{3}{4}$ " ADJUSTING NUT	
1	343-093	13/8" - 11/8" RETAINER	2
1	343-094	2" PLG'R x 2¾" BORE STUFFING BOX	
1	343-094	1%" PLG'R x 2¾" BORE STUFFING BOX	1
1	L342-902	13/4" PLG'R x 21/2" BORE STUFFING BOX	1
1	L342-902	15/8" PLG'R x 21/2" BORE STUFFING BOX] '
1	L342-902	11/2" PLG'R x 21/2" BORE STUFFING BOX	1
1	342-969	13/8" PLG'R x 21/8" BORE STUFFING BOX	1
QTY REQ'D	PART No.	DESCRIPTION	ITEM No
		LIST OF MATERIAL	-



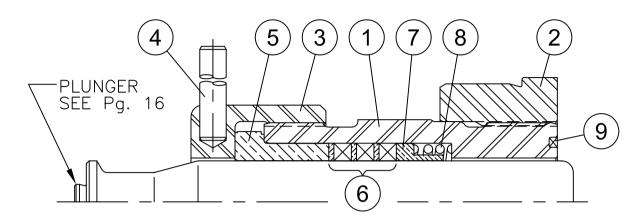
TITLE ASSEMBLY, SS PLUNGER KITS
WITH KEVLAR PACKING
80T-3L/3M TRIPLEX PUMP

SIZE REFERENCE No. DRAWING No.
B 1710682-80

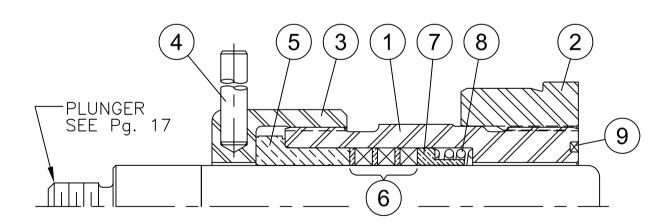
SCALE N.T.S. EST WT SHEET 1 OF 1



DESCRIPTION OF CHANGE	MADE CHKD	DATE	APPROVED	M NO
ADDED PART NUMBER 343-093 REMOVED STUFFING BOX BUSHING	DCP RPQ	2.23.07		



80T-3H PLUNGER KIT WITH CLAMPED PLUNGER



80T-3H PLUNGER KIT WITH THREADED PLUNGER

Α

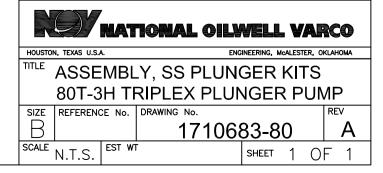
LTR

Α

	1	2410031-329	SEAL, STUFFING BOX	9
	1	L342-210	SPRING	8
	1	L342-313	1 3/8" FOLLOWER	7
	1	L342-312	1 1/4" FOLLOWER	/
	1	L342-713	1 3/8" KEVLAR PACKING	C
	1	L342-712	1 1/4" KEVLAR PACKING	6
	1	L342-113	1 3/8" GLAND	5
	1	L342-112	1 1/4" GLAND	5
	1	342-914	PIN, LOCKING	4
	1	L342-912	NUT, ADJUSTING	3
A	1	343-093	RETAINER, STUFFING BOX	2
	1	L342-901	1 3/8" PLG'R x 2 1/8" BORE STUFFING BOX	
	1	L342-901	1 1/4" PLG'R x 2 1/8" BORE STUFFING BOX	1
	QTY REQ'D	PART NUMBERS	MATERIAL/SPECIFICATION	ITEM No.
			LICT OF MATERIAL	

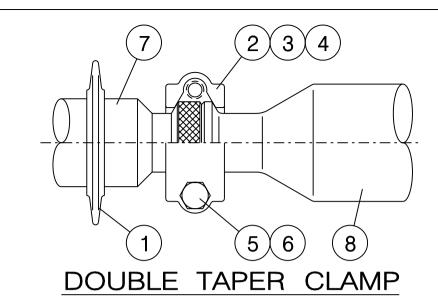
LIST OF MATERIAL

80T - 3H PLUNGER KIT



(15)

	BILL OF MATERIAL				
ITEM	PART NO.	DESCRIPTION			
1	L340-003	INTERMEDIATE ROD, S.S.			
2	L340-001	CLAMP COMPLETE			
3	L340-001-1	CLAMP, BOLT HALF			
4	L340-001-2	CLAMP, THREAD HALF			
5	L195-063	CAPSCREW, HEX HEAD			
6	L195-064	WASHER, SPRING LOCK			
7	1710018	BAFFLE, INTERMEDIATE ROD			



	PLUNGERS FOR DOUBLE TAPER CLAMPS				
	80T - 3L				
ITEM	* PART NO.*	PART NO.	DESCRIPTION		
8		340-275	33/8" CARBIDE PLUNGER		
		340-276	3 ¹ / ₄ " Carbide Plunger		
	1710428	340-130	3" CARBIDE PLUNGER		
	1710427	340-129	2¾" CARBIDE PLUNGER		
	1710426	340-006	21/2" CARBIDE PLUNGER		
	1710425	340-005	2 ¹ / ₄ " Carbide Plunger		
	1710424	340-128	2" CARBIDE PLUNGER		
	1710423	340-126	1¾" CARBIDE PLUNGER		
		80T	- 3M		
	1710424	340-128	2" CARBIDE PLUNGER		
		340-127	1½" CARBIDE PLUNGER		
	1710423	340-126	1¾'' CARBIDE PLUNGER		
	1710422	340-125	15/8" CARBIDE PLUNGER		
	1710421	340-124	11/2" CARBIDE PLUNGER		
		80T	- 3H		
	1710420	L340-123	13/8" CARBIDE PLUNGER		
	1710419	L340-122	11/4" CARBIDE PLUNGER		
	1710418	340-121	11/8" CARBIDE PLUNGER		
	1710417	340-120	1" CARBIDE PLUNGER		

	PLUNGERS F	OR DOUBLE TAPER CLAMPS		
		80T – 3L		
ITEM	PART NO.	DESCRIPTION		
8		33/8" CERAMIC PLUNGER		
		31/4" CERAMIC PLUNGER		
	1710468	3" CERAMIC PLUNGER		
	1710467	2¾" CERAMIC PLUNGER		
	1710466	21/2" CERAMIC PLUNGER		
	1710465	21/4" CERAMIC PLUNGER		
	1710464	2" CERAMIC PLUNGER		
	1710463	1¾'' CERAMIC PLUNGER		
		80T - 3M		
	1710464	2" CERAMIC PLUNGER		
		1½" CERAMIC PLUNGER		
	1710463	1¾'' CERAMIC PLUNGER		
	1710462	15/8" CERAMIC PLUNGER] * [
	1710461	11/2" CERAMIC PLUNGER		
		80T – 3H		
		13/8" CERAMIC PLUNGER	TITLE P	
		1 ¹ / ₄ " CERAMIC PLUNGER		
		11/8" CERAMIC PLUNGER	SIZE R	
		1" CERAMIC PLUNGER	SCALE .	

* LISTED PART NO.'S WERE PREVIOUSLY HARD COAT PLUNGERS

NOT NATIONAL OILWELL VARCO

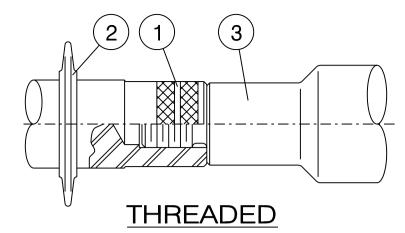
DOUBLE TAPER CLAMP
80T-3 PLUNGER PUMP

SIZE REFERENCE No. DRAWING No. 1710684-80

E 1/2 EST WT SHEET 1 OF

16

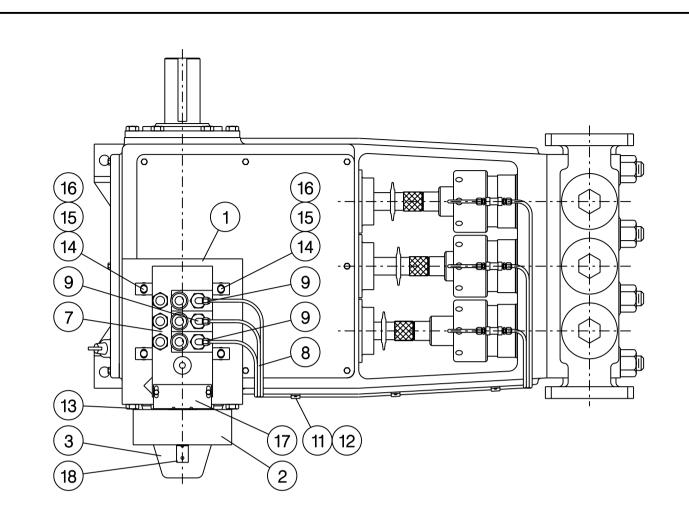
BILL OF MATERIAL				
ITEM	PART NO.	DESCRIPTION		
1	340-021	INTERMEDIATE ROD, S.S.		
2	1710018	BAFFLE, INTERMEDIATE ROD		

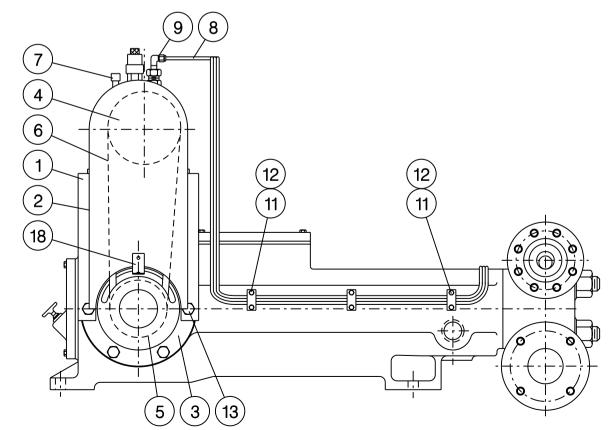


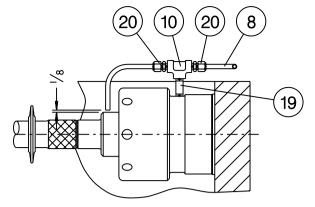
	THREADED PLUNGERS					
	80T – 3L					
ITEM	* PART NO.*	PART NO.	DESCRIPTION			
3		1710932-80	3¾" CARBIDE PLUNGER			
		1710934-80	31/4" CARBIDE PLUNGER			
	1710048	340-300	3" CARBIDE PLUNGER			
	1710047	340-171	2¾" CARBIDE PLUNGER			
	1710046	340-170	21/2" CARBIDE PLUNGER			
	1710045	340-169	21/4" CARBIDE PLUNGER			
	1710044	340-168	2" CARBIDE PLUNGER			
	1710043	340-166	13/4" CARBIDE PLUNGER			
	80T – 3M					
	1710044	340-168	2" CARBIDE PLUNGER			
		340-167	1½" CARBIDE PLUNGER			
	1710043	340-166	1¾'' CARBIDE PLUNGER			
	1710042	L340-165	15/8" CARBIDE PLUNGER			
	1710041	340-164	11/2" CARBIDE PLUNGER			
	80T – 3H					
	1710040	340-163	13/8" CARBIDE PLUNGER			
	1710039	340-162	11/4" CARBIDE PLUNGER			
	1710297	L340-161	11/8" CARBIDE PLUNGER			
	1710296	340-160	1" CARBIDE PLUNGER			

			-
	THRE	TADED PLUNGERS	
	8	30T – 3L	
ITEM	PART NO.	DESCRIPTION	
3	1710933-80	33/8" CERAMIC PLUNGER	
	1710935-80	31/4" CERAMIC PLUNGER	
	1710082	3" CERAMIC PLUNGER	
	1710081	2¾" CERAMIC PLUNGER	<u> </u>
	1710080	21/2" CERAMIC PLUNGER	
	1710079	21/4" CERAMIC PLUNGER	
	1710078	2" CERAMIC PLUNGER	
	1710072	1¾" CERAMIC PLUNGER	
		80T – 3M	
	1710078	2" CERAMIC PLUNGER	
		1½" CERAMIC PLUNGER	
	1710072	1¾" CERAMIC PLUNGER	
	1710299	15/8" CERAMIC PLUNGER	* LISTED PART NO.'s WERE PREVIOUSLY
	1710137	11/2" CERAMIC PLUNGER	HARD COAT PLUNGERS
		80T – 3H	NOY NATIONAL OILWELL VARCO
		13/8" CERAMIC PLUNGER	PLUNGER/INTERMEDIATE ROD ASSY.
	07970742	11/4" CERAMIC PLUNGER	THREADED PLUNGER 80T-3 PLUNGER PUMP
		11/8" CERAMIC PLUNGER	SIZE REFERENCE No. DRAWING No. 1710685-80
		1" CERAMIC PLUNGER	SCALE 1/2 EST WT SHEET 1 OF 1









DRIP LUBE PIPING

DRIP LUBE PIPING ALTERNATE

FOR COPPER LINES USE FITTINGS - 10A, 19 & 20 FOR S.S. LINES USE FITTINGS - 10B & 19

FOR COPPER LINES USE FITTINGS - 9A, 10A, 19 & 20 FOR S.S. LINES USE FITTINGS - 10B & 19

6		7802242	CONNECTOR, MALE 1/4" TUBE x 1/8" NPT	20
3	X172569	X172569	PLUG, ADAPTER S.S.	19
1	1790074	1790074	BRACKET, LUBRICATOR GUARD - BOTTOM	18
1	1790051	1790051	BRACKET, LUBRICATOR GUARD - TOP	17
4	6300070	6300070	NUT, HEX 7/6"	16
20	7600032	7600032	WASHER, 1/2" N TYPE A 1.062 O.D.	15
4	7000258-11	7000258-11	SCREW, HEX HEAD CAP 1/2" LG.	14
4	2405083	2405083	SCREW, DRILLED HEX HEAD CAP 5/8" x 13/4" LG.	13
6	7168073	7168073	SCREW, HEX HEAD *8-32 x 1/4" TYPE F SELF TAPPING	12
3	7802200	7802200	CLIP, MULTI-LINE TUBING	11
3	49011791		TEE, 1/8" (F) NPT BRANCH S.S.	10B
3		6888001	TEE, 1/8" NPT	10 A
3	64226988		ELBOW, 90° x 1/4" TUBE x 1/8" N.P.T S.S.	9B
ا ع		7804080	ELBOW, 90° x $\frac{1}{4}$ " TUBE x $\frac{1}{8}$ " N.P.T.	9A
16 FT	64699402		TUBING, STAINLESS STEEL 1/4" O.D. x .035 WALL	- 8
10 1		7400420	TUBING, COPPER 1/4" O.D. x .032 WALL] °
1	7811072	7811072	LUBRICATOR, 3 FEED (LH)	7
1	7811071	7811071	LUBRICATOR, 3 FEED (RH)] ′ [
1	4712490	4712490	BELT, V - 2490	6
1	1710124	1710124	SHEAVE, DRIVER 5" PD	5
1	7200020	7200020	SHEAVE, LUBRICATOR 6.2" PD	4
1	1710129	1710129	COVER, CRANKSHAFT EXTENSION	3
1	1710125	1710125	GUARD, LUBRICATOR BELT (INCL. ITEMS 17 & 18)	2
1	1710020	1710020	BRACKET, LUBRICATOR	1
QTY REQ'I	PART	No.	DESCRIPTION / MATERIAL / SPECIFICATION	ITEM NO.
	LUBRICATOR ASSY. COMPLETE WITH STAINLESS STEEL LINES P/N 1710122RSS			

LIST OF MATERIAL

NATIONAL OILWELL VARCO

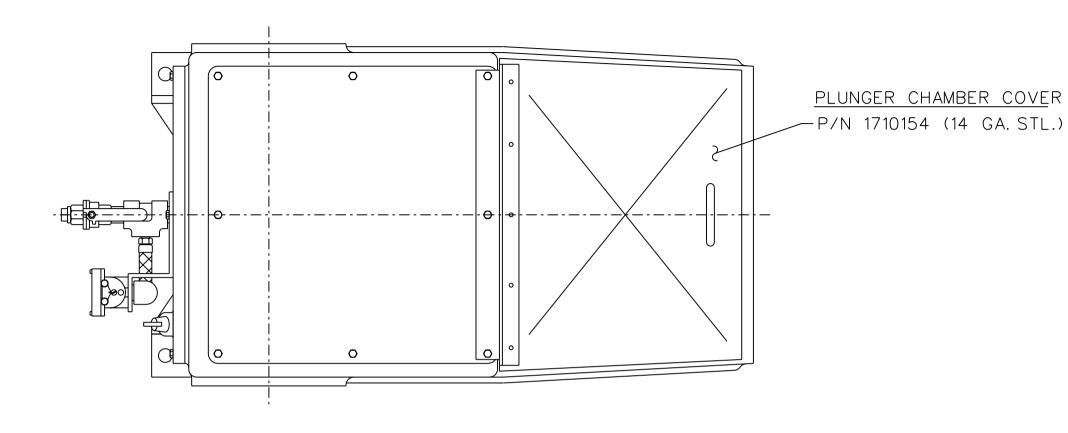
LUBRICATOR ASSEMBLY PIPING 3-FEED LUBRICATOR (R.H. OR L.H.) 80T-3 TRIPLEX PLUNGER PUMP

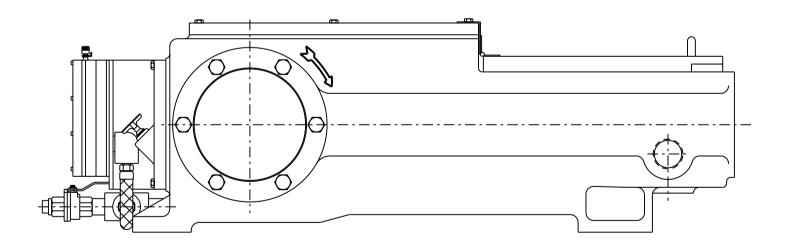
NOTE:

R.H. LUBRICATOR SHOWN SCALE 1/8 EST WT

REFERENCE No. DRAWING No. 1710686-80 SHEET 1 OF



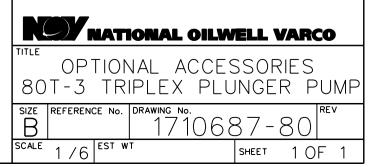




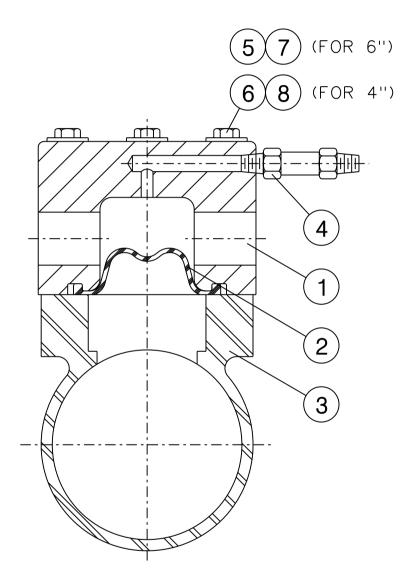
OIL LEVEL SWITCH ASSY.

(TYPICAL ARRANGEMENT)
MURPHY L-129 SHOWN

SWITCH MODEL, LOCATION & PIPING ARRANGEMENT
WILL VARY DEPENDING ON APPLICATION







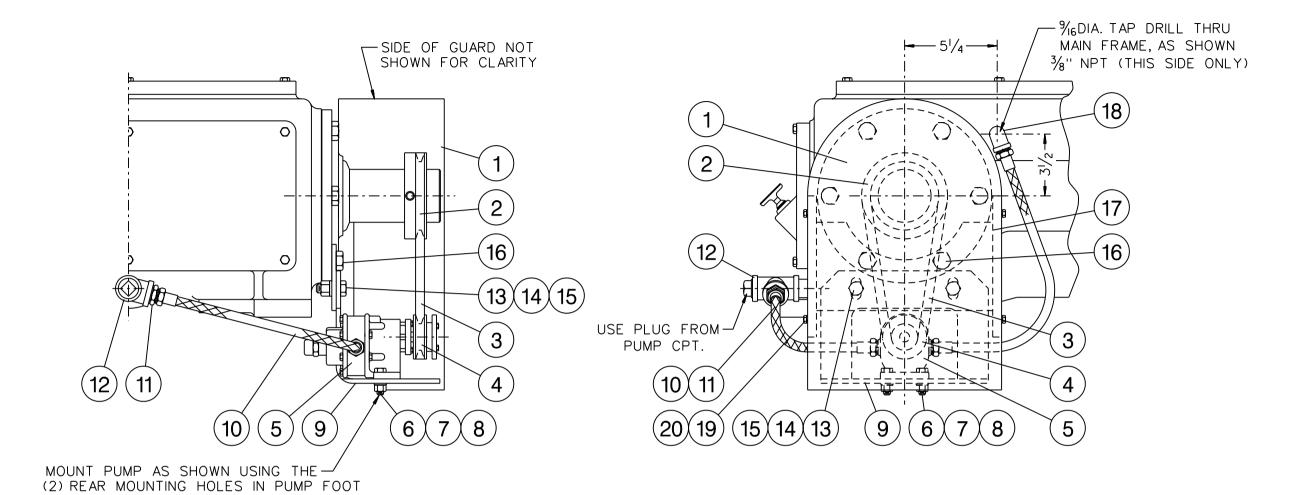
			5.		
	14	7600020	WASHER, $\frac{5}{16}$ " (FOR 4")	14	
	18	7600032	WASHER, $\frac{1}{2}$ " (FOR 6")	13	
	14	7000157-11	CAPSCREW, $\frac{5}{16}$ -18 x 1" LG. (FOR 4")	12	
*	18	7000304-11	CAPSCREW, $\frac{1}{2}$ -13 x 1 $\frac{1}{4}$ " LG. (FOR 6")	11	
^	1	1712218	GASKET, BLANKING PLATE (FOR 6")	10	
	1	6000004	GASKET, BLANKING PLATE (FOR 4")	10	
	1	1712217	PLATE, BLANKING (FOR 6")	0	
	1	X17-1569	PLATE, BLANKING (FOR 4")	9	
	14	7600020	WASHER, 5/6" (FOR 4")	8	
	18	7600032	WASHER, $\frac{1}{2}$ " (FOR 6")	7	
	14	7000168-11	CAPSCREW, $\frac{5}{16}$ -18 x $3\frac{3}{4}$ " LG. (FOR 4")	6	
	18	7000316-11	CAPSCREW, $\frac{1}{2}$ -13 x 4" LG. (FOR 6")	5	
	1	7500021	CHECK VALVE, 1/8" (FOR 4" & 6")	4	
	1	1712251	6" PIPE BODY	7	
	1	1712250	4" PIPE BODY	3	
	1	1712327	6" DIAPHRAGM	0	
	1	1712262	4" DIAPHRAGM	2	
	1	1712328	6" DAMPENER	1	
	1	1712243	4" DAMPENER	1	
		1712253	DAMPENER COMPLETE - 6" (28" LG.)		
		1712252	DAMPENER COMPLETE - 4" (251/2" LG.)		
	QTY REQ'D	PART NO.	DESCRIPTION	ITEM NO.	
	LIST OF MATERIAL				

NATIONAL OILWELL VARCO

TITLE LOW PRESSURE PLASTIC BODY IN-LINE SUCTION DAMPENER (WELD-ON) PLUNGER PUMPS

* L/M FOR BLANKING PLATE ASSEMBLY B 1710688-80 SCALE 1/2 EST WT SHEET 1 OF





4	7602033	WASHER, 1/4" SPRING	20		
4	7000106-11	CAPSCREW, 1/4-20 x 3/4" LG. HEX HEAD	19		
1	6829003	ELBOW, STREET 3/8" x 90° 150*	18		
1	1710385	PLATE, MOUNTING - AUX. LUBE	17		
2	2405083	CAPSCREW, 5/8-11 x 13/4" LG. DRILLED HEX HEAD	16		
2	7602050	WASHER, 1/2" SPRING	15		
2	6300080	NUT, $\frac{1}{2}$ -13 HEX	14		
2	7000304-11	CAPSCREW, $\frac{1}{2}$ -13 x 1 $\frac{1}{4}$ " LG. HEX HEAD	13		
1	6890006	TEE, ¾'' 150# - SERVICE	12	ĺ	
1	6800061	BUSHING, PIPE - $\frac{3}{4}$ " (M) x $\frac{3}{8}$ " (F)	11	ĺ	
2	1712304	HOSE ASSEMBLY, 3/8" x 20" LG.	10	ĺ	
1	1709285	BRACKET, LUBE PUMP	9		
2	7602041	WASHER, ¾" SPRING	8		
2	6300060	NUT, 3/8-16 HEX	7		
2	7000209-11	CAPSCREW, $\frac{3}{8}$ -16 x $\frac{1}{4}$ " LG. HEX HEAD	6		
1	7815070	PUMP, B&S #1 WORV MODEL 713-1-1	5	TIT	
1	7200024	SHEAVE, PUMP (2.5" P.D1A w/%DIA. BORE)	4	Α	
1	4712280	BELT, 2280 GATES - "A" SECT.	3		
1	1710124	SHEAVE, DRIVER (4.6" P.D.)	2	SIZ	
1	1710384	GUARD, LUBE PUMP	1	314	
QTY REQ'D	PART NO.	DESCRIPTION	ITEM NO.	SC/	
LIST OF MATERIAL					

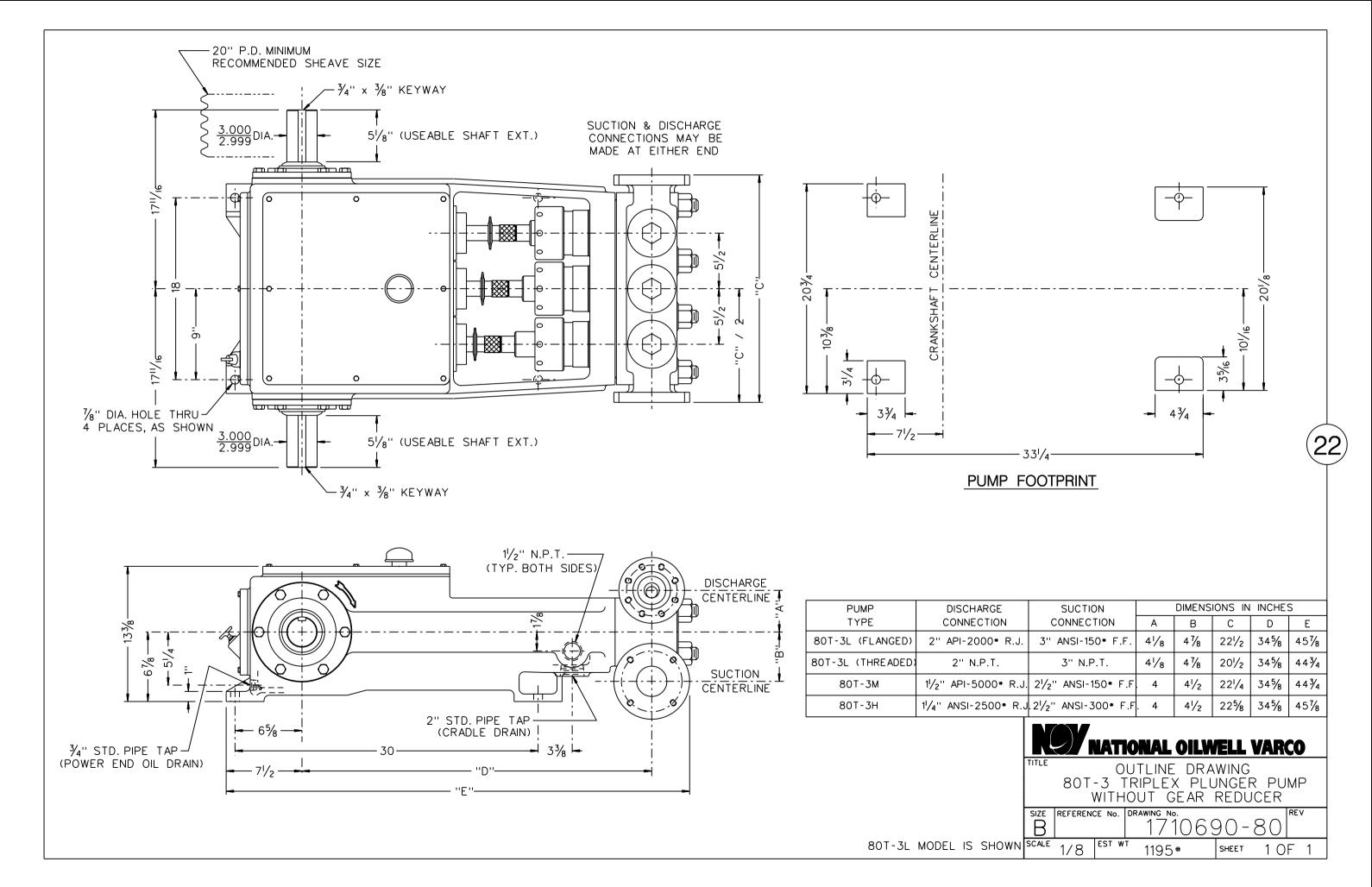
*

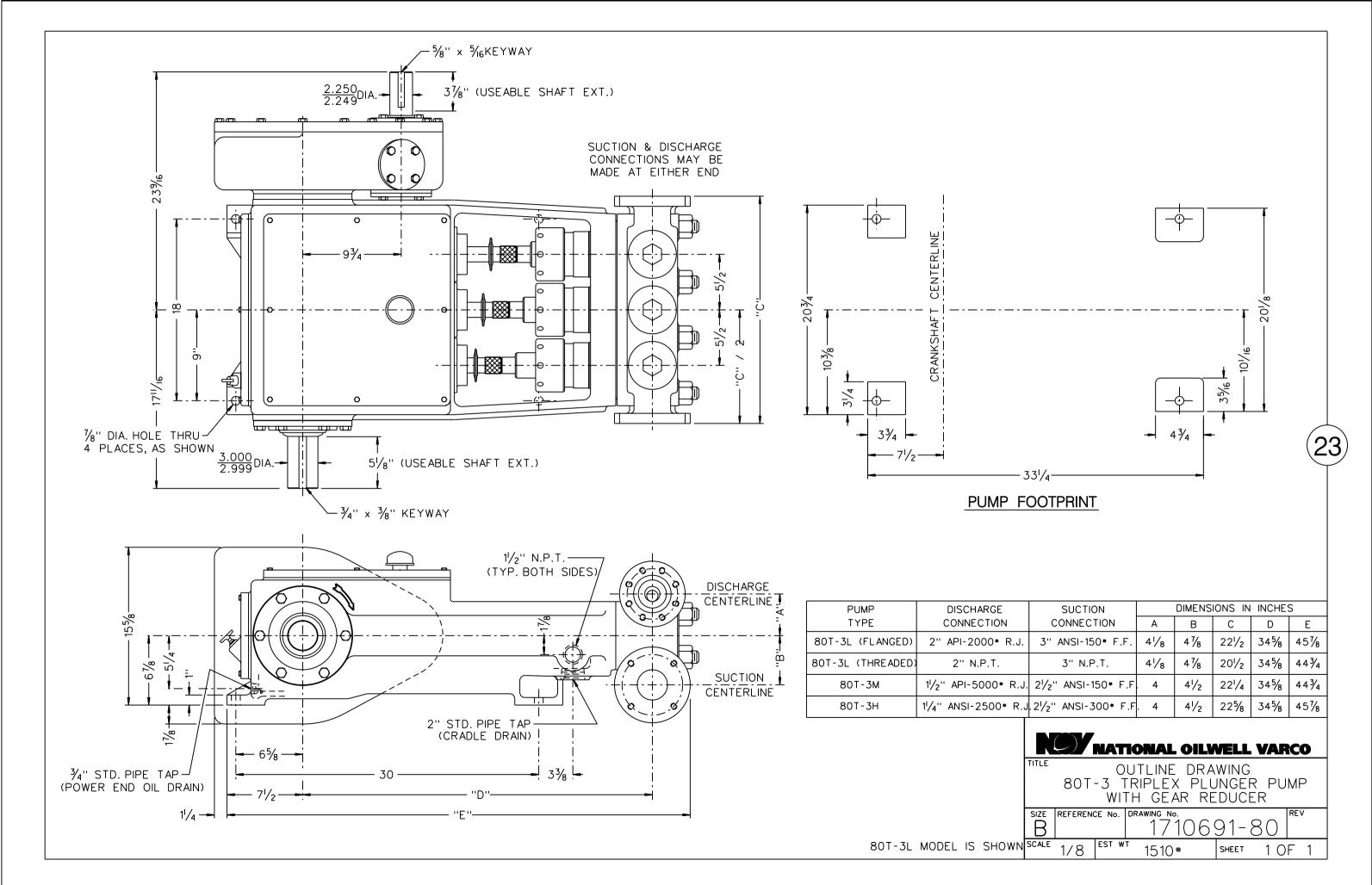
★ USE LUBE PUMP GUARD, C/N 1710386 WHEN LUBRICATOR IS ADDED

NOT NATIONAL OILWELL VARCO


AUX. LUBE SYSTEM - SLOW SPEED 80T-3 TRIPLEX PLUNGER PUMP

B	REFERENCE No.	171068	39-8	30	V
SCALE	3/16 EST W	Т	SHEET	1 OF	1









With over 120 locations worldwide, National Oilwell Varco is located near you. To find the nearest Distribution Service Center, machinery center or repair facility, please give us a call at our main office listed below.

Or you can access our website at the URL listed below, where you may search by location or country.

http://www.nov.com/contactus/

Sales/Technical Information: USA Tollfree: 1 (800) 324-4706

Internet: http://www.nov.com

National Oilwell Varco is a leading manufacturer of reciprocating plunger pumps, Mission Fluid King centrifugal pumps, and fluid end replacement parts. We also offer a complete set of solutions to your fluid transfer challenges. For more Information, contact National Oilwell Varco directly at the Headquarters in Houston, Texas. All National Oilwell Varco products are available throughout the U.S. and around the world from service centers, authorized distributors, and representatives.

© Copyright 1999 by National Oilwell, L.P. All Rights Reserved. NATIONAL OILWELL, NATIONAL, and OILWELL, L.P. Houston, Texas, USA. All other trademarks used are registered to their respective companies. The information and data in this brochure, including but not limited to pictures, photographs, charts, diagrams, drawings, lists, written comments, and specifications, are accurate to the best of our knowledge and belief, but are intended for general information only. Applications suggested for the materials and other information are described only to help readers make their own evaluations and decisions, and are neither guarantees nor are they to be construed as express or implied warranties of suitability for these or other applications. National Oilwell makes no warranty, either express or implied, beyond that stipulated in National Oilwell's Standard Terms and Conditions of Sale which are available upon request.