

P.O. Box 4638

Houston, Texas 77210-4638



Parts List Quintuplex Plunger Pump

Rated input horsepower -----

"Q" Quintuplex _____ Stroke Length (in.) _

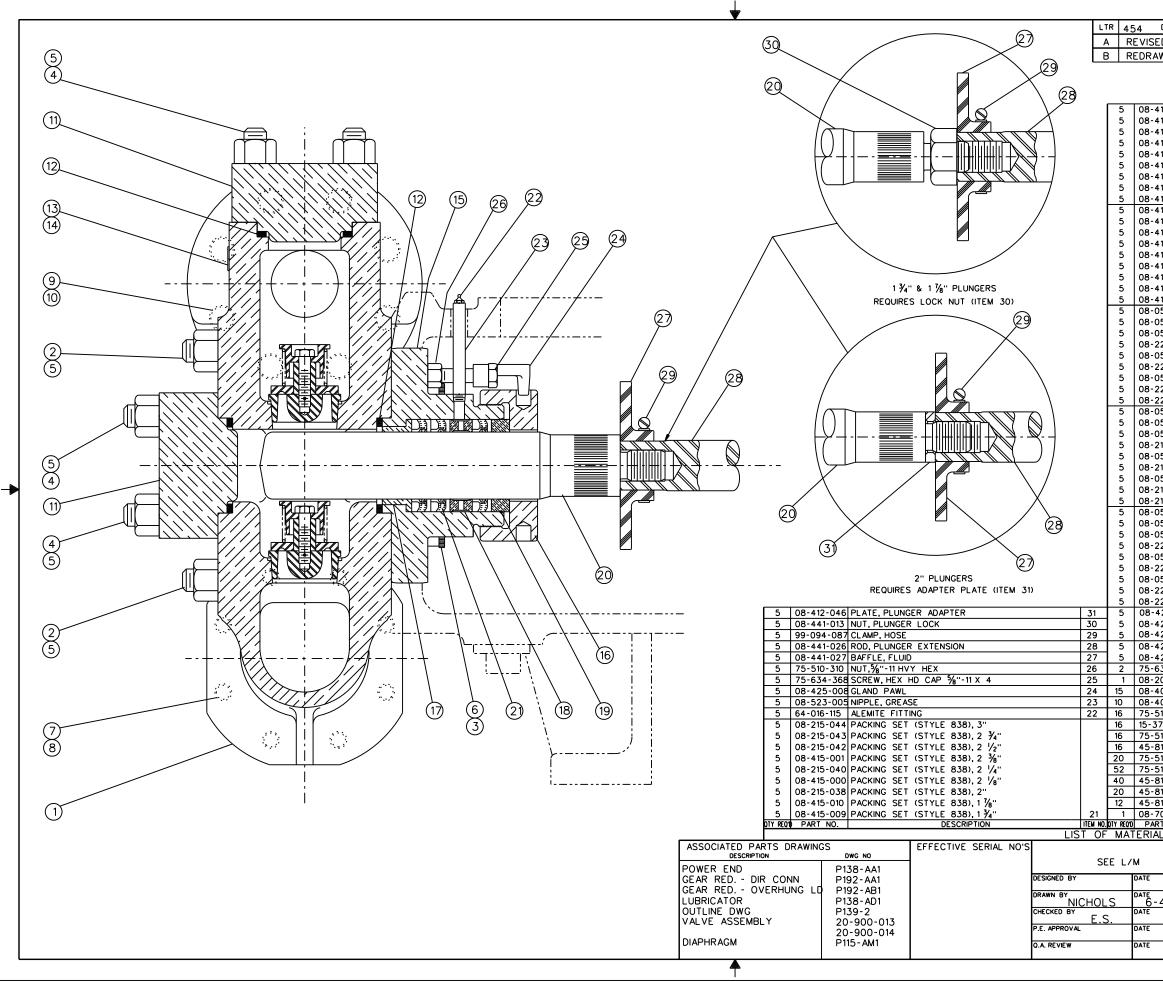
267Q-6M

Fluid end pressure ranges "L" Low, "M" Medium, "H" High -

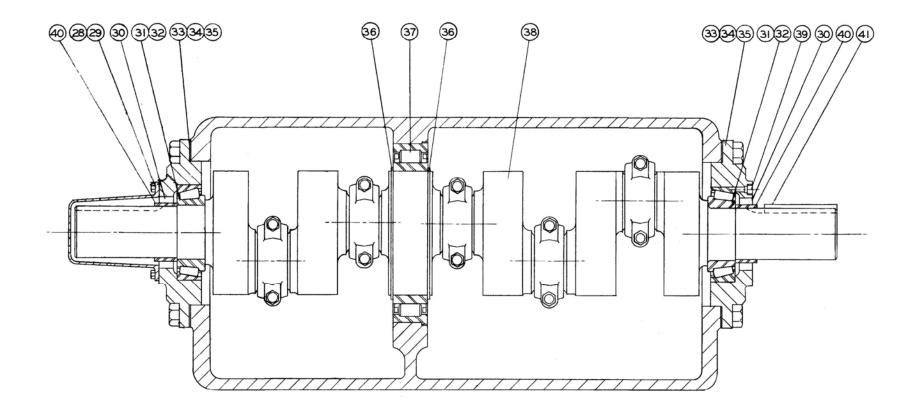
Index and Check List:

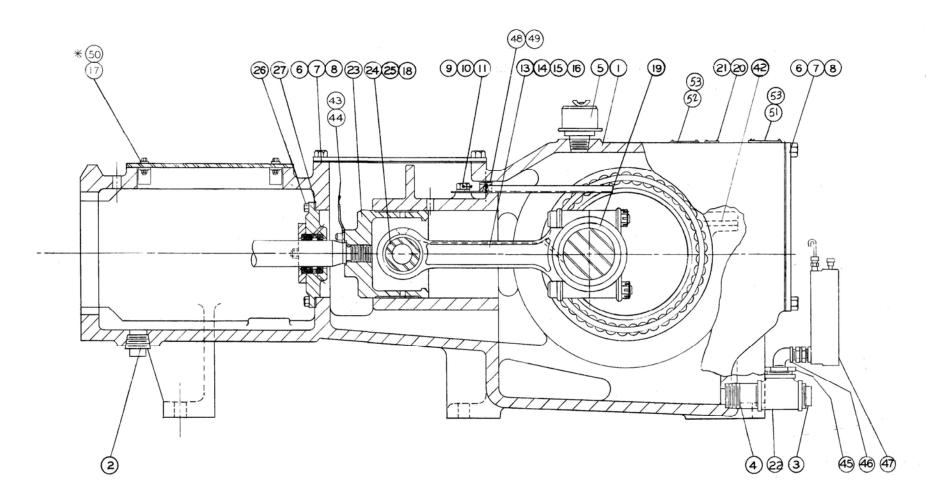
PAGE	DWG. NUMBER	DESCRIPTION	SERIES OF ISSUE	DATE OF ISSUE
1	P139-AA1	FLUID END ASSEMBLY	THIRD	9-7-90
2	P138-AA1	POWER END ASSEMBLY	FOURTH	6-1-89
3	P115-AM1	DIAPHRAGM ASSEMBLY	SECOND	1-25-06
4	P192-AC1	GEAR REDUCTION UNIT FOR DIRECT DRIVE	FOURTH	6-1-89
5	P192-AD1	GEAR REDUCTION UNIT FOR OVERHUNG LOAD	FOURTH	6-1-89
6	P138-AD1	LUBRICATOR ASSEMBLY	FOURTH	6-1-89
7	P161-AD1	STUFFING BOX LUBRICATION PIPING	FIRST	6-1-89
8	P139-2	OUTLINE DRAWING (LESS GEAR)	FOURTH	6-1-89
9	P139-A2	OUTLINE DRAWING (WITH DIRECT DRIVE GEAR)	THIRD	6-1-89
10	P139-B2	OUTLINE DRAWING (WITH OVERHUNG LOAD GEAR)	THIRD	6-1-89

Revisions effective July 21, 2008 – updated logo on all pages; phone numbers and website on cover and index; drawing P139-AA1 and P115-AM1 redrawn.



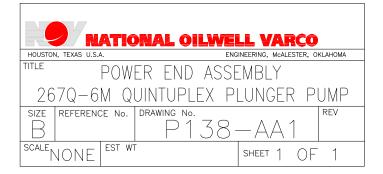
						1
P139-AA1						
DESCRIPTION OF CHANGE	MADE CHKO	DATE	APPROVED	M NO		
D.				496		
WN W/O CHANGE	WGS JRP	9-7-90	JCA			
12-097 PLUNGER, 3" CERAMIC						
12-095 PLUNGER, 2 3/4" CERAM 12-093 PLUNGER, 2 1/2" CERAM						
12-092 PLUNGER, 2 3/2" CERAM						
12-091 PLUNGER, 2 1/4" CERAM						
12-090 PLUNGER, 2 1/8" CERAM 12-106 PLUNGER, 2" CERAMIOR		EM 31)				
12-065 PLUNGER, 1 %" CERRAN	II&REQUIRES	S ITEM 30				
12-064 PLUNGER, 1 3/4" CERAMIC 12-027 PLUNGER, 3" CO-HARD	3REQUIRES	TIEM 30		-		
12-026 PLUNGER, 2 34" CO-HA						
12-025 PLUNGER, 2 1/2" CO-HA 12-054 PLUNGER, 2 3/8" CO-HA						
12-024 PLUNGER, 2 1/4" CO-HA						
12-053 PLUNGER, 2 1/8" CO-HA		ITCM 31				
12-023 PLUNGER, 2" CO-HARD 12-072 PLUNGER, 1 %" CO-HAR			I.			
12-074 PLUNGER, 1 34" CO-HAR	DREQUIRES			20		
153-292 FOLLOWER, 3'' PACKING 153-293 FOLLOWER, 2 ¾'' PACK						
53-294 FOLLOWER, 2 1/2" PACK	(ING					
26-242FOLLOWER, 2 3/8" PACK 53-295FOLLOWER, 2 1/4" PACK						
26-235 FOLLOWER, 2 1/8" PACK						
53-296 FOLLOWER, 2" PACKING						
26-231 FOLLOWER, 1 7/8" PACKI 26-225 FOLLOWER, 1 7/4" PACKI				19		
53-308 RING, 3" LANTERN	-					
153-309 RING, 2 ³ / ₄ " LANTERN 153-310 RING, 2 ¹ / ₂ " LANTERN						
11-115 RING, 2 3/8" LANTERN						
53-311 RING, 2 1/4" LANTERN 11-113 RING, 2 1/8" LANTERN						Ļ
53-312 RING, 2" LANTERN						1
11-110 RING, 1 %" LANTERN					┫──()
53-324 BUSHING, 3" STUFFING				18		
53-325 BUSHING, 2 3/4" STUFFI						
153-326 BUSHING, 2 ½" STUFFI 124-069 BUSHING, 2 ⅔" STUFFI						
153-327 BUSHING, 2 ¼ " STUFFI	NG BOX					
24-065 BUSHING, 2 1/8" STUFFI 153-328 BUSHING, 2" STUFFING						
24-062 BUSHING, 1 7/8" STUFFIN	G BOX					
24-060 BUSHING, 1 1/4" STUFFIN 25-013 GLAND, STUFFING BOX (1				17		
25-003 GLAND, STUFFING BOX (2	-2 🔏 " Pl	UNGERS) (AL. BRZ.)			
25-002 GLAND, STUFFING BOX (2 23-006 STUFFING BOX (1 3/4" -						
23-003 STUFFING BOX (2 1/2"				15		
32-022 SCREW, •10 X ¾" DRIV 00-003 PLATE, SERIAL NUMBER				14		
06-003 GASKET				13 12		
06-007 CYLINDER HEAD & VAL				11		
11-750 NUT,1½" - 8 HVY HE 71-949 STUD,1⅓" - 8 X 4 ⅔	. <u>^</u> 4			10 9		
10-312 NUT, 3⁄4" - 10 HVY HE	κ			8		
310-009 STUD, 3⁄4'' - 10 X 3 1⁄4 13-523 ALLENUT,1''-8 (CAD PL				7		
10-316 NUT, 1"-8 HVY HEX				5		
310-002 STUD, 1"-8 X 4 3/4 310-000 STUD, 1"-8 X 3 1/2				4		
10-016 STUD, 1"-8 X 10 1/2				2		
OO-031 FLUID END-STUDDED (AL.	BRZ.) (INCL) SCRIPTION	S ITEMS 3	THRU 10) 1 ITEM NO.		
				MCA		
	NAL O	ILWEL	L VA	ico		
			ור ר			
PART DRA 4-66 2670-6M			_	ND JMP		
		UFLE				
		39-1	4A1	В		
SCALE 1 / 4 EST WT		SHEET	1 OF	1		
I I					•	

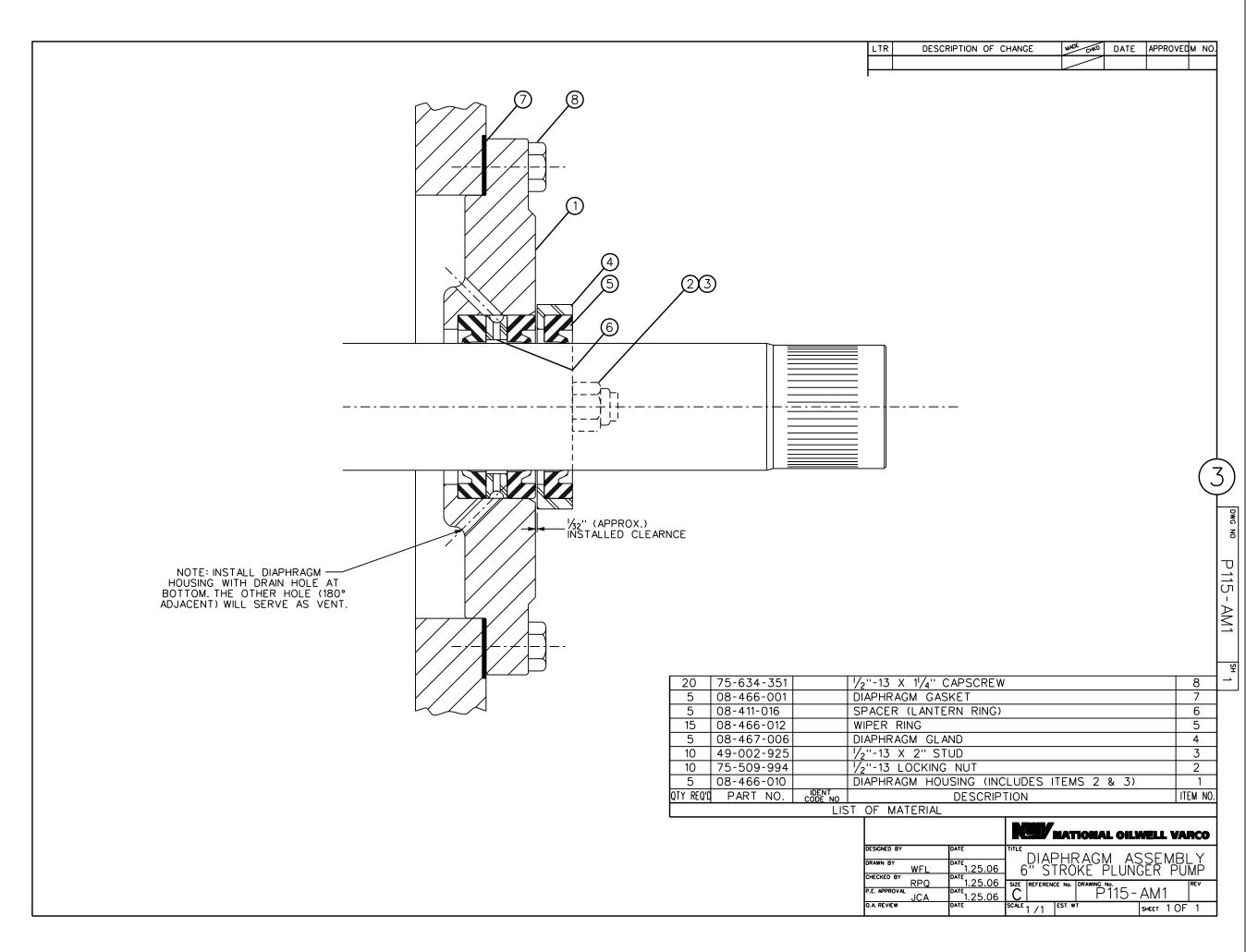


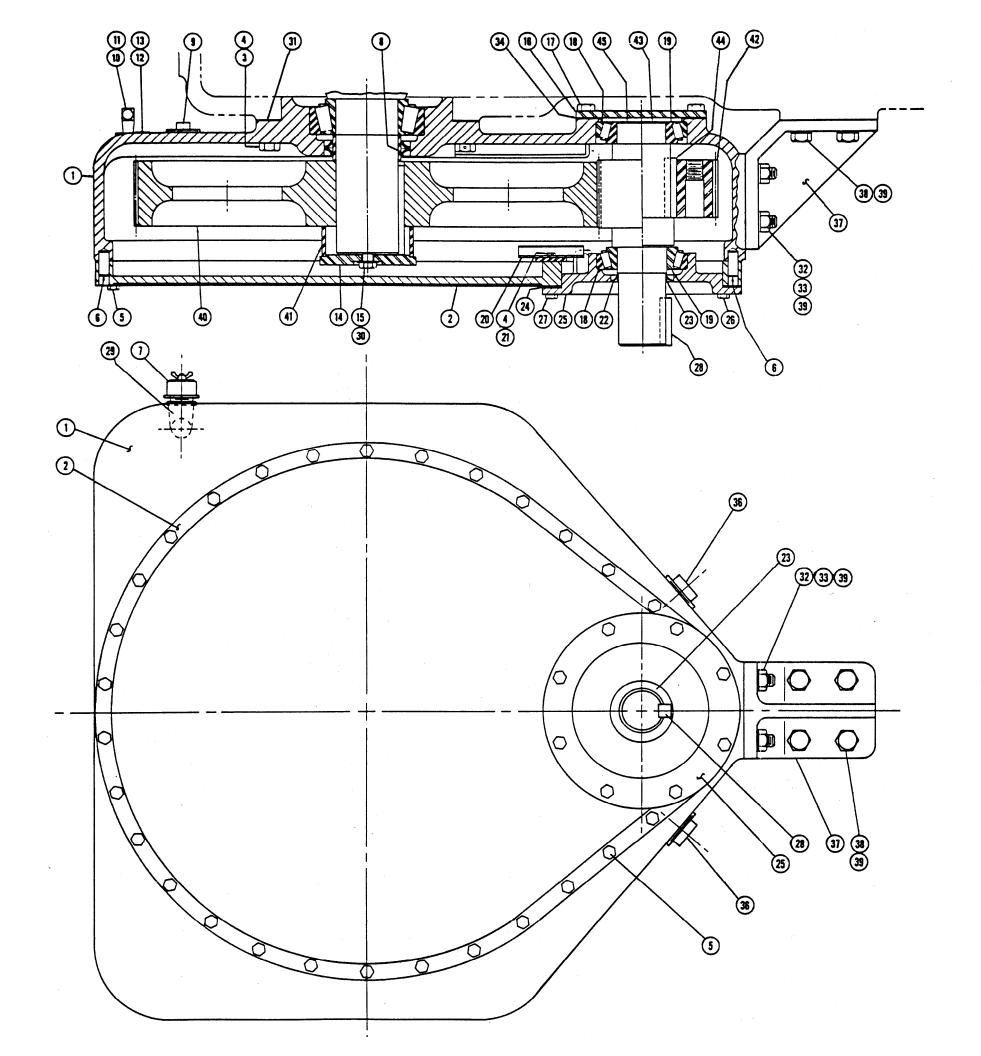


TEL	0.001-		BILL OF MATERIAL
TEM	REQ'D.	COMM. NO, 08-727-034	DESCRIPTION
2	3		FRAME END - L/CRADLE STUDS
3	Ĩ	86-486-116	PIPE PLUG - 2
ŭ	l i	86-486-112	PIPE PLUG - I-1/2
5		86-428-010	NIPPLE - 1-1/2 SCH. 80 X 3 LG.
6	2	08-727-005	BREATHER
7	2	08-727-005	FRAME DOOR - TOP & REAR
8	32	75-634-349	GASKET - FRAME DOOR
9	3	08-727-038	CAPSCREWS - 1/2 X I LG. HEX. HD.
10	6	45-143-105	OIL SCRAPER
11	0	59-800-016	CAPSCREW - 3/8 - 16 x 3/4 LG. HEX. HD. DR. HD.
12	-	29-900-016	16 GA. ANNEALED. ST WIRE
13	5	08-447-011	CONVECTING DOD IN/DUCINA
14	10		CONNECTING ROD W/BUSHING
15	10	08-247-009	BOLT - 3/4 - 16
16	10	75-313-111 75-102-005	NUT - 3/4 - 16 N.F. SLOTTED
17		08-727-042	
18	5	08-017-130	COVER - CRADLE (STEEL)
19	5		BUSHING - CROSSHEAD PIN
20	i	08-444-002	BEARING - CRANKPIN (2-HALVES)
21	4	75-632-012	OIL SPECIFICATION PLATE
22	4		DRIVE SCREWS - #2 x 1/4 LG.
23	5	86-543-112 08-804-032	TEE 1-1/2
24	10	75-660-003	
25	5	08-017-706	RETAINER RING
26	20	75-634-351	CROSSHEAD PIN
27	5	08-466-001	CAPSCREWS - 1/2 - 13 X 1-1/4 LG. HEX. HD.
28	I	08-727-008	GASKET ~ 1/16 THK. DIAPHRAGM
29	3		SHAFT COVER
30	2	75-634-354	CAPSCREW 1/2 - 13 x 1-3/4 LG. HEX. HD.
31	2	68-630-665 65-010-542	OIL SEAL
32	2		BEARING CONE
33	2	65-013-235 08-802-003	BEARING CUP
34	2	08-751-000	BEARING HOUSING
35	16	75-634-400	SHIMS - BEARING HOUSING
36	2	75-670-175	
37	2	65-102-252	RETAINER RING - BEARING BEARING - INTERMEDIATE
38		08-742-002	CRANKSHAFT
39	3	75-635-625	CAPSCREW - 1/2 - 13 x I LG. SKT. HD.
40	2	08-802-031	WEAR RING
41	1	45-123-314	KEY - 3/4 x 1 x 6-1/2 LG.
42	i l	75-555-067	ROLL PIN
13	5	08-412-170	PLATE CROSSHEAD BAFFLE
44	10		CAPSCREW 1/2-13 × 3/4 LG. SOCKET HD. LG. LOCK
45	I.	86-061-025	
16			BUSHING 1-1/2 X 1/2
		86-342-104	STREET ELBOW 1/2
17		64-661-271	SWITCH - OIL SAFETY
48	3	08-800-283	PIN
19	3	99-000-525	MAGNET
50	ĩ	08-727-043	COVER - CRADLE (PLEXIGLASS)
51			
at		45-805-422	PLATE - CAUTION
52	1 1	10-300-240	PLATE - LUBE

* OPTIONAL



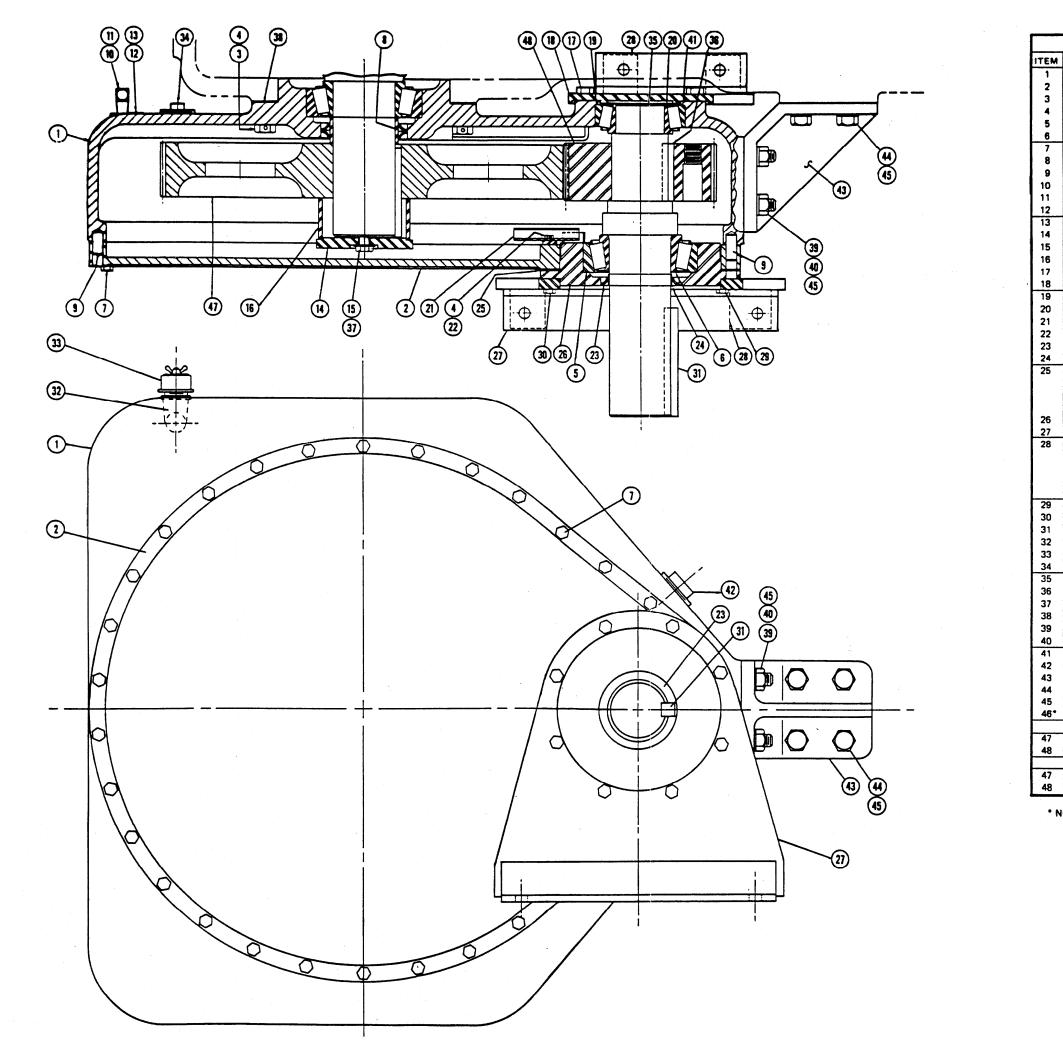




			BILL OF MATERIAL						
ITEM	REQ'D	COMM NO	DESCRIPTION						
1	1	08-802-049	GEAR CASE ASSY. (INCLS. ITEMS 2, 5, 6, 32 & 33)						
2	1	45 000 000	COVER, GEAR CASE						
3	8 -	45-802-609	7/8-9 X 2-1/2 DRLD HEX HD HT CAPSCREW						
4	28	59-800-016 75-635-043	16 GA ANNEALED STL WIRE						
5	28	45-804-110	1/2-13 X 2-1/4 HEX HD HT CAPSCREW DOWEL PIN (1/2 X 1-7/8)						
-7	1	64-229-100	BREATHER						
8	1	68-630-665	OIL SEAL						
9	1	08-802-047	MAGNET ASSEMBLY						
10	1	64-661-402	GAUGE, OIL LEVEL						
11	1	86-486-104	1/2 CI SOLID SO HO PIPE PLUG						
12	1	08-802-032	PLATE, OIL LEVEL						
13	6	75-632-012	No. 2 X 1/4 DRIVE SCREW						
14	1	08-802-026	PLATE, RETAINING						
15 18	1	75-635-178	1-1/4 - 8 X 2 HEX HD HT CASCREW						
17	4	75-634-373	3/4-10 X 1-1/2 HEX HD HT CAPSCREW						
18	2	65-013-185	PINION BEARING CUP						
19	2	65-010-428	PINION BEARING CONE						
20	1	08-802-025	TROUGH, OIL						
21	2	34-030-140	3/8-16 X 7/8 DRLD HEX HD HT CAPSCREW						
22	1	68-630-460	OIL SEAL						
23	1	68-632-104	WEAR RING						
24		08-802-018	SHIM SET (1 REQ'D) CONSISTS OF THE FOLLOWING						
	6	08-802-019	SHIM (005" THICK)						
	5	08-802-020 08-802-021	SHIM (.007" THICK) SHIM (.020" THICK)						
25	- 1	08-802-021	HOUSING, PINION BEARING						
28	6	75-634-350	1/2-13 X 3 HEX HD HT CAPSCREW						
27	2	75-834-351	1/2-13 X 1-1/4 HEX HD HT CAPSCREW						
28	1	45-803-808	KEY (7/8 X 7/8 X 3-1/2)						
29	1	86-342-112	1-1/2 X 90* 1504 MI STREET ELBOW						
30	1	75-770-480	1-1/4 EXTERNAL SHAKEPROOF LOCKWASHER						
31	1	08-802-050	GASKET						
32	4	45-810-018	7/8-9 X 3 STUD						
33 34	4	75-510-314	7/8-9 HEAVY STL HEX NUT						
35 •	;	08-802-052 17-127-119	GASKET PLATE, LUBRICATION INSTRUCTION *						
36	2	86-485-124							
37	1	08-802-048	SUPPORT, GEAR						
38	4	75-634-400	7/8-9 X 2 HEX HD HT CAPSCREW						
39	8	75-772-307	7/8 PLATE WASHER						
			.698:1 GEAR RATIO						
40	1	08-802-012	GEAR (170 TEETH)						
41	1	08-802-027	SPACER, GEAR						
42 43	1	08-802-017	PINION (63 TEETH)						
44	1	08-802-005 45-122-604	SHAFT, PINION KEY (7/8 X - 7/8 X4-1/4)						
			1.680:1 GEAR RATIO						
40	1	08-802-008	GEAR (184 TEETH)						
41	1	08-802-027	SPA CER, GEAR						
42	1	08-802-046	PINION (50 TEETH)						
43	1	08-802-005	SHAFT, PINION						
44	1	45-122-604	KEY (7/8 X 7/8 X 4-1/4)						
			.500:1 GEAR RATIO						
40	1	08-802-011	GEAR (264 TEETH)						
41 ⁻ 45	1	08-802-028							
	<u> </u>	08-802-045	PINION SHAFT W/INTEGRAL PINION (48 TEETH) 315:1 GEAR RATIO						
40	1	08-802-009	GEAR (278 TEETH)						
41	1	08-802-029	SPACER, GEAR						
	1	08-802-044	PINION SHAFT W/INTEGRAL PINION (38 TEETH)						
45	9.500:1 GEAR RATIO								
45		g	JOULI GEAN NATIO						
45	1	08-802-010	GEAR (285 TEETH)						
	1 1								

• NOT ILLUSTRATED ON THIS DRAWING.

NATIONAL OILWE	LL VARCO
HOUSTON, TEXAS U.S.A. EN	GINEERING, McALESTER, OKLAHOMA
TITLEGEAR REDUCTION UNIT FOR	DIRECT DRIVE
267Q-6M QUINTUPLEX P	LUNGER PUMP
SIZE REFERENCE No. DRAWING No.	REV
B P192	-AC1
SCALE NONE EST WT	sheet 1 OF 1

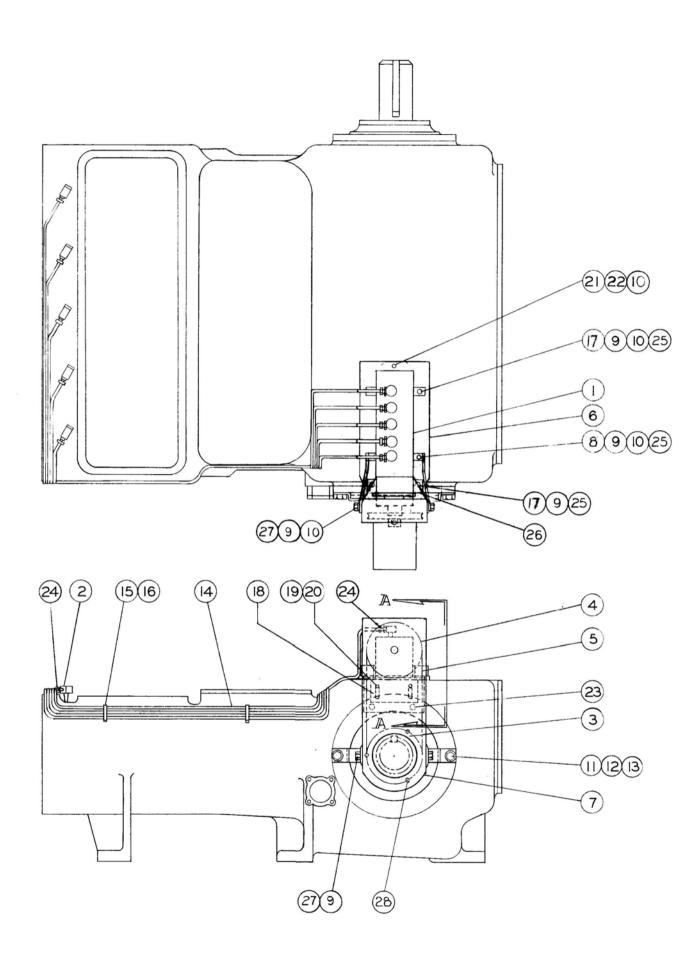


48

			BILL OF MATERIAL
	REQ'D	COMM NO	DESCRIPTION
-	1	08-802-049	GEAR CASE ASSY. (INCLS. ITEMS 2, 7, 9, 39 & 40)
-	1		COVER, GEAR CASE
and the second s	8	45-802-609	7/8-9 X 2-1/2 DRLD HEX HD HT CAPSCREW
A new liter		59-800-016	16 GA ANNEALED STL WIRE
and the second sec	1.	65-013-235	BEARING CUP
	1	65-010-542	BEARING CONE
	28	75-635-043	1/2-13 X 2-1/4 HEX HD HT CAPSCREW
	1	68-630-665	OIL SEAL
	2	45-804-110	DOWEL (1/2 X 1-7/8)
	1	64-661-402	GAUGE, OIL LEVEL
	1	86-486-104	1/2 CI SOLI D SO HD PIPE PLUG
	1	08-802-032	PLATE, OIL LEVEL
	6	75-632-012	No. 2 X 1/4 DRIVE SCREW
	1	08-802-026	PLATE, RETAINING
	1	75-635-178	1-1/4 -8 X 2 HEX HD HT CAPSCREW
	1	08-802-027	SPACER, GEAR
	4	75-634-373	3/4-10 X 1-1/2 HEX HD HT CAPSCREW
	1	08-802-022	RETAINER, BEARING
	1	65-013-222	BEARING CUP
			BEARING CONE
	1	65-010-520	
	1	08-802-025	
	2	34-030-140	3/8-16 X 7/8 DRLD HEX HD HT CAPSCREW
	1	68-630-620	
	1	68-632-113	WEAR RING
		08-802-018	SHIM SET (1 REQ'D) CONSISTS OF THE FOLLOWING
	6	08-802-019	SHIM (.005" THK.)
Ì	5	08-802-020	SHIM (.007" THK.)
	3	08-802-021	SHIM (.020" THK.)
	1	08-802-007	HOUSING, PINION BEARING
I	1	08-802-023	
	24	45-803-316	SHIM SET (4 REQ'D.) CONSISTS OF THE FOLLOWING
	24	45-803-317	SHIM (.005" THK.)
	20	45-803-318	SHIM (.007" THK.)
	12	45-803-319	SHIM (.020" THK.)
	8	45-803-020	SHIM (.0625" THK.)
	6	75-634-331	1/2-13 X 3-3/4 HEX HD HT CAPSCREW
	2	75-634-353	1/2-13 X 2 HEX HD HT CAPSCREW
	1	45-122-517	KEY (1" X 1" X 8) 1-1/2 X 90° 150# MI STREET ELBOW
	1	86-342-112	
	1	64-229-100	BREATHER
	1	08-802-047	MAGNET ASSEMBLY
	1	08-802-004	SHAFT, PINION
	1	45-803-823	KEY (7/8 X 7/8 X 4)
	1	75-770-480	1-1/4 EXTERNAL SHAKEPROOF LOCKWASHER
	1	08-802-050	GASKET
	4	45-810-018	7/8–9 X 3 STUD
	4	75-510-314	7/8–9 HEAVY STL HEX NUT
	1	08-802-052	GASKET
	2	86-485-124	3" CI CORED SQ HD PIPE PLUG
	1	08-802-048	SUPPORT, GEAR
	4	75-634-400	7/8-9 X 2 HEX HD HT CAPSCREW
	8	75-772-307	7/8 EXTERNAL SHAKEPROOF LOCKWASHER
	1	17-127-119	PLATE, LUBRICATION INSTRUCTION*
			2.698:1 GEAR RATIO
	1	08-802-012	GEAR (170 TEETH)
	1	08-802-017	PINION (63 TEETH)
			3.680:1 GEAR RATIO
	-		
	1	08-802-008	GEAR (184 TEETH)

* NCT ILLUSTRATED ON THIS DRAWING.

NATIONAL OILWE	LL VARCO
HOUSTON, TEXAS U.S.A. EN	IGINEERING, McALESTER, OKLAHOMA
""GEAR REDUCTION UNIT FOR	OVERHUNG LOAD
267Q-6M QUINTUPLEX F	LUNGER PUMP
SIZE REFERENCE No. DRAWING No.	REV
B P192	-AD1
SCALE NONE EST WT	SHEET 1 OF 1

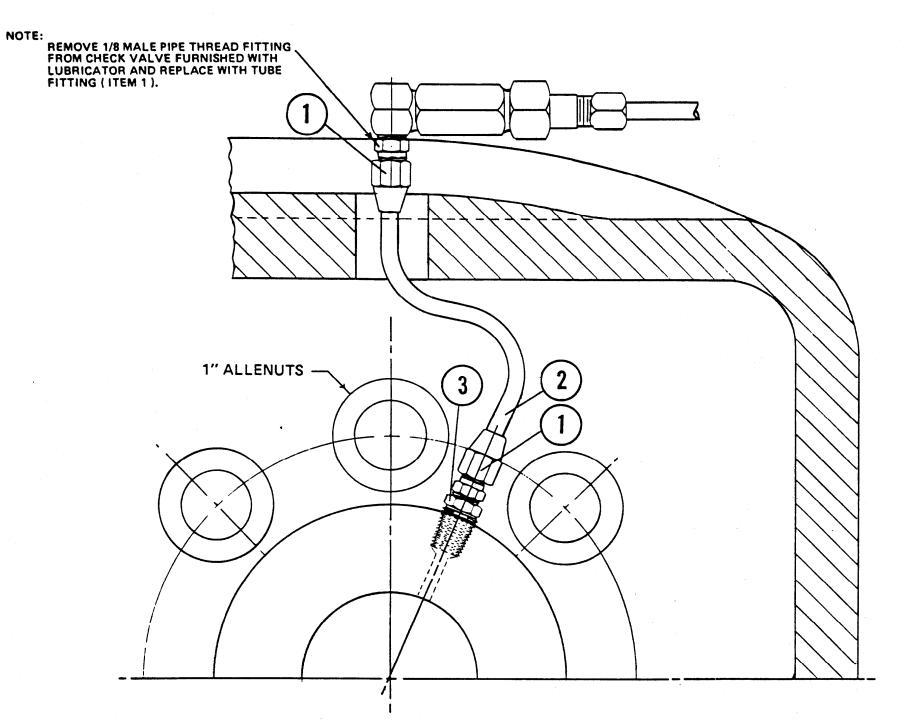


			BILL OF MATERIAL
ITEM	REQ'D.	COMM, NO.	DESCRIPTION
1	1	08-685-003	LUBRICATOR (INCL. ITEM 2)
2	5		ANGLE CHECK VALVE
3	I I	16-585-010	DRIVING SHEAVE
4	1	68-650-431	AS 54 BROWNING SHEAVE
5	1	96-076-048	A 48 THERMOID "V" BELT
6		08-785-004	LUBRICATOR MOUNTING PLATE
7	1	08-785-00 7	LUBRICATOR BELT GUARD
8	2	75-634-342	CAPSCREW 3/8 - 16 X 1-1/2 HEX HD
9	16	75-770-303	LOCKWASHER 3/8"
10	12	75-770-203	WASHER 3/8 W. I.
11	2	75-635-063	CAPSCREW 7/8 - 9 x 7/8" HEX. HD.
12	2	75-770-497	LOCKWASHER 7/8
13	2	75-770-207	WASHER 7/8 W. I.
14	42 FT.	64-699-208	COPPER TUBING - 1/4"
15	2	64-228-300	TUBING CLIP
16	4	75-634-880	SCREW 1/4 - 20 x 1/2 ROUND HD.
17	4	75-634-340	CAPSCREW 3/8 - 16 x 1-1/4 HEX. HD.
18	1	08-485-034	LUBRICATOR SUPPORT
19	2	10 00 . 00.	CAPSCREW 1/2 x 1-1/4 LG. HEX. HD.
20	2		WASHER 1/2 WROT IRON
21	1	75-634-533	SETSCREW 1/2 - 13 x 3" LG. SQ.HD.
22	2		JAM NUT 1/2 HEX HD.
23	2	75-634-403	CAPSCREW 7/8 x 2-1/4" LG. HEX. HD.
24	10	64-227-000	MALE CONNECTOR - 1/4 x 1/8
25	6	75-510-404	NUT 3/8-16
26	1 1	08-627-039	COVER
27	4		CAPSCREW 3/8-16 × 5/8
28	3	75-635-625	CAPSCREW 1/2 - 13 X 1" LG. SOC HD.
			(
			60
			(26)
)			
		$\sum / 1$	
		1 1	
		1	<pre></pre>
		- L-	J
		pated	
	1		
		L	

	NATIONAL OILW	ELL VARCO
HOUSTON	, TEXAS U.S.A.	ENGINEERING, McALESTER, OKLAHOMA
TITLE	LUBRICATOR AS	SEMBLY
26	7Q-6M QUINTUPLEX	PLUNGER PUMP
SIZE	REFERENCE No. DRAWING No.	REV
B	P138	B-AD1
SCALE	NONE EST WT	SHEET 1 OF 1

TTC;

VIEW- AA



•

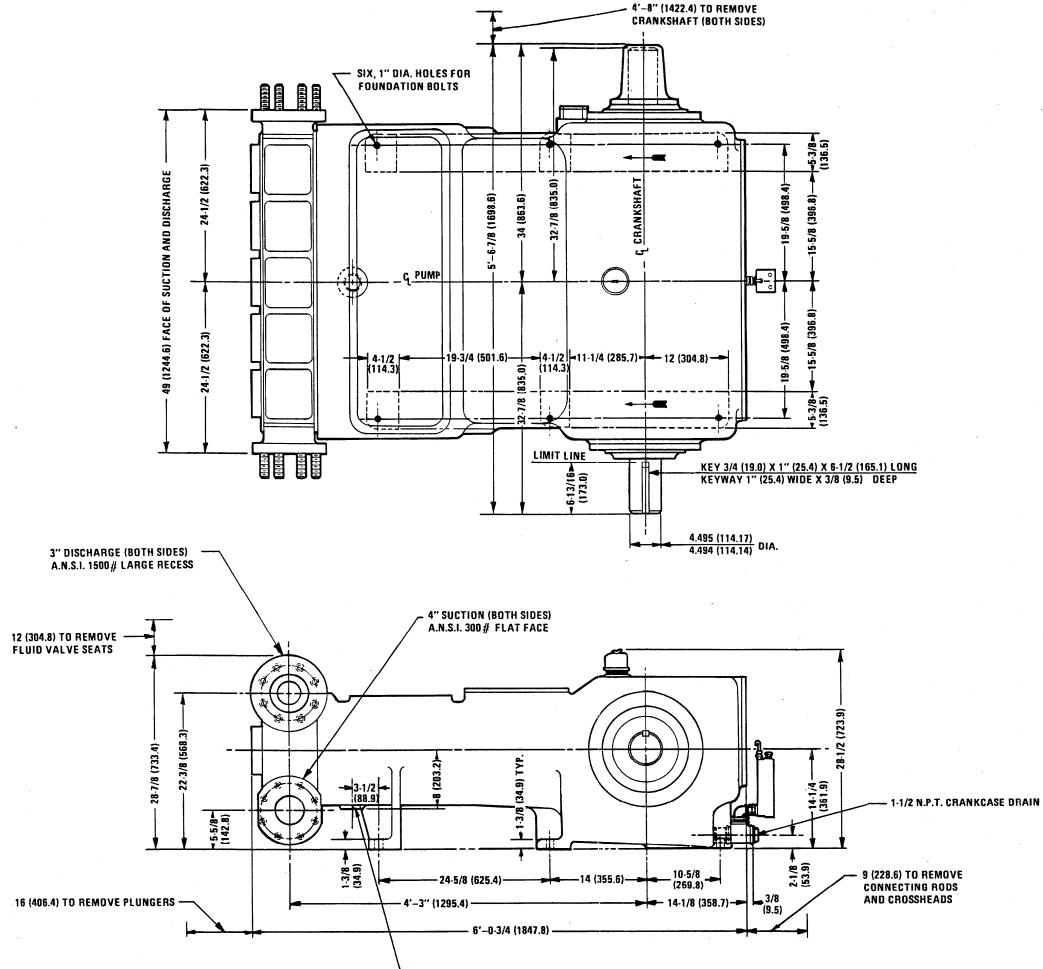
BILL OF MATERIAL				
ITEM	REQ'D	COMM NO	DESCRIPTION	
1	10	64-227-000	1/4 T X 1/8 PT MALE COMPRESSION CONNECTOR	
2		64-699-208	1/4 OD COPPER TUBING (.049" THK WALL)	
3	5	78-069-001	1/4 X 1/8 F.S. PIPE BUSHING	

.

 $\overline{1}$

	NAL OILWELL VARCO
HOUSTON, TEXAS U.S.A.	ENGINEERING, McALESTER, OKLAHOMA
STUFFING	BOX LUBRICATION PIPING
267Q-6M QL	JINTUPLEX PLUNGER PUMP
SIZE REFERENCE No.	DRAWING No. REV
B	P161-AD1
SCALE NONE EST WT	SHEET 1 OF 1

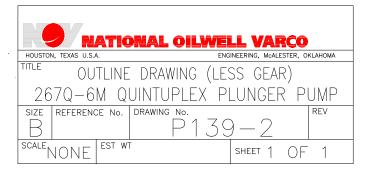


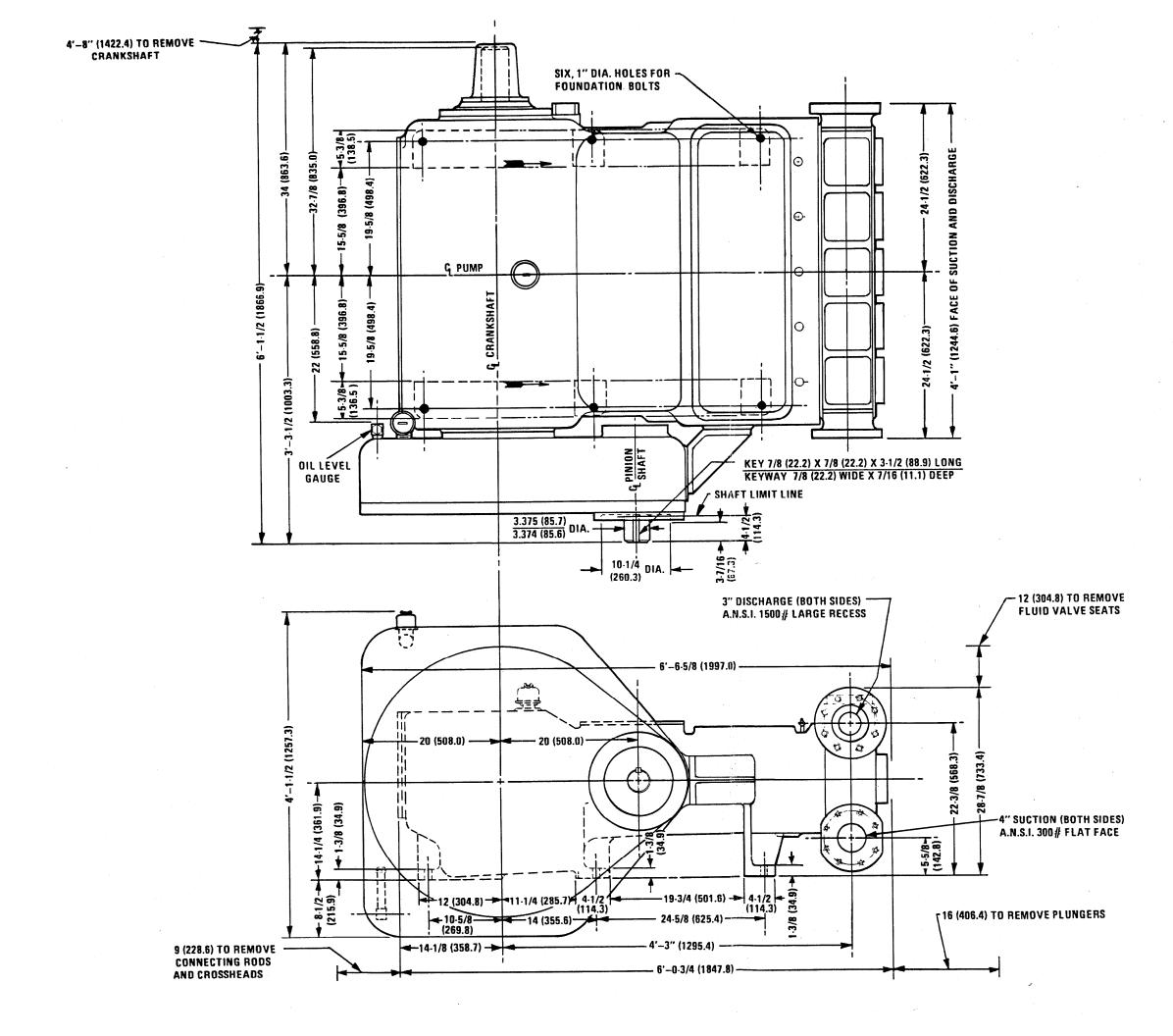


NOTE: THESE DIMENSIONS ARE ACCURATE BUT SHOULD NOT BE USED FOR INSTALLATION UNLESS CERTIFIED. DIMENSIONS IN BRACKETS ARE MEASURED IN MILLIMETERS.

PUMP, AS SHOWN, IS FOR LEFT HAND DRIVE. RIGHT HAND DRIVE IS OPPOSITE THAT SHOWN.







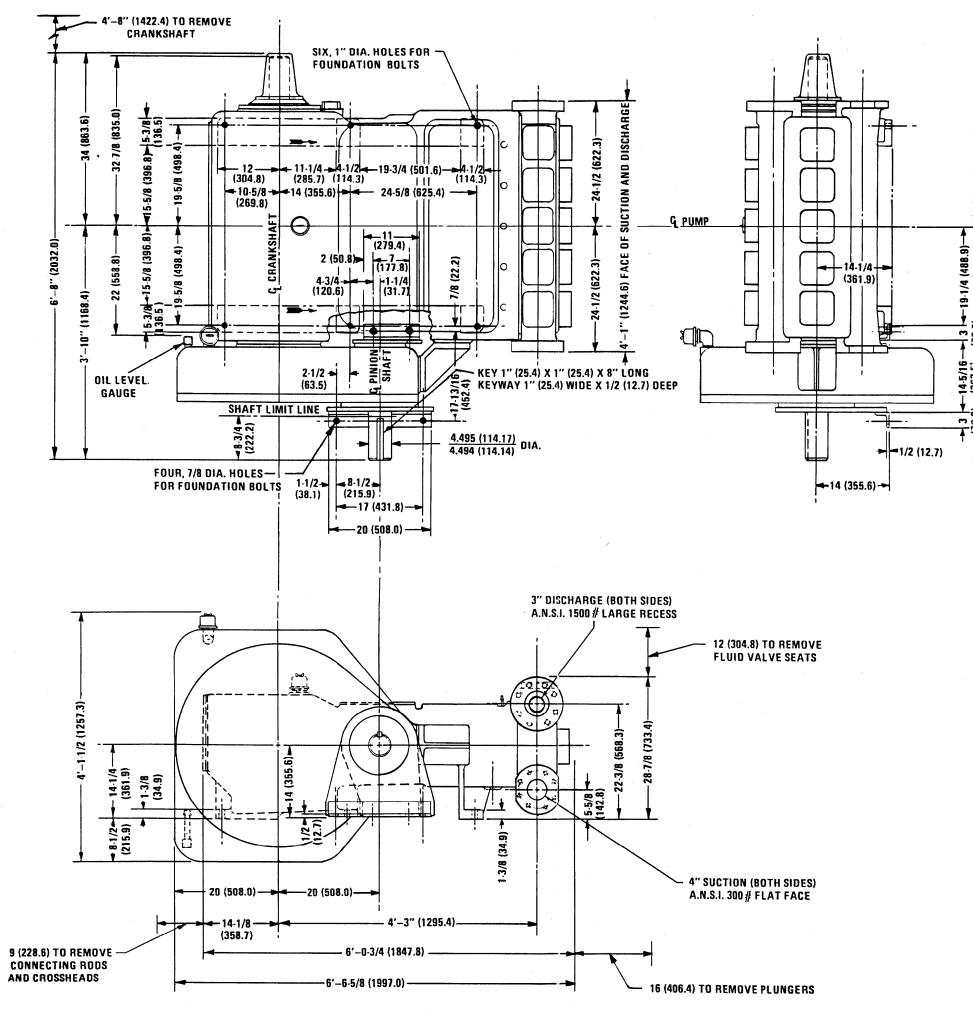
NOTE: THESE DIMENSIONS ARE ACCURATE BUT SHOULD NOT BE USED FOR / INSTALLATION UNLESS CERTIFIED. DIMENSIONS IN BRACKETS ARE MEASURED IN MILLIMETERS.

PUMP, AS SHOWN, IS FOR RIGHT HAND DRIVE. LEFT HAND DRIVE IS OPPOSITE THAT SHOWN.

9)

NOTE: ACCESSORY GEAR REDUCTION AVAILABLE IN 2.698:1, 3.680:1, 5.500:1 AND 9.500:1 RATIOS. THE GEAR UNIT CAN BE MOUNTED ON EITHER SIDE OF PUMP.

NATIONAL OILW	ELL VARCO
	ENGINEERING, McALESTER, OKLAHOMA
TITLE UTLINE DRAWING (WITH DIR	RECT DRIVE GEAR)
267Q-6M QUINTUPLEX F	
SIZE REFERENCE No. DRAWING No.	REV
B P139	9-A2
SCALE NONE EST WT	sheet 1 OF 1



NOTE: THESE DIMENSIONS ARE ACCURATE BUT SHOULD NOT BE USED FOR INSTALLATION UNLESS CERTIFIED. DIMENSIONS IN BRACKETS ARE MEASURED IN MILLIMETERS.


PUMP, AS SHOWN, IS FOR RIGHT HAND DRIVE. LEFT HAND DRIVE IS OPPOSITE THAT SHOWN.



NOTE: ACCESSORY GEAR REDUCTION AVAILABLE IN 2.698:1 AND 3.680:1 RATIOS. THE GEAR UNIT CAN BE MOUNTED ON EITHER SIDE OF PUMP.

NATIONAL OILWE	LL VARCO	
HOUSTON, TEXAS U.S.A. ENG	GINEERING, McALESTER, OKLAHOMA	
TITLE OUTLINE DRAWING (WITH OVERHUNG LOAD GEAR) 267Q-6M QUINTUPLEX PLUNGER PUMP		
SIZE REFERENCE NO. DRAWING NO.	-B2 REV	
SCALE NONE EST WT	SHEET 1 OF 1	





With over 120 locations worldwide, National Oilwell Varco is located near you. To find the nearest Distribution Service Center, machinery center or repair facility, please give us a call at our main office listed below.

Or you can access our website at the URL listed below, where you may search by location or country.

http://www.nov.com/contactus/

Sales/Technical Information: USA Tollfree: 1 (800) 324-4706		Nationa manufa pumps,
Internet:	http://www.nov.com	pumps, We also your flu Informa directly Texas. are ava around authoriz

National Oilwell Varco is a leading manufacturer of reciprocating plunger pumps, Mission Fluid King centrifugal pumps, and fluid end replacement parts. We also offer a complete set of solutions to your fluid transfer challenges. For more Information, contact National Oilwell Varco directly at the Headquarters in Houston, Texas. All National Oilwell Varco products are available throughout the U.S. and around the world from service centers, authorized distributors, and representatives. © Copyright 1999 by National Oilwell, L.P. All Rights Reserved. NATIONAL OILWELL, NATIONAL, and OILWELL are registered trademarks of NATIONAL OILWELL, L.P. Houston, Texas, USA. All other trademarks used are registered to their respective companies. The information and data in this brochure, including but not limited to pictures, photographs, charts, diagrams, drawings, lists, written comments, and specifications, are accurate to the best of our knowledge and belief, but are intended for general information only. Applications suggested for the materials and other information are described only to help readers make their own evaluations and decisions, and are neither guarantees nor are they to be construed as express or implied warranties of suitability for these or other applications. National Oilwell makes no warranty, either express or implied, beyond that stipulated in National Oilwell's Standard Terms and Conditions of Sale which are available upon request.