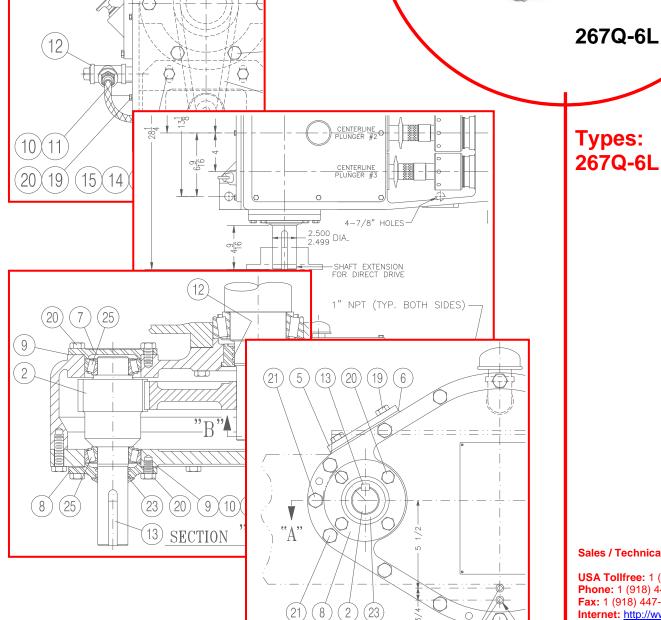


267Q-6L Quintuplex Plunger Pump Parts List



Sales / Technical Information

USA Tollfree: 1 (800) 324-4706 Phone: 1 (918) 447-4600 Fax: 1 (918) 447-4677 Internet: http://www.nov.com

REVISED: July 21, 2008 ISSUE: September 6, 2000

P.O. Box 4638

2

Houston, Texas 77210-4638




Parts List Quintuplex Plunger Pump

Rated input horsepower -----

"Q" Quintuplex _____ Stroke Length (in.) _

267Q-6L

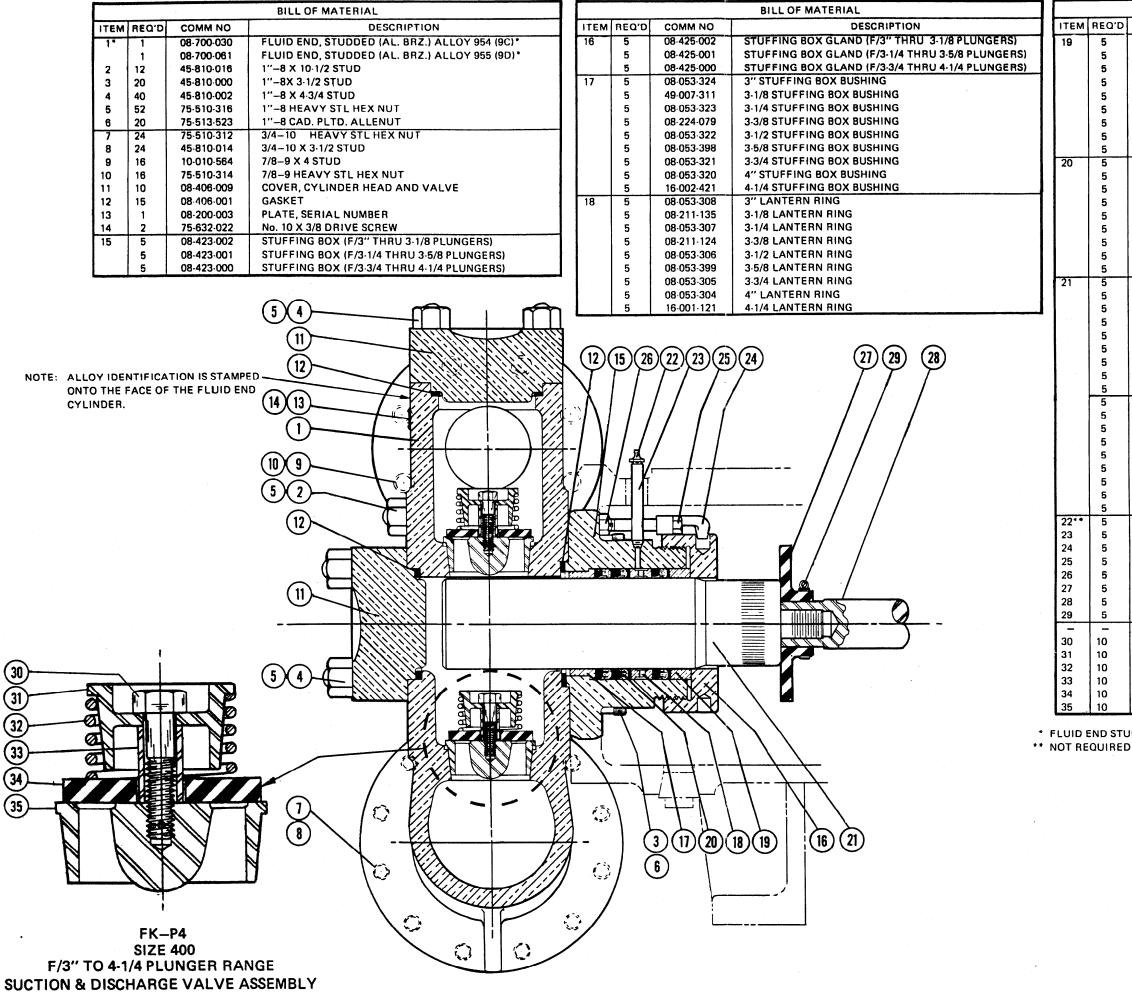
Fluid end pressure ranges "L" Low, "M" Medium, "H" High -



Index and Check List:

PAGE	DWG. NUMBER	DESCRIPTION	SERIES OF ISSUE	DATE OF ISSUE
1	P140-AA1	FLUID END ASSEMBLY	FOURTH	5-15-89
2	P138-AA1	POWER END ASSEMBLY	FOURTH	5-15-89
3	P115-AM1	DIAPHRAGM ASSEMBLY	SECOND	1-25-06
4	P192-AC1	GEAR REDUCTION UNIT FOR DIRECT DRIVE	FOURTH	5-15-89
5	P192-AD1	GEAR REDUCTION UNIT FOR OVERHUNG LOAD	FOURTH	5-15-89
6	P138-AD1	LUBRICATOR ASSEMBLY	FOURTH	5-15-89
7	P161-AD1	STUFFING BOX LUBRICATION PIPING	FIRST	5-15-89
8	P140-2	OUTLINE DRAWING (LESS GEAR)	FIFTH	5-15-89
9	P140-A2	OUTLINE DRAWING (WITH DIRECT DRIVE GEAR)	THIRD	5-15-89
10	P140-B2	OUTLINE DRAWING (WITH OVERHUNG LOAD GEAR)	THIRD	5-15-89

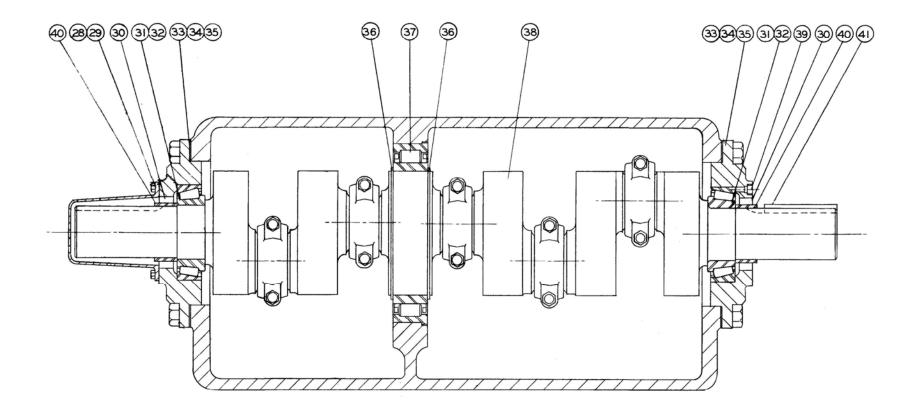
Revisions effective July 21, 2008 – updated logo on all pages; phone numbers and website on cover and index; drawing P115-AM1 redrawn.

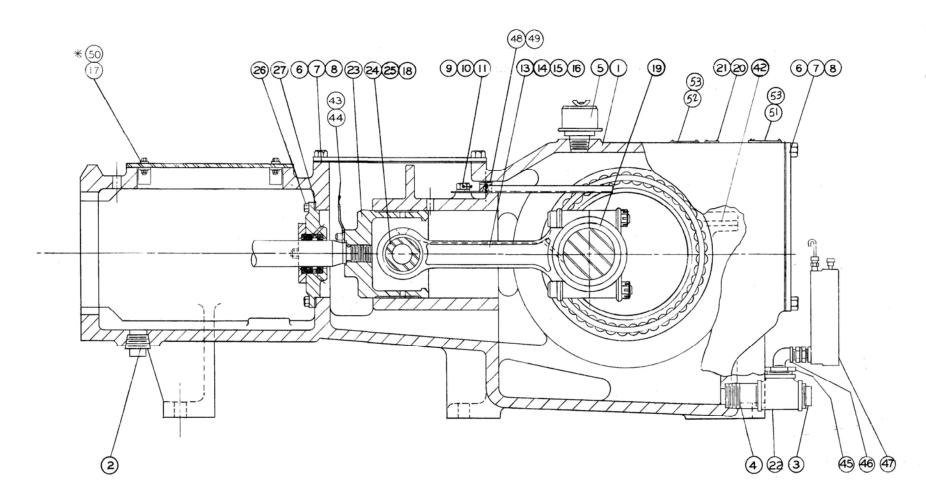


BILL OF MATERIAL COMM NO DESCRIPTION 08 053 292 3" GLAND FOLLOWER 08 226 278 3.1/8 GLAND FOLLOWER 08 226 254 3.3/8 GLAND FOLLOWER 08 226 254 3.3/8 GLAND FOLLOWER 08 252 290 3.1/2 GLAND FOLLOWER 08 053 290 3.1/2 GLAND FOLLOWER 08 053 289 3.3/4 GLAND FOLLOWER 08 053 280 4" GLAND FOLLOWER 08 053 280 4" GLAND FOLLOWER 08 053 280 3.1/8 PLUNGER PACKING SET (STYLE 835) 08 215 044 3" PLUNGER PACKING SET (STYLE 835) 08 215 047 3.1/2 PLUNGER PACKING SET (STYLE 835) 08 215 050 4" 14 PLUNGER PACKING SET (STYLE 835) 08 215 051 4 1/4 PLUNGER PACKING SET (STYLE 835) 08 412 028 3.1/4 CO-HARD PLUNGER 08 412 029 3.1/4 CO-HARD PLUNGER 08 412 029 3.1/2 CO-HARD PLUNGER 08 412 029 3.1/2 CO-HARD PLUNGER 08 412 029 3.3/4 C		
08:053:292 3" GLAND FOLLOWER 08:226:278 3:1/8 GLAND FOLLOWER 08:226:278 3:1/8 GLAND FOLLOWER 08:226:278 3:1/8 GLAND FOLLOWER 08:226:274 3:3/8 GLAND FOLLOWER 08:226:274 3:3/8 GLAND FOLLOWER 08:053:290 3:1/2 GLAND FOLLOWER 08:053:289 3:3/4 GLAND FOLLOWER 08:053:288 4" GLAND FOLLOWER 08:053:288 4" GLAND FOLLOWER 08:053:288 4" GLAND FOLLOWER 08:053:289 3:1/2 PLUNGER PACKING SET (STYLE 835) 08:215:044 3:1/8 PLUNGER PACKING SET (STYLE 835) 08:215:047 3:1/2 PLUNGER PACKING SET (STYLE 835) 08:215:049 3:3/4 PLUNGER PACKING SET (STYLE 835) 08:215:050 4" PLUNGER PACKING SET (STYLE 835) 08:215:051 4:1/4 PLUNGER PACKING SET (STYLE 835) 08:215:051 4:1/4 PLUNGER PACKING SET (STYLE 835) 08:215:051 4:1/4 CO-HARD PLUNGER 08:412:028 3:1/8 CO-HARD PLUNGER 08:412:029 3:1/2 CO-HARD PLUNGER 08:412:030 3:3/4 CO-HARD PLUNGER 08:412:031 4'' CO-HARD PLUNG		BILL OF MATERIAL
08 226-278 3-1/8 GLAND FOLLOWER 08 226-254 3-3/8 GLAND FOLLOWER 08 226-254 3-3/8 GLAND FOLLOWER 08 053-200 3-1/2 GLAND FOLLOWER 08 053-288 4" GLAND FOLLOWER 08 053-289 3-3/4 GLAND FOLLOWER 08 053-289 3-3/4 GLAND FOLLOWER 08 053-280 4" GLAND FOLLOWER 08 053-281 4" GLAND FOLLOWER 08 053-283 4" GLAND FOLLOWER 08 053-284 4" GLAND FOLLOWER 08 053-285 4" CLAND FOLLOWER 08 053-285 4" CLAND FOLLOWER 08 053-285 3-3/4 PLUNGER PACKING SET (STYLE 835) 08 15 051 3-1/4 PLUNGER PACKING SET (STYLE 835) 08 215 049 3-3/4 PLUNGER PACKING SET (STYLE 835) 08 215 051 4-1/4 PLUNGER PACKING SET (STYLE 835) 08 412 027 3" CO-HARD PLUNGER 08 412 028 3-1/4 CO-HARD PLUNGER 08 412 028 3-1/4 CO-HARD PLUNGER 08 412 029 3-1/2 CO-HARD PLUNGER 08 412 030 3-3/4 CO-HARD PLUNGER 08 412 031 4"/4 CO-HARD PLUNGER 08 412 031 4'/4 CO-HARD PLUNGER 08 412 032 <	COMM NO	DESCRIPTION
08 226-278 3-1/8 GLAND FOLLOWER 08 226-254 3-3/8 GLAND FOLLOWER 08 226-254 3-3/8 GLAND FOLLOWER 08 053-200 3-1/2 GLAND FOLLOWER 08 053-288 4" GLAND FOLLOWER 08 053-289 3-3/4 GLAND FOLLOWER 08 053-289 3-3/4 GLAND FOLLOWER 08 053-280 4" GLAND FOLLOWER 08 053-281 4" GLAND FOLLOWER 08 053-283 4" GLAND FOLLOWER 08 053-284 4" GLAND FOLLOWER 08 053-285 4" CLAND FOLLOWER 08 053-285 4" CLAND FOLLOWER 08 053-285 3-3/4 PLUNGER PACKING SET (STYLE 835) 08 15 051 3-1/4 PLUNGER PACKING SET (STYLE 835) 08 215 049 3-3/4 PLUNGER PACKING SET (STYLE 835) 08 215 051 4-1/4 PLUNGER PACKING SET (STYLE 835) 08 412 027 3" CO-HARD PLUNGER 08 412 028 3-1/4 CO-HARD PLUNGER 08 412 028 3-1/4 CO-HARD PLUNGER 08 412 029 3-1/2 CO-HARD PLUNGER 08 412 030 3-3/4 CO-HARD PLUNGER 08 412 031 4"/4 CO-HARD PLUNGER 08 412 031 4'/4 CO-HARD PLUNGER 08 412 032 <	08-053-292	3" GLAND FOLLOWER
08 053 291 3-1/4 GLAND FOLLOWER 08 053 290 3-1/2 GLAND FOLLOWER 08 053 289 3-3/4 GLAND FOLLOWER 08 053 289 3-3/4 GLAND FOLLOWER 08 053 289 3-3/4 GLAND FOLLOWER 08 053 289 4" GLAND FOLLOWER 08 053 281 4" GLAND FOLLOWER 08 215 044 3" PLUNGER PACKING SET (STYLE 835) 08 215 043 3-1/4 PLUNGER PACKING SET (STYLE 835) 08 215 047 3-1/2 PLUNGER PACKING SET (STYLE 835) 08 215 047 3-1/2 PLUNGER PACKING SET (STYLE 835) 08 215 049 3-3/4 PLUNGER PACKING SET (STYLE 835) 08 215 049 3-3/4 PLUNGER PACKING SET (STYLE 835) 08 215 050 4" PLUNGER PACKING SET (STYLE 835) 08 215 050 4" PLUNGER PACKING SET (STYLE 835) 08 412 027 3" CO-HARD PLUNGER 08 412 028 3-1/4 CO-HARD PLUNGER 08 412 028 3-1/4 CO-HARD PLUNGER 08 412 029 3-3/4 CO-HARD PLUNGER 08 412 029 3-3/4 CO-HARD PLUNGER 08 412 030 3-3/4 CO-HARD PLUNGER 08 412 031 4" CO-HARD PLUNGER 08 412 032 4-1/4 CERAMIC PLUNGER 08 412 033 3/4		
08 226 254 3.3/8 GLAND FOLLOWER 08 053 200 3.1/2 GLAND FOLLOWER 08 053 209 3.3/4 GLAND FOLLOWER 08 053 288 4" GLAND FOLLOWER 08 053 288 4" GLAND FOLLOWER 16 002 621 4.1/4 GLAND FOLLOWER 16 002 621 4.1/4 GLAND FOLLOWER 18 02 50 244 3" PLUNGER PACKING SET (STYLE 835) 08 215 044 3" PLUNGER PACKING SET (STYLE 835) 10 215 045 3.1/8 PLUNGER PACKING SET (STYLE 835) 10 215 045 3.1/8 PLUNGER PACKING SET (STYLE 835) 10 215 047 3.1/2 PLUNGER PACKING SET (STYLE 835) 10 215 049 3.3/4 PLUNGER PACKING SET (STYLE 835) 10 215 050 4" PLUNGER PACKING SET (STYLE 835) 10 215 050 4" PLUNGER PACKING SET (STYLE 835) 10 215 050 4" PLUNGER PACKING SET (STYLE 835) 10 215 051 4.1/4 CO-HARD PLUNGER 10 2412 029 3.1/2 CO-HARD PLUNGER 10 2412 029 3.1/2 CO-HARD PLUNGER 10 2412 029 3.1/2 CO-HARD PLUNGER 10 2412 030 3.3/4 CO-HARD PLUNGER 10 2412 030 3.3/4 CO-HARD PLUNGER 10 2412 031 3.1/4 CERAMIC PLUNGER 10 2412 047 3" CERAMIC PLUNGER 10 2412 047 3" CERAMIC PLUNGER 10 2412 043 3.1/4 CERAMIC PLUNGER 10 2410 053 3.1/8 CERAMIC PLUNGER 10 2410 053 3.1/8 CERAMIC PLUNGER 10 2410 043 3.1/4 CERAMIC PLUNGER 10 2410 043 3.1/4 CERAMIC PLUNGER 10 2400 423 5.1/8 CERAMIC PLUNGER 10 2410 043 3.1/4 CERAMIC PLUNGER 10 2410 043 3.1/4 CERAMIC PLUNGER 10 2410 05/8 -11 X 4" HEX HD HT CAPSCREW 75510.310 5/8 -11 X 4" HEX NUT 10 2441 027 BAFFLE FLUID 10 2441 027 B		
08.053-290 3-1/2 GLAND FOLLOWER 08.053-289 3-3/4 GLAND FOLLOWER 08.053-289 4" GLAND FOLLOWER 08.053-280 4" GLAND FOLLOWER 16.002-621 4-1/4 GLAND FOLLOWER 08.053-280 3" PLUNGER PACKING SET (STYLE 835) 08-215-044 3" PLUNGER PACKING SET (STYLE 835) 08-215-045 3-1/4 PLUNGER PACKING SET (STYLE 835) 08-215-045 3-1/4 PLUNGER PACKING SET (STYLE 835) 08-215-049 3-3/4 PLUNGER PACKING SET (STYLE 835) 08-215-050 4" PLUNGER PACKING SET (STYLE 835) 08-215-069 3-3/4 PLUNGER PACKING SET (STYLE 835) 08-215-060 4" PLUNGER PACKING SET (STYLE 835) 08-215-060 4" OLARD PLUNGER 08-212-027 3" CO-HARD PLUNGER 08-412-028 3-1/4 CO-HARD PLUNGER 08-412-029 3-1/2 CO-HARD PLUNGER 08-412-030 3-3/4 CO-HARD PLUNGER 08-412-031 4" CO-HARD PLUNGER 08-412-032 4-1/4 CO-HARD PLUNGER 08-412-031 4" CO-HARD PLUNGER 08-412-032 3-1/8 CERAMIC PLUNGER 08-412-033 3/4 CERAMIC PLUNGER 08-412-033 3/4 CERAMIC PL		
08.053.400 3.5/8 GLAND FOLLOWER 08.053.289 3.3/4 GLAND FOLLOWER 08.053.288 4" GLAND FOLLOWER 16.002.621 4.1/4 GLAND FOLLOWER 08.215.044 3" PLUNGER PACKING SET (STYLE 835) 08.215.044 3" PLUNGER PACKING SET (STYLE 835) 08.215.045 3.1/4 PLUNGER PACKING SET (STYLE 835) 08.215.047 3.1/2 PLUNGER PACKING SET (STYLE 835) 08.215.047 3.1/2 PLUNGER PACKING SET (STYLE 835) 08.215.049 3.3/4 PLUNGER PACKING SET (STYLE 835) 08.215.050 4" PLUNGER PACKING SET (STYLE 835) 08.215.050 4" PLUNGER PACKING SET (STYLE 835) 08.215.051 4.1/4 PLUNGER PACKING SET (STYLE 835) 08.215.050 4" CO-HARD PLUNGER 08.412.027 3" CO-HARD PLUNGER 08.412.028 3.1/4 CO-HARD PLUNGER 08.412.029 3.1/2 CO-HARD PLUNGER 08.412.031 4" CO-HARD PLUNGER 08.412.032 4.1/4 CO-HARD PLUNGER 08.412.031 4" CO-HARD PLUNGER 08.412.032 3.1/8 CO-HARD PLUNGER 08.412.033 3.1/4 CERAMIC PLUNGER 08.412.033		
08:053:289 3:3/4 GLAND FOLLOWER 08:053:288 4" GLAND FOLLOWER 16:002:621 4:1/4 GLAND FOLLOWER 08:215:044 3" PLUNGER PACKING SET (STYLE 835) 08:415:050 3:1/8 PLUNGER PACKING SET (STYLE 835) 08:215:044 3" PLUNGER PACKING SET (STYLE 835) 08:215:045 3:1/2 PLUNGER PACKING SET (STYLE 835) 08:215:047 3:1/2 PLUNGER PACKING SET (STYLE 835) 08:215:049 3:3/4 PLUNGER PACKING SET (STYLE 835) 08:215:050 4" PLUNGER PACKING SET (STYLE 835) 08:215:051 4:1/4 PLUNGER PACKING SET (STYLE 835) 08:215:051 4:1/4 PLUNGER PACKING SET (STYLE 835) 08:215:051 4:1/4 PLUNGER PACKING SET (STYLE 835) 08:412:027 3" CO-HARD PLUNGER 08:412:028 3:1/4 CO-HARD PLUNGER 08:412:029 3:1/2 CO-HARD PLUNGER 08:412:030 3:3/4 CO-HARD PLUNGER 08:412:031 4" CO-HARD PLUNGER 08:412:032 4:1/4 CO-HARD PLUNGER 08:412:032 4:1/4 CO-HARD PLUNGER 08:412:033 3:1/8 CERAMIC PLUNGER 08:412:047 "CERAMIC PLUNGER <		· · · · · · · · · · · · · · · · · · ·
08:053:288 4" GLAND FOLLOWER 16:002:621 4:1/4 GLAND FOLLOWER 08:215:044 3" PLUNGER PACKING SET (STYLE 835) 08:415:050 3:1/8 PLUNGER PACKING SET (STYLE 835) 08:215:045 3:1/4 PLUNGER PACKING SET (STYLE 835) 08:215:045 3:1/4 PLUNGER PACKING SET (STYLE 835) 08:215:047 3:1/2 PLUNGER PACKING SET (STYLE 835) 08:215:049 3:3/4 PLUNGER PACKING SET (STYLE 835) 08:215:050 4" PLUNGER PACKING SET (STYLE 835) 08:215:051 4:1/4 PLUNGER PACKING SET (STYLE 835) 08:215:051 4:1/4 PLUNGER PACKING SET (STYLE 835) 08:412:027 3" CO-HARD PLUNGER 08:412:028 3:1/4 CO-HARD PLUNGER 08:412:029 3:1/2 CC-HARD PLUNGER 08:412:029 3:1/8 CERAMIC PLUNGER <td< th=""><th></th><th></th></td<>		
16:002:621 4:1/4 GLAND FOLLOWER 08:215:044 3" PLUNGER PACKING SET (STYLE 835) 08:415:050 3:1/8 PLUNGER PACKING SET (STYLE 835) 08:215:045 3:1/4 PLUNGER PACKING SET (STYLE 835) 16:515:018 3:3/8 PLUNGER PACKING SET (STYLE 835) 08:215:047 3:1/2 PLUNGER PACKING SET (STYLE 835) 08:215:049 3:3/4 PLUNGER PACKING SET (STYLE 835) 08:215:049 3:3/4 PLUNGER PACKING SET (STYLE 835) 08:215:050 4" PLUNGER PACKING SET (STYLE 835) 08:215:051 4:1/4 PLUNGER PACKING SET (STYLE 835) 08:412:027 3" CO-HARD PLUNGER 08:412:028 3:1/4 CO-HARD PLUNGER 08:412:029 3:1/2 CO-HARD PLUNGER 08:412:029 3:1/2 CO-HARD PLUNGER 08:412:029 3:1/2 CO-HARD PLUNGER 08:412:029 3:1/2 CO-HARD PLUNGER 08:412:030 3:3/4 CO-HARD PLUNGER 08:412:031 4".CO-HARD PLUNGER 08:412:032 4:1/4 CO-HARD PLUNGER 08:412:031 4".CO-HARD PLUNGER 08:412:032 4:1/4 CO-HARD PLUNGER 08:412:033 3:1/8 CERAMIC PLUNGER 08:412:047 3':CERAMIC PLUNGER 08:4		
08:215:044 3" PLUNGER PACKING SET (STYLE 835) 08:415:050 3:1/8 PLUNGER PACKING SET (STYLE 835) 08:215:045 3:1/4 PLUNGER PACKING SET (STYLE 835) 08:215:047 3:1/2 PLUNGER PACKING SET (STYLE 835) 08:215:047 3:1/2 PLUNGER PACKING SET (STYLE 835) 08:215:047 3:1/2 PLUNGER PACKING SET (STYLE 835) 08:215:049 3:3/4 PLUNGER PACKING SET (STYLE 835) 08:215:051 4:1/4 PLUNGER PACKING SET (STYLE 835) 08:215:051 4:1/4 PLUNGER PACKING SET (STYLE 835) 08:215:051 4:1/4 PLUNGER PACKING SET (STYLE 835) 08:412:027 3" CO-HARD PLUNGER 08:412:028 3:1/4 CO-HARD PLUNGER 08:412:029 3:1/2 CO-HARD PLUNGER 08:412:030 3:3/4 CO-HARD PLUNGER 08:412:031 4" CO-HARD PLUNGER 08:412:032 4:1/4 CO-HARD PLUNGER 08:412:031 4" CO-HARD PLUNGER 08:412:032 4:1/4 CO-HARD PLUNGER 08:412:033 3:1/4 CERAMIC PLUNGER 08:412:034 3:1/2 CERAMIC PLUNGER 08:412:039 3:8 CERAMIC PLUNGER 08:412:043 3:1/4 CERAMIC PLUNGER <t< th=""><th></th><th></th></t<>		
08-415:050 3-1/8 PLUNGER PACKING SET (STYLE 835) 08-215:045 3-1/4 PLUNGER PACKING SET (STYLE 835) 08-215:045 3-3/8 PLUNGER PACKING SET (STYLE 835) 08-215:049 3-3/4 PLUNGER PACKING SET (STYLE 835) 08-215:049 3-3/4 PLUNGER PACKING SET (STYLE 835) 08-215:050 4" PLUNGER PACKING SET (STYLE 835) 08-215:051 4 1/4 PLUNGER PACKING SET (STYLE 835) 08-412:027 3" CO-HARD PLUNGER 08-412:028 3-1/4 CO-HARD PLUNGER 08-412:029 3-1/2 CO-HARD PLUNGER 08-412:030 3/4 CO-HARD PLUNGER 08-412:031 4" CO-HARD PLUNGER 08-412:032 4-1/4 CO-HARD PLUNGER 08-412:032 4-1/4 CO-HARD PLUNGER 08-412:033 3/4 CCRAMIC PLUNGER 08-412:043 3-1/8 CERAMIC PLUNGER 08-412:094 3/8 CERAMIC PLUNGER 08-412:03 3-1/4 CER		
08-215-045 3-1/4 PLUNGER PACKING SET (STYLE 835) 16-515-018 3-3/8 PLUNGER PACKING SET (STYLE 835) 08-215-047 3-1/2 PLUNGER PACKING SET (STYLE 835) 08-215-049 3-3/4 PLUNGER PACKING SET (STYLE 835) 08-215-050 4" PLUNGER PACKING SET (STYLE 835) 08-215-051 4-1/4 PLUNGER PACKING SET (STYLE 835) 08-412-028 3-1/4 CO-HARD PLUNGER 08-412-029 3-1/2 CO-HARD PLUNGER 08-412-031 4" CO-HARD PLUNGER 08-412-031 4" CO-HARD PLUNGER 08-412-031 4" CO-HARD PLUNGER 08-412-033 3-1/4 CERAMIC PLUNGER 08-412-097 3" CERAMIC PLUNGER 08-412-093 3.3/8 CERAMIC PLUNGER 08		
16:515:018 3:3/8 PLUNGER PACKING SET (STYLE 835) 08:215:047 3:1/2 PLUNGER PACKING SET (STYLE 835) 08:215:049 3:3/8 PLUNGER PACKING SET (STYLE 835) 08:215:050 4" PLUNGER PACKING SET (STYLE 835) 08:215:051 4:1/4 PLUNGER PACKING SET (STYLE 835) 08:215:051 4:1/4 PLUNGER PACKING SET (STYLE 835) 08:412:027 3" CO-HARD PLUNGER 08:412:028 3:1/4 CO-HARD PLUNGER 08:412:029 3:1/2 CO-HARD PLUNGER 08:412:029 3:1/2 CO-HARD PLUNGER 08:412:029 3:1/2 CO-HARD PLUNGER 08:412:029 3:1/2 CO-HARD PLUNGER 08:412:030 3:3/4 CO-HARD PLUNGER 08:412:031 4" CO-HARD PLUNGER 08:412:032 4:1/4 CO-HARD PLUNGER 08:412:031 4" CO-HARD PLUNGER 08:412:032 4:1/4 CO-HARD PLUNGER 08:412:033 3:1/8 CERAMIC PLUNGER 08:412:097 3" CERAMIC PLUNGER 08:412:093 3:1/8 CERAMIC PLUNGER 08:412:093 3:1/3 CERAMIC PLUNGER 08:412:003 1:1/2 CERAMIC PLUNGER 08:412:010 3:1/3 CERAMIC PLUNGER 08:412:02 4:1/4 CERAMIC PLUNGER </th <th>08-215-045</th> <th></th>	08-215-045	
08:215:047 3:1/2 PLUNGER PACKING SET (STYLE 835) 08:215:049 3:3/4 PLUNGER PACKING SET (STYLE 835) 08:215:050 4" PLUNGER PACKING SET (STYLE 835) 08:215:051 4:1/4 PLUNGER PACKING SET (STYLE 835) 08:412:027 3" CO-HARD PLUNGER 08:412:028 3:1/4 CO-HARD PLUNGER 08:412:028 3:1/4 CO-HARD PLUNGER 08:412:029 3:1/2 CO-HARD PLUNGER 08:412:029 3:1/2 CO-HARD PLUNGER 08:412:030 3:3/4 CO-HARD PLUNGER 08:412:030 3:3/4 CO-HARD PLUNGER 08:412:031 4" CO-HARD PLUNGER 08:412:032 4:1/4 CO-HARD PLUNGER 08:412:032 4:1/4 CO-HARD PLUNGER 08:412:037 3" CERAMIC PLUNGER 08:412:039 3:1/8 CERAMIC PLUNGER 08:412:047 3" CERAMIC PLUNGER 08:412:099 3:1/8 CERAMIC PLUNGER 08:412:099 3:1/8 CERAMIC PLUNGER 08:412:099 3:1/8 CERAMIC PLUNGER 08:412:099 3:1/4 CERAMIC PLUNGER 08:412:003 4:1/4 CERAMIC PLUNGER 08:412:003 4:1/4 CERAMIC PLUNGER 08:412:003 1:1/2 CERAMIC PLUNGER 08:412:003 1:1/2 CERAMIC PLUNGER 08:412:01 3:1/4 CERAMIC PLUNGER 08:412:02 4" CERAMIC PLUNGER 08:412:03 4:1/4 CERAMIC PLUNGER 08:410:03 4:1/4 CERAMIC PLUNGER 09:094:08 5/8-11 X 4'' HEX HD HT CAPSCREW 09:094:08 5/8-11 X 4'' HEX HD HT CAPSCREW 09:094:0		
08-215-169 3 5/8 PLUNGER PACKING SET (STYLE 835) 08-215-049 3-3/4 PLUNGER PACKING SET (STYLE 835) 08-215-050 4" PLUNGER PACKING SET (STYLE 835) 08-215-051 4.1/4 PLUNGER PACKING SET (STYLE 835) 08-215-051 4.1/4 PLUNGER PACKING SET (STYLE 835) 08-412-027 3" CO-HARD PLUNGER 08-412-028 3.1/4 CO-HARD PLUNGER 08-412-029 3.1/2 CO-HARD PLUNGER 08-412-030 3.3/4 CO-HARD PLUNGER 08-412-031 3" CO-HARD PLUNGER 08-412-032 3.1/2 CO-HARD PLUNGER 08-412-031 4" CO-HARD PLUNGER 08-412-031 4" CO-HARD PLUNGER 08-412-031 4" CO-HARD PLUNGER 08-412-032 3.1/8 CERAMIC PLUNGER 08-412-037 3" CERAMIC PLUNGER 08-412-038 3.1/4 CERAMIC PLUNGER 08-412-099 3.3/8 CERAMIC PLUNGER 08-412-010 3.1/2 CERAMIC PLUNGER 08-412-101 3.1/4 CERAMIC PLUNGER 08-412-102 4" CERAMIC PLUNGER 08-412-103 4.1/4 CERAMIC PLUNGER 08-412-101 3.3/4 CERAMIC PLUNGER 08-412-102 4" CERAMIC PLUNGER		
08:215:049 3:3/4 PLUNGER PACKING SET (STYLE 835) 08:215:050 4" PLUNGER PACKING SET (STYLE 835) 08:215:051 4:1/4 PLUNGER PACKING SET (STYLE 835) 08:412:027 3" CO-HARD PLUNGER 08:412:028 3:1/4 CO-HARD PLUNGER 08:412:028 3:1/4 CO-HARD PLUNGER 08:412:029 3:1/2 CO-HARD PLUNGER 08:412:029 3:1/2 CO-HARD PLUNGER 08:412:030 3:3/4 CO-HARD PLUNGER 08:412:031 4" CO-HARD PLUNGER 08:412:032 4:1/4 CO-HARD PLUNGER 08:412:031 4" CO-HARD PLUNGER 08:412:032 4:1/4 CO-HARD PLUNGER 08:412:032 4:1/4 CO-HARD PLUNGER 08:412:032 3:1/8 CERAMIC PLUNGER 08:412:037 3" CERAMIC PLUNGER 08:412:039 3:1/8 CERAMIC PLUNGER 08:412:009 3:1/2 CERAMIC PLUNGER 08:412:100 3:1/2 CERAMIC PLUNGER 08:412:101 3:1/4 CERAMIC PLUNGER 08:412:102 4" CERAMIC PLUNGER 08:412:103 4:1/4 CERAMIC PLUNGER 08:412:103 4:1/4 CERAMIC PLUNGER 08:412:103 4:1/4 CERAMIC PLUNGER 08:412:03		
08:215:050 4" PLUNGER PACKING SET (STYLE 835) 08:215:051 4.1/4 PLUNGER PACKING SET (STYLE 835) 08:412:027 3" CO-HARD PLUNGER 08:412:028 3.1/8 CO-HARD PLUNGER 08:412:029 3.1/4 CO-HARD PLUNGER 08:412:029 3.1/2 CO-HARD PLUNGER 08:412:029 3.1/2 CO-HARD PLUNGER 08:412:030 3.3/4 CO-HARD PLUNGER 08:412:031 4" CO-HARD PLUNGER 08:412:032 4.1/4 CO-HARD PLUNGER 08:412:034 4" CO-HARD PLUNGER 08:412:032 4.1/4 CO-HARD PLUNGER 08:412:032 3.1/8 CERAMIC PLUNGER 08:412:097 3" CERAMIC PLUNGER 08:412:098 3.1/8 CERAMIC PLUNGER 08:412:099 3.3/8 CERAMIC PLUNGER 08:412:099 3.3/8 CERAMIC PLUNGER 08:412:009 3.3/4 CERAMIC PLUNGER 08:412:010 3.1/2 CERAMIC PLUNGER 08:412:02 4.1/4 CERAMIC PLUNGER 08:412:010 3.1/4 CERAMIC PLUNGER 08:412:010 3.4/4 CERAMIC PLUNGER 08:412:010 3.4/4 CERAMIC PLUNGER 08:412:010 3.4/4 CERAMIC PLUNGER 08:412:010 3.4/4		
08:215:051 4.1/4 PLUNGER PACKING SET (STYLE 835) 08:412:027 3" CO-HARD PLUNGER 08:412:126 3.1/8 CO-HARD PLUNGER 08:412:028 3.1/4 CO-HARD PLUNGER 08:412:029 3.1/2 CO-HARD PLUNGER 08:412:030 3.3/8 CO-HARD PLUNGER 08:412:031 3.5/8 CO-HARD PLUNGER 08:412:030 3.3/4 CO-HARD PLUNGER 08:412:031 4" CO-HARD PLUNGER 08:412:032 4.1/4 CO-HARD PLUNGER 08:412:033 1.3/8 CERAMIC PLUNGER 08:412:099 3.3/8 CERAMIC PLUNGER 08:412:009 3.3/8 CERAMIC PLUNGER 08:412:00 3.1/2 CERAMIC PLUNGER 08:412:101 3.3/4 CERAMIC PLUNGER 08:412:102 4" CERAMIC PLUNGER 08:412:103 4.1/4 CERAMIC PLUNGER 08:412:103 4.1/4 CERAMIC PLUNGER 08:412:103 1.1/4 CERAMIC PLUNGER 08:412:103 5/8 -11 HEAVY </th <th></th> <th></th>		
08.412.027 3" CO-HARD PLUNGER 08.412.126 3.1/8 CO-HARD PLUNGER 08.412.028 3.1/4 CO-HARD PLUNGER 08.412.029 3.1/2 CO-HARD PLUNGER 08.412.029 3.1/2 CO-HARD PLUNGER 08.412.030 3.3/8 CO-HARD PLUNGER 08.412.031 4" CO-HARD PLUNGER 08.412.031 4" CO-HARD PLUNGER 08.412.032 4.1/4 CO-HARD PLUNGER 08.412.031 4" CO-HARD PLUNGER 08.412.032 4.1/4 CO-HARD PLUNGER 08.412.032 4.1/4 CO-HARD PLUNGER 08.412.032 4.1/4 CO-HARD PLUNGER 08.412.097 3" CERAMIC PLUNGER 08.412.098 3.1/4 CERAMIC PLUNGER 08.412.099 3./8 CERAMIC PLUNGER 08.412.099 3./9 CERAMIC PLUNGER 08.412.100 3.1/2 CERAMIC PLUNGER 08.412.102 4" CERAMIC PLUNGER 08.412.103 4.1/4 CERAMIC PLUNGER 08.412.103 4.1/4 CERAMIC PLUNGER 08.412.103 4.1/4 CERAMIC PLUNGER 08.412.103 4.1/4 CERAMIC PLUNGER 08.412.103 5/8 -11 X 4" HEX HD HT CAPSCREW 75.510.310 5/8 -11 HEAVY STL HEX NUT		· · ·
08 412 028 3.1/4 CO-HARD PLUNGER 08 412 029 3.1/2 CO-HARD PLUNGER 08 412 029 3.1/2 CO-HARD PLUNGER 08 412 030 3.3/4 CO-HARD PLUNGER 08 412 030 3.3/4 CO-HARD PLUNGER 08 412 031 4" CO-HARD PLUNGER 08 412 032 4.1/4 CO-HARD PLUNGER 08 412 097 3" CERAMIC PLUNGER 08 412 098 3.1/4 CERAMIC PLUNGER 08 412 099 3.3/8 CERAMIC PLUNGER 08 412 099 3.3/8 CERAMIC PLUNGER 08 412 099 3.3/8 CERAMIC PLUNGER 08 412 009 3.1/2 CERAMIC PLUNGER 08 412 009 3.1/2 CERAMIC PLUNGER 08 412 009 3.1/2 CERAMIC PLUNGER 08 412 00 3.1/2 CERAMIC PLUNGER 08 412 101 3.3/4 CERAMIC PLUNGER 08 412 101 3.3/4 CERAMIC PLUNGER 08 412 102 4" CERAMIC PLUNGER 08 412 103 4.1/4 CERAMIC PLUNGER 08 412 103 4.1/4 CERAMIC PLUNGER 10 4.115 1/8 HYD. GREASE FITTING ** 08 523 005 1/4 M.P.T. X 1/8 F.P.T. X 4" SMLS. GREASE NIPPLE 08 425-008 PAWL, GLAND 75 634 368 5/8-11 X 4" HEX HD HT CAPSCREW 75 510 310 5/8-11 HEAVY STL HEX NUT 08 441 027 BAFFLE, FLUID 08 441 027 BAFFLE, FLUID 08 441 027 BAFFLE, FLUID 08 441 027 BAFFLE, FLUID 08 441 027 CLAMP, FLUID BAFFLE 08 496 269 VALVE ASSEMBLY COMPLETE (INCLS. ITEMS 30 THRU 35) 10 4.146 089 VALVE SPRING (INCONEL) 08 416 089 VALVE SPRING (INCONEL) 08 416 089 VALVE SPRING (INCONEL) 08 416 078 VALVE SLEEVE (S.S.) 08 416 078 VALVE DISC (DELRIN)	08-412-027	3" CO-HARD PLUNGER
08.412.169 3-3/8 CO-HARD PLUNGER 08.412.029 3-1/2 CO-HARD PLUNGER 08.412.030 3-3/4 CO-HARD PLUNGER 08.412.031 4" CO-HARD PLUNGER 08.412.032 4-1/4 CO-HARD PLUNGER 08.412.031 4" CO-HARD PLUNGER 08.412.032 4-1/4 CO-HARD PLUNGER 08.412.097 3" CERAMIC PLUNGER 08.400.425 3-1/8 CERAMIC PLUNGER 08.412.098 3-1/4 CERAMIC PLUNGER 08.412.099 3/8 CERAMIC PLUNGER 08.412.099 3/8 CERAMIC PLUNGER 08.412.099 3/8 CERAMIC PLUNGER 08.412.100 3-1/2 CERAMIC PLUNGER 08.412.101 3-3/4 CERAMIC PLUNGER 08.412.102 4" CERAMIC PLUNGER 08.412.103 4-1/4 CERAMIC PLUNGER 08.412.010 4-1/4 CERAMIC PLUNGER 08.412.103 4-1/4 CERAMIC PLUNGER 08.412.103 1/4 M.P.T. X 1/8 F.P.T. X 4" SMLS. GREA	08-412-126	3-1/8 CO-HARD PLUNGER
08-412-029 3-1/2 CO-HARD PLUNGER 08-412-136 3-5/8 CO-HARD PLUNGER 08-412-030 3-3/4 CO-HARD PLUNGER 08-412-031 4" CO-HARD PLUNGER 08-412-032 4-1/4 CO-HARD PLUNGER 08-412-032 4-1/4 CO-HARD PLUNGER 08-412-037 3" CERAMIC PLUNGER 08-400-425 3-1/8 CERAMIC PLUNGER 08-412-098 3-1/4 CERAMIC PLUNGER 08-412-099 3-3/8 CERAMIC PLUNGER 08-412-099 3-3/8 CERAMIC PLUNGER 08-412-100 3-1/2 CERAMIC PLUNGER 08-412-101 3-3/4 CERAMIC PLUNGER 08-412-102 4" CERAMIC PLUNGER 08-412-103 4-1/4 CERAMIC PLUNGER 08-412-103 A-1/4 CERAMIC PLUNGER 08-412-103 A-1/4 CERAMIC PLUNGER 08-425-008 PAWL, GLAND	08-412-028	3-1/4 CO-HARD PLUNGER
08-412-136 3-5/8 CO-HARD PLUNGER 08-412-030 3-3/4 CO-HARD PLUNGER 08-412-031 4" CO-HARD PLUNGER 08-412-032 4-1/4 CO-HARD PLUNGER 08-412-097 3" CERAMIC PLUNGER 08-400-425 3-1/8 CERAMIC PLUNGER 08-400-425 3-1/8 CERAMIC PLUNGER 08-412-098 3-1/4 CERAMIC PLUNGER 08-412-099 3-3/8 CERAMIC PLUNGER 08-412-099 3-1/2 CERAMIC PLUNGER 08-412-100 3-1/2 CERAMIC PLUNGER 08-400-426 3-5/8 CERAMIC PLUNGER 08-412-101 3-3/4 CERAMIC PLUNGER 08-412-102 4" CERAMIC PLUNGER 08-412-103 4-1/4 CERAMIC PLUNGER 08-412-104 4" CERAMIC PLUNGER 08-412-103 4-1/4 CERAMIC PLUNGER 08-412-103 4-1/4 CERAMIC PLUNGER 08-412-103 4-1/4 CERAMIC PLUNGER 08-412-103 4-1/4 CERAMIC PLUNGER 08-412-104 4" CERAMIC PLUNGER 08-412-105 1/4 M.P.T. X 1/8 F.P.T. X 4" SMLS. GREASE NIPPLE 08-425-008 PAWL, GLAND 75-510-310 5/8-11 X 4" HEX HD HT CAPSCREW 75-510-310 5/8-11 X 4	08-412-169	3-3/8 CO-HARD PLUNGER
08-412-030 3-3/4 CO-HARD PLUNGER 08-412-031 4" CO-HARD PLUNGER 08-412-032 4-1/4 CO-HARD PLUNGER 08-412-032 4-1/4 CO-HARD PLUNGER 08-412-097 3" CERAMIC PLUNGER 08-412-097 3" CERAMIC PLUNGER 08-412-098 3-1/8 CERAMIC PLUNGER 08-412-099 3-3/8 CERAMIC PLUNGER 08-412-099 3-3/8 CERAMIC PLUNGER 08-412-100 3-1/2 CERAMIC PLUNGER 08-400-426 3-5/8 CERAMIC PLUNGER 08-412-101 3-3/4 CERAMIC PLUNGER 08-412-102 4" CERAMIC PLUNGER 08-412-102 4" CERAMIC PLUNGER 08-412-103 4-1/4 CERAMIC PLUNGER 08-412-104 4" CERAMIC PLUNGER 08-412-105 1/8 HYD. GREASE FITTING ** 08-523 005 1/4 M.P.T. X 1/8 F.P.T. X 4" SMLS. GREASE NIPPLE 08-62008 PAWL, GLAND 75-510-310 5/8-11 X 4" HEX HD HT CAPSCREW 75-510-310 5/8-11 X 4" HEX NUT 08-441-027 BAFFLE, FLUID 08-441-027 BAFFLE, FLUID 08-441-027 BAFFLE, FLUID BAFFLE 08-446-269 VALVE ASSEMBLY COMPLETE (INCL	08-412-029	3-1/2 CO-HARD PLUNGER
08-412-031 4" CO-HARD PLUNGER 08-412-032 4-1/4 CO-HARD PLUNGER 08-412-097 3" CERAMIC PLUNGER 08-400-425 3-1/8 CERAMIC PLUNGER 08-412-098 3-1/4 CERAMIC PLUNGER 08-412-099 3-3/8 CERAMIC PLUNGER 08-412-099 3-3/8 CERAMIC PLUNGER 08-412-100 3-1/2 CERAMIC PLUNGER 08-412-101 3-3/4 CERAMIC PLUNGER 08-412-102 4" CERAMIC PLUNGER 08-412-102 4" CERAMIC PLUNGER 08-412-102 4" CERAMIC PLUNGER 08-412-103 4-1/4 CERAMIC PLUNGER 08-412-104 4" CERAMIC PLUNGER 08-412-105 1/8 HYD. GREASE FITTING ** 08-523 005 1/4 M.P.T. X 1/8 F.P.T. X 4" SMLS. GREASE NIPPLE 08-425-008 PAWL, GLAND 75-510-310 5/8-11 HEAVY STL HEX NUT 08-441-027 BAFFLE, FLUID 08-441-026 ROD, PLUNGER EXTENSION 99-094-087 CLAMP, FLUID BAFFLE </th <th>08-412-136</th> <th>3-5/8 CO-HARD PLUNGER</th>	08-412-136	3-5/8 CO-HARD PLUNGER
08-412-032 4-1/4 CO-HARD PLUNGER 08-412-097 3" CERAMIC PLUNGER 08-400-425 3-1/8 CERAMIC PLUNGER 08-412-098 3-1/4 CERAMIC PLUNGER 08-412-099 3-3/8 CERAMIC PLUNGER 08-412-099 3-3/8 CERAMIC PLUNGER 08-412-100 3-1/2 CERAMIC PLUNGER 08-412-101 3-3/4 CERAMIC PLUNGER 08-412-102 4" CERAMIC PLUNGER 08-412-102 4" CERAMIC PLUNGER 08-412-103 4-1/4 CERAMIC PLUNGER 08-412-004 FD.T.X 1/8 F.P.T. X 4" SMLS. GREASE NIPPLE 08-523 005 1/4 M.P.T. X 1/8 F.P.T. X 4" SMLS. GREASE NIPPLE 08-425-008 PAWL, GLAND 75-510-310 5/8-11 X 4" HEX HD HT CAPSCREW 75-510-310 5/8-11 HEAVY STL HEX NUT 08-441-027 BAFFLE, FLUID 08-441-026 </th <th>08-412-030</th> <th>3-3/4 CO-HARD PLUNGER</th>	08-412-030	3-3/4 CO-HARD PLUNGER
08-412.097 3" CERAMIC PLUNGER 08-400-425 3-1/8 CERAMIC PLUNGER 08-412-098 3-1/4 CERAMIC PLUNGER 08-412-099 3-3/8 CERAMIC PLUNGER 08-412-00 3-1/2 CERAMIC PLUNGER 08-412-100 3-1/2 CERAMIC PLUNGER 08-412-101 3-3/4 CERAMIC PLUNGER 08-412-102 4" CERAMIC PLUNGER 08-412-103 4-1/4 CERAMIC PLUNGER 08-523 005 1/4 M.P.T. X 1/8 F.P.T. X 4" SMLS. GREASE NIPPLE 08-425-008 PAWL, GLAND 75-634-368 5/811 X 4" HEX HD HT CAPSCREW 75-510-310 5/811 HEAVY STL HEX NUT 08-441-026 ROD, PLUNGER EXTENSION 99-094-087 CLAMP, FLUID BAFFLE 08-496-269 <t< th=""><th>08-412-031</th><th>4" CO-HARD PLUNGER</th></t<>	08-412-031	4" CO-HARD PLUNGER
08-400-425 3-1/8 CERAMIC PLUNGER 08-412-098 3-1/4 CERAMIC PLUNGER 08-412-099 3-3/8 CERAMIC PLUNGER 08-412-100 3-1/2 CERAMIC PLUNGER 08-400-426 3-5/8 CERAMIC PLUNGER 08-412-101 3-3/4 CERAMIC PLUNGER 08-412-102 4" CERAMIC PLUNGER 08-412-103 4-1/4 CERAMIC PLUNGER 08-523 005 1/4 M.P.T. X 1/8 F.P.T. X 4" SMLS. GREASE NIPPLE 08-425-008 PAWL, GLAND 75-634-368 5/811 X 4" HEX HD HT CAPSCREW 75-510-310 5/811 HEAVY STL HEX NUT 08-441-027 BAFFLE, FLUID 08-441-026 ROD, PLUNGER EXTENSION 99-094-087 CLAMP, FLUID BAFFLE 08-496-269 VALVE ASSEMBLY COMPLETE (INCLS. ITEMS 30 THRU 35)	08-412-032	4-1/4 CO-HARD PLUNGER
08-412-098 3-1/4 CERAMIC PLUNGER 08-412-099 3 3/8 CERAMIC PLUNGER 08-412-100 3-1/2 CERAMIC PLUNGER 08-400-426 3-5/8 CERAMIC PLUNGER 08-400-426 3-5/8 CERAMIC PLUNGER 08-412-101 3-3/4 CERAMIC PLUNGER 08-412-102 4" CERAMIC PLUNGER 08-412-103 4-1/4 CERAMIC PLUNGER 08-412-103 1/4 M.P.T. X 1/8 F.P.T. X 4" SMLS. GREASE NIPPLE 08-425-008 PAWL, GLAND 75-634-368 5/811 X 4" HEX HD HT CAPSCREW 75-510-310 5/811 HEAVY STL HEX NUT 08-441-027 BAFFLE, FLUID 08-441-026 ROD, PLUNGER EXTENSION 99-094-087 CLAMP, FLUID BAFFLE 08-496-269 VALVE ASSEMBLY COMPLETE (INCLS. ITEMS 30 THRU 35) 08-422-021 1/213 X 2-1/2 NYLOK CAPSCREW (MONEL)	08-412-097	3" CERAMIC PLUNGER
08-412-099 3 3/8 CERAMIC PLUNGER 08-412-100 3-1/2 CERAMIC PLUNGER 08-400-426 3-5/8 CERAMIC PLUNGER 08-412-101 3-3/4 CERAMIC PLUNGER 08-412-102 4" CERAMIC PLUNGER 08-412-103 4-1/4 CERAMIC PLUNGER 08-523 005 1/4 M.P.T. X 1/8 F.P.T. X 4" SMLS. GREASE NIPPLE 08-523 005 1/4 M.P.T. X 1/8 F.P.T. X 4" SMLS. GREASE NIPPLE 08-425-008 PAWL, GLAND 75-634-368 5/811 X 4" HEX HD HT CAPSCREW 75-510-310 5/811 HEAVY STL HEX NUT 08-441-027 BAFFLE, FLUID 08-441-026 ROD, PLUNGER EXTENSION 99-094-087 CLAMP, FLUID BAFFLE 08-496-269 VALVE ASSEMBLY COMPLETE (INCLS. ITEMS 30 THRU 35) 08-422-021 1/213 X 2-1/2 NYLOK CAPSCREW (MONEL) 08-416-091 VALVE GUARD	08-400-425	3-1/8 CERAMIC PLUNGER
08-412-100 3-1/2 CERAMIC PLUNGER 08-400-426 3-5/8 CERAMIC PLUNGER 08-412-101 3-3/4 CERAMIC PLUNGER 08-412-102 4" CERAMIC PLUNGER 08-412-103 4-1/4 CERAMIC PLUNGER 08-523 005 1/4 M.P.T. X 1/8 F.P.T. X 4" SMLS. GREASE NIPPLE 08-425-008 PAWL, GLAND 75-634-368 5/811 X 4" HEX HD HT CAPSCREW 75-510-310 5/811 HEAVY STL HEX NUT 08-441-026 ROD, PLUNGER EXTENSION 99-094-087 CLAMP, FLUID BAFFLE 08-496-269 VALVE ASSEMBLY COMPLETE (INCLS. ITEMS 30 THRU 35) 08-422-021 1/213 X 2-1/2 NYLOK CAPSCREW (MONEL) 08-416-091 VALVE GUARD (S.S.) 08-416-093 VALVE SPRING (INCONEL) 08-416-078 VALVE DISC (DELRIN) <th>08-412-098</th> <th></th>	08-412-098	
08-400-426 3-5/8 CERAMIC PLUNGER 08-412-101 3-3/4 CERAMIC PLUNGER 08-412-102 4" CERAMIC PLUNGER 08-412-103 4-1/4 CERAMIC PLUNGER 08-523 005 1/4 M.P.T. X 1/8 F.P.T. X 4" SMLS. GREASE NIPPLE 08-523 005 1/4 M.P.T. X 1/8 F.P.T. X 4" SMLS. GREASE NIPPLE 08-425-008 PAWL, GLAND 75-634-368 5/811 X 4" HEX HD HT CAPSCREW 75-510-310 5/811 HEAVY STL HEX NUT 08-441-027 BAFFLE, FLUID 08-441-026 ROD, PLUNGER EXTENSION 99-094-087 CLAMP, FLUID BAFFLE 08-496-269 VALVE ASSEMBLY COMPLETE (INCLS. ITEMS 30 THRU 35) 08-422-021 1/213 X 2-1/2 NYLOK CAPSCREW (MONEL) 08-416-091 VALVE GUARD (S.S.) 08-416-093 VALVE SPRING (INCONEL) 08-416-078 VALVE DISC (DELRIN)	08-412-099	3 3/8 CERAMIC PLUNGER
08-412-101 3-3/4 CERAMIC PLUNGER 1 08-412-102 4" CERAMIC PLUNGER 1 08-412-103 4-1/4 CERAMIC PLUNGER 1 08-412-103 4-1/4 CERAMIC PLUNGER 1 64-016-115 1/8 HYD. GREASE FITTING ** 1 08-523 005 1/4 M.P.T. X 1/8 F.P.T. X 4" SMLS. GREASE NIPPLE 0 08-425-008 PAWL, GLAND 75-634-368 5/811 X 4" HEX HD HT CAPSCREW 75-510-310 5/811 HEAVY STL HEX NUT 08-441-027 0AFFLE, FLUID 08-441-026 ROD, PLUNGER EXTENSION 99-094-087 CLAMP, FLUID BAFFLE 08-496-269 VALVE ASSEMBLY COMPLETE (INCLS. ITEMS 30 THRU 35) 08-422-021 1/213 X 2-1/2 NYLOK CAPSCREW (MONEL) 08-416-091 VALVE GUARD (S.S.) 08-416-053 VALVE SPRING (INCONEL) 08-416-078 VALVE DISC (DELRIN) 08-416-078 VALVE DISC (DELRIN)	08-412-100	3-1/2 CERAMIC PLUNGER
08-412-102 4" CERAMIC PLUNGER 1 08-412-103 4-1/4 CERAMIC PLUNGER 1 64-016-115 1/8 HYD. GREASE FITTING ** 1 08-523 005 1/4 M.P.T. X 1/8 F.P.T. X 4" SMLS. GREASE NIPPLE 08-523 005 08-425-008 PAWL, GLAND 75-634-368 5/811 X 4" HEX HD HT CAPSCREW 75-510-310 5/811 X 4" HEX HD HT CAPSCREW 75-510-310 5/811 HEAVY STL HEX NUT 08-441-027 BAFFLE, FLUID 08-441-026 ROD, PLUNGER EXTENSION 99-094-087 CLAMP, FLUID BAFFLE 08-496-269 VALVE ASSEMBLY COMPLETE (INCLS. ITEMS 30 THRU 35) 08-422-021 1/213 X 2-1/2 NYLOK CAPSCREW (MONEL) 08-416-091 VALVE GUARD (S.S.) 08-416-091 VALVE SPRING (INCONEL) 08-416-053 VALVE SLEEVE (S.S.) 08-416-078 VALVE DISC (DELRIN) 1	08-400-426	
08-412-103 4-1/4 CERAMIC PLUNGER 64-016-115 1/8 HYD. GREASE FITTING ** 08-523 005 1/4 M.P.T. X 1/8 F.P.T. X 4" SMLS. GREASE NIPPLE 08-425-008 PAWL, GLAND 75-634-368 5/811 X 4" HEX HD HT CAPSCREW 75-510-310 5/811 HEAVY STL HEX NUT 08-441-027 BAFFLE, FLUID 08-441-026 ROD, PLUNGER EXTENSION 99-094-087 CLAMP, FLUID BAFFLE 08-496-269 VALVE ASSEMBLY COMPLETE (INCLS. ITEMS 30 THRU 35) 08-422-021 1/213 X 2-1/2 NYLOK CAPSCREW (MONEL) 08-416-091 VALVE GUARD (S.S.) 08-416-053 VALVE SPRING (INCONEL) 08-416-078 VALVE DISC (DELRIN)		
64-016-115 1/8 HYD. GREASE FITTING ** 08 523 005 1/4 M.P.T. X 1/8 F.P.T. X 4" SMLS. GREASE NIPPLE 08-425-008 PAWL, GLAND 75-634-368 5/811 X 4" HEX HD HT CAPSCREW 75-510-310 5/811 HEAVY STL HEX NUT 08-441-027 BAFFLE, FLUID 08-441-026 ROD, PLUNGER EXTENSION 99-094-087 CLAMP, FLUID BAFFLE 08-496-269 VALVE ASSEMBLY COMPLETE (INCLS. ITEMS 30 THRU 35) 08-422-021 1/213 X 2-1/2 NYLOK CAPSCREW (MONEL) 08-416-091 VALVE GUARD (S.S.) 08-416-053 VALVE SPRING (INCONEL) 08-416-078 VALVE DISC (DELRIN)		
08-523 005 1/4 M.P.T. X 1/8 F.P.T. X 4" SMLS. GREASE NIPPLE 08-425-008 PAWL, GLAND 75-634-368 5/811 X 4" HEX HD HT CAPSCREW 75-510-310 5/811 HEAVY STL HEX NUT 08-441-027 BAFFLE, FLUID 08-441-026 ROD, PLUNGER EXTENSION 99-094-087 CLAMP, FLUID BAFFLE 08-496-269 VALVE ASSEMBLY COMPLETE (INCLS. ITEMS 30 THRU 35) 08-422-021 1/213 X 2-1/2 NYLOK CAPSCREW (MONEL) 08-416-091 VALVE GUARD (S.S.) 08-416-053 VALVE SPRING (INCONEL) 08-416-078 VALVE DISC (DELRIN)		
08-425-008 PAWL, GLAND 75-634-368 5/811 X 4" HEX HD HT CAPSCREW 75-510-310 5/811 HEAVY STL HEX NUT 08-441-027 BAFFLE, FLUID 08-441-026 ROD, PLUNGER EXTENSION 99-094-087 CLAMP, FLUID BAFFLE 08-496-269 VALVE ASSEMBLY COMPLETE (INCLS. ITEMS 30 THRU 35) 08-422-021 1/213 X 2-1/2 NYLOK CAPSCREW (MONEL) 08-416-091 VALVE GUARD (S.S.) 08-416-053 VALVE SPRING (INCONEL) 08-416-078 VALVE DISC (DELRIN)		
75-634-368 5/811 X 4" HEX HD HT CAPSCREW 75-510-310 5/811 HEAVY STL HEX NUT 08-441-027 BAFFLE, FLUID 08-441-026 ROD, PLUNGER EXTENSION 99-094-087 CLAMP, FLUID BAFFLE 08-496-269 VALVE ASSEMBLY COMPLETE (INCLS. ITEMS 30 THRU 35) 08-422-021 1/213 X 2-1/2 NYLOK CAPSCREW (MONEL) 08-416-091 VALVE GUARD (S.S.) 08-416-053 VALVE SPRING (INCONEL) 08-416-078 VALVE DISC (DELRIN)		
75-510-310 5/8-11 HEAVY STL HEX NUT 08-441-027 BAFFLE, FLUID 08-441-026 ROD, PLUNGER EXTENSION 99-094-087 CLAMP, FLUID BAFFLE 08-496-269 VALVE ASSEMBLY COMPLETE (INCLS. ITEMS 30 THRU 35) 08-422-021 1/2-13 X 2-1/2 NYLOK CAPSCREW (MONEL) 08-416-091 VALVE GUARD (S.S.) 08-416-053 VALVE SPRING (INCONEL) 08-416-078 VALVE DISC (DELRIN)		
08-441-027 BAFFLE, FLUID 08-441-026 ROD, PLUNGER EXTENSION 99-094-087 CLAMP, FLUID BAFFLE 08-496-269 VALVE ASSEMBLY COMPLETE (INCLS. ITEMS 30 THRU 35) 08-422-021 1/2-13 X 2-1/2 NYLOK CAPSCREW (MONEL) 08-416-091 VALVE GUARD (S.S.) 08-416-053 VALVE SPRING (INCONEL) 08-416-078 VALVE SLEEVE (S.S.)		
08-441-026 ROD, PLUNGER EXTENSION 99-094-087 CLAMP, FLUID BAFFLE 08-496-269 VALVE ASSEMBLY COMPLETE (INCLS. ITEMS 30 THRU 35) 08-422-021 1/2-13 X 2-1/2 NYLOK CAPSCREW (MONEL) 08-416-091 VALVE GUARD (S.S.) 08-416-053 VALVE SPRING (INCONEL) 08-416-078 VALVE SLEEVE (S.S.)		
99-094-087 CLAMP, FLUID BAFFLE 08-496-269 VALVE ASSEMBLY COMPLETE (INCLS. ITEMS 30 THRU 35) 08-422-021 1/2-13 X 2-1/2 NYLOK CAPSCREW (MONEL) 08-416-091 VALVE GUARD (S.S.) 08-416-089 VALVE SPRING (INCONEL) 08-416-053 VALVE SLEEVE (S.S.) 08-416-078 VALVE DISC (DELRIN)		
08-496-269 VALVE ASSEMBLY COMPLETE (INCLS. ITEMS 30 THRU 35) 08-422-021 1/2-13 X 2-1/2 NYLOK CAPSCREW (MONEL) 08-416-091 VALVE GUARD (S.S.) 08-416-089 VALVE SPRING (INCONEL) 08-416-053 VALVE SLEEVE (S.S.) 08-416-078 VALVE DISC (DELRIN)		
08-422-021 1/2-13 X 2-1/2 NYLOK CAPSCREW (MONEL) 08-416-091 VALVE GUARD (S.S.) 08-416-089 VALVE SPRING (INCONEL) 08-416-053 VALVE SLEEVE (S.S.) 08-416-078 VALVE DISC (DELRIN)		
08-416-091 VALVE GUARD (S.S.) 08-416-089 VALVE SPRING (INCONEL) 08-416-053 VALVE SLEEVE (S.S.) 08-416-078 VALVE DISC (DELRIN)	I	
08-416-089 VALVE SPRING (INCONEL) 08-416-053 VALVE SLEEVE (S.S.) 08-416-078 VALVE DISC (DELRIN)		
08-416-053 VALVE SLEEVE (S.S.) 08-416-078 VALVE DISC (DELRIN)		
08-416-078 VALVE DISC (DELRIN)		
00-722-030 VALVE SEAT (3.3.7	1	
	00.422.000	VALVE SEAT (0.0.)

* FLUID END STUDDED INCLUDES ITEMS 3 THRU 10. ** NOT REQUIRED WHEN LUBRICATOR IS FURNISHED.

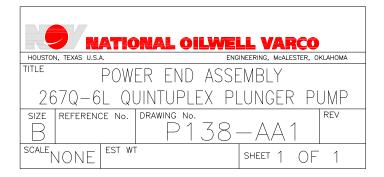
NATIONAL OILWELL VARCO					
HOUSTON, TEXAS U.S.A.	ENGINEERING, MCALESTER, OKLAHOMA				
FLUI	D END ASSEMBLY				
267Q-6L QL	JINTUPLEX PLUNGER PUMP				
SIZE REFERENCE No.	DRAWING No. REV				
В	P140-AA1				
SCALE NONE EST WT	SHEET 1 OF 1				

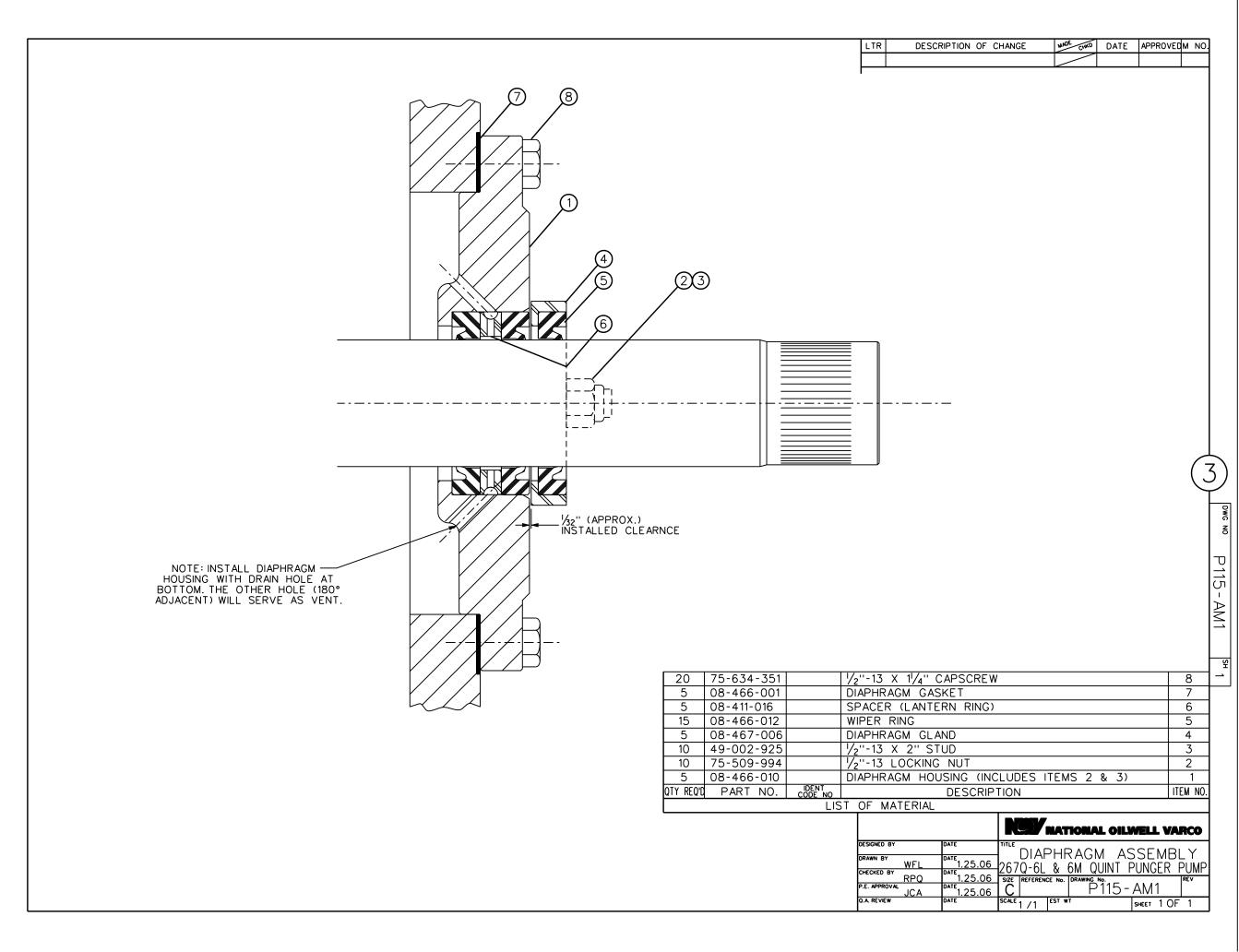


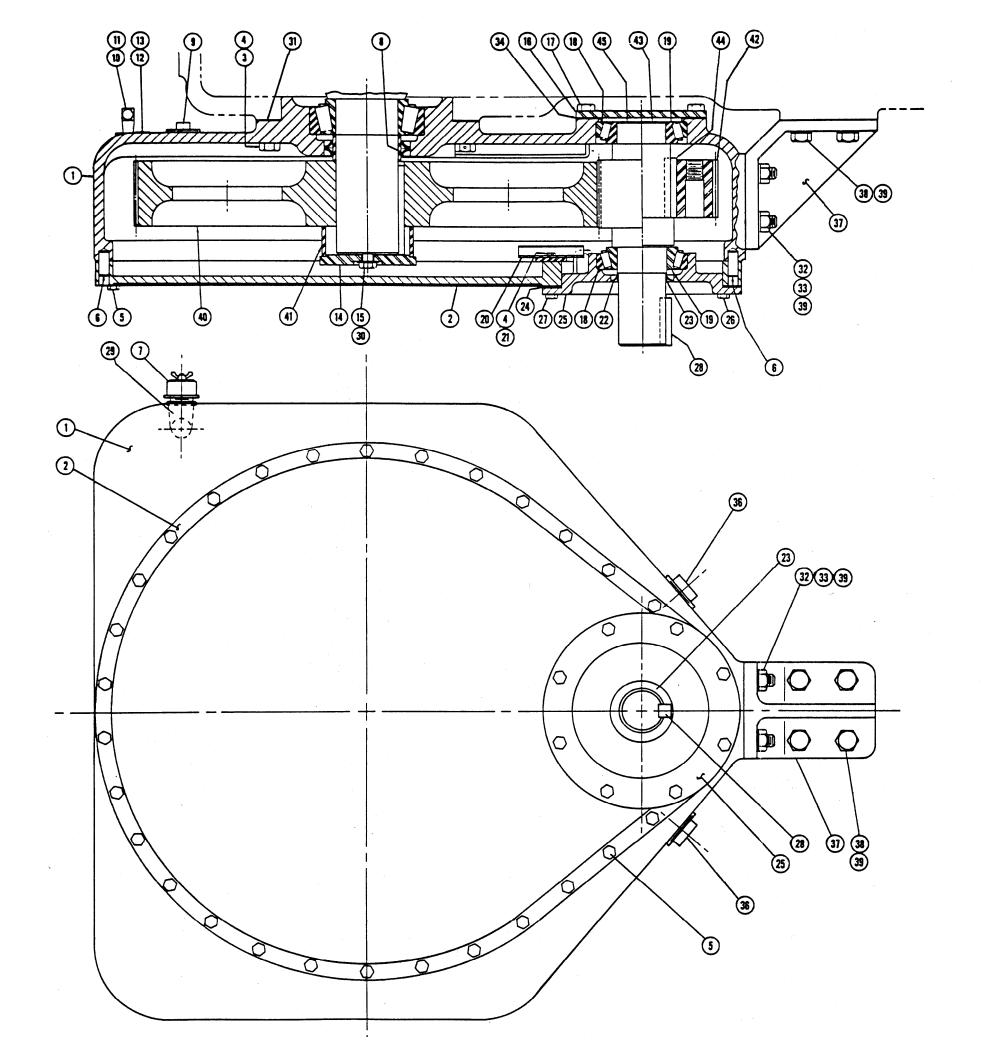


TEL	0001-		BILL OF MATERIAL
TEM	REQ'D.	COMM. NO, 08-727-034	DESCRIPTION
2	3		FRAME END - L/CRADLE STUDS
3	Ĩ	86-486-116	PIPE PLUG - 2
ŭ	l i	86-486-112	PIPE PLUG - I-1/2
5		86-428-010	NIPPLE - 1-1/2 SCH. 80 X 3 LG.
6	2	08-727-005	BREATHER
7	2	08-727-006	FRAME DOOR - TOP & REAR
8	32	75-634-349	GASKET - FRAME DOOR
9	3	08-727-038	CAPSCREWS - 1/2 X I LG. HEX. HD.
10	6	45-143-105	OIL SCRAPER
11	0	59-800-016	CAPSCREW - 3/8 - 16 x 3/4 LG. HEX. HD. DR. HD.
12	-	29-900-016	16 GA. ANNEALED. ST WIRE
13	5	08-447-011	CONVECTING DOD IN /DUGUNA
14	10		CONNECTING ROD W/BUSHING
15	10	08-247-009	BOLT - 3/4 - 16
16	10	75-313-111 75-102-005	NUT - 3/4 - 16 N.F. SLOTTED
17		08-727-042	
18	5	08-017-130	COVER - CRADLE (STEEL)
19	5		BUSHING - CROSSHEAD PIN
20	i	08-444-002	BEARING - CRANKPIN (2-HALVES)
21	4	75-632-012	OIL SPECIFICATION PLATE
22	4		DRIVE SCREWS - #2 x 1/4 LG.
23	5	86-543-112 08-804-032	TEE 1-1/2
24	10	75-660-003	
25	5	08-017-706	RETAINER RING
26	20	75-634-351	CROSSHEAD PIN
27	5	08-466-001	CAPSCREWS - 1/2 - 13 X 1-1/4 LG. HEX. HD.
28	I	08-727-008	GASKET ~ 1/16 THK. DIAPHRAGM
29	3		SHAFT COVER
30	2	75-634-354	CAPSCREW 1/2 - 13 x 1-3/4 LG. HEX. HD.
31	2	68-630-665 65-010-542	OIL SEAL
32	2		BEARING CONE
33	2	65-013-235 08-802-003	BEARING CUP
34	2	08-751-000	BEARING HOUSING
35	16	75-634-400	SHIMS - BEARING HOUSING
36	2	75-670-175	
37	2	65-102-252	RETAINER RING - BEARING BEARING - INTERMEDIATE
38		08-742-002	CRANKSHAFT
39	3	75-635-625	CAPSCREW - 1/2 - 13 x I LG. SKT. HD.
40	2	08-802-031	WEAR RING
41	1	45-123-314	KEY - 3/4 x 1 x 6-1/2 LG.
42	i l	75-555-067	ROLL PIN
13	5	08-412-170	PLATE CROSSHEAD BAFFLE
44	10		CAPSCREW 1/2-13 × 3/4 LG. SOCKET HD. LG. LOCK
45	I.	86-061-025	
16			BUSHING 1-1/2 X 1/2
		86-342-104	STREET ELBOW 1/2
17		64-661-271	SWITCH - OIL SAFETY
48	3	08-800-283	PIN
19	3	99-000-525	MAGNET
50	ĩ	08-727-043	COVER - CRADLE (PLEXIGLASS)
51			
a t		45-805-422	PLATE - CAUTION
52	1 1	10-300-240	PLATE - LUBE

* OPTIONAL



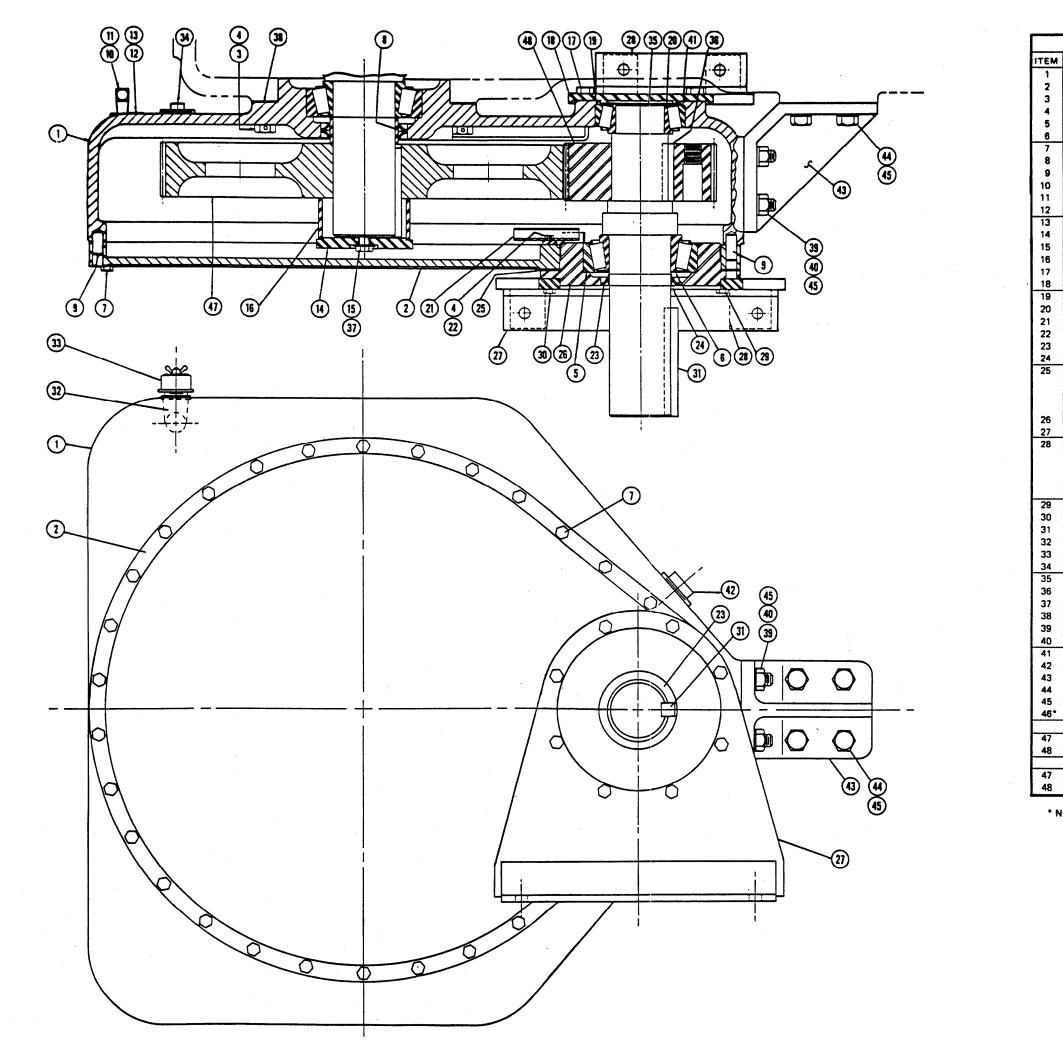




	,	-	BILL OF MATERIAL			
ITEM	REQ'D	COMM NO	DESCRIPTION			
1	1	06-802-049	GEAR CASE ASSY. (INCLS. ITEMS 2, 5, 6, 32 & 33)			
2 3	1	45-802-609	COVER, GEAR CASE			
4	o .	59-800-016	7/8-9 X 2-1/2 DRLD HEX HD HT CAPSCREW 16 GA ANNEALED STL WIRE			
5	28	75-635-043	1/2-13 X 2-1/4 HEX HD HT CAPSCREW			
8	2	45-804-110	DOWEL PIN (1/2 X 1-7/8)			
7	1	64-229-100	BREATHER			
8	1	68-630-665	OIL SEAL			
9	1	08-802-047	MAGNET ASSEMBLY			
10	1	64-661-402	GAUGE, OIL LEVEL			
11	1	86-486-104	1/2 CI SOLID SO HD PIPE PLUG			
12	1	08-802-032	PLATE, OIL LEVEL			
13	6	75-632-012	No. 2 X 1/4 DRIVE SCREW			
14		08-802-026	PLATE, RETAINING			
15 18	1	75-635-178	1-1/4 - 8 X 2 HEX HD HT CASCREW			
10	4	75-634-373	3/4-10 X 1-1/2 HEX HD HT CAPSCREW			
18	2	65-013-185	PINION BEARING CUP			
19	2	65-010-428	PINION BEARING CONE			
20	1	08-802-025	TROUGH, OIL			
21	2	34-030-140	3/8-16 X 7/8 DRLD HEX HD HT CAPSCREW			
22	1	68-630-460	OIL SEAL			
23	1	68-632-104	WEAR RING			
24		08-802-018	SHIM SET (1 REQ'D) CONSISTS OF THE FOLLOWING			
	6	08-802-019	SHIM (.005" THICK)			
	5	08-802-020	SHIM (.007" THICK)			
	3	08-802-021	SHIM (.020" THICK)			
25	1	08-802-006	HOUSING, PINION BEARING			
26	6	75-634-350	1/2-13 X 3 HEX HD HT CAPSCREW			
27 28	2 1	75-834-351 45-803-808	1/2-13 X 1-1/4 HEX HD HT CAPSCREW			
29	1	86-342-112	KEY (7/8 X 7/8 X 3-1/2) 1-1/2 X 90° 1504 MI STREET ELBOW			
30	1	75-770-480	1-1/2 X 90° 190° MI STREET ELBOW			
31		08-802-050	GASKET			
32	4	45-810-018	7/8-9 X 3 STUD			
33	4	75-510-314	7/8-9 HEAVY STL HEX NUT			
34	1	08-802-052	GASKET			
35 •	1	17-127-119	PLATE, LUBRICATION INSTRUCTION .			
36	2	86-485-124				
37	1	08-802-048	SUPPORT, GEAR			
36	4	75-634-400	7/8-9 X 2 HEX HD HT CAPSCREW			
39	8	75-772-307	7/8 PLATE WASHER			
40	1	08-802-012	2.698:1 GEAR RATIO			
41		08-802-012	GEAR (170 TEETH) SPACER, GEAR			
42	1	08-802-017	PINION (63 TEETH)			
43	1	08-802-005	SHAFT, PINION			
44	1	45-122-604	KEY (7/8 X 7/8 X4-1/4)			
L			1.680:1 GEAR RATIO			
40	1	08-802-008	GEAR (184 TEETH)			
41	1	08-802-027	SPA CER, GEAR			
42	1	08-802-048	PINION (50 TEETH)			
43	1	08-802-005	SHAFT, PINION			
44	1	45-122-604	KEY (7/8 X 7/8 X 4-1/4)			
10 1			500:1 GEAR RATIO			
40 41	1	08-802-011	GEAR (264 TEETH)			
41	1	08-802-028				
-3 1	1	08-802-045	PINION SHAFT W/INTEGRAL PINION (48 TEETH)			
	1	08-802-009	315:1 GEAR RATIO			
40 1		08-802-009	GEAR (278 TEETH) SPACER GEAR			
40	1 1		SPACER, GEAR PINION SHAFT W/INTEGRAL PINION (38 TEETH)			
41	1	08-802-044				
	1	08-802-044				
41 45			.500:1 GEAR RATIO			
41	1	9				

• NOT ILLUSTRATED ON THIS DRAWING.

	NATIO	onal oilwell v	ARCO
HOUSTON	I, TEXAS U.S.A.	ENGINEERING, M	cALESTER, OKLAHOMA
		TION UNIT FOR DIRE	
ZC	VQ-6L Q	UINTUPLEX PLUNGE	LK PUMP
SIZE	REFERENCE No.	DRAWING No.	REV
В		P192-A(
SCALE	IONE ^{est w}	T SHEET	1 OF 1

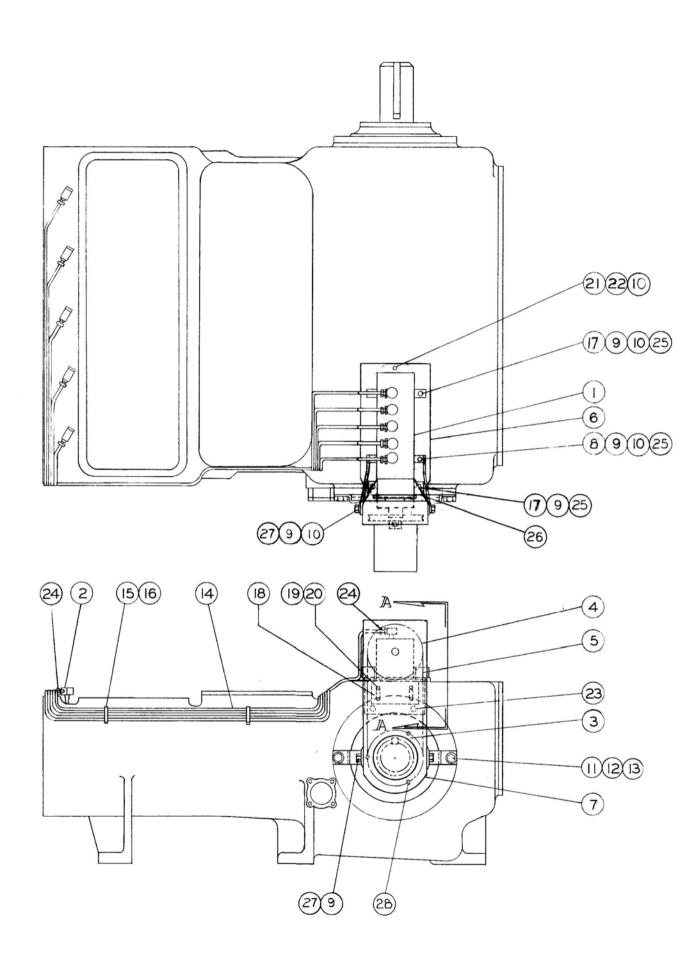


48

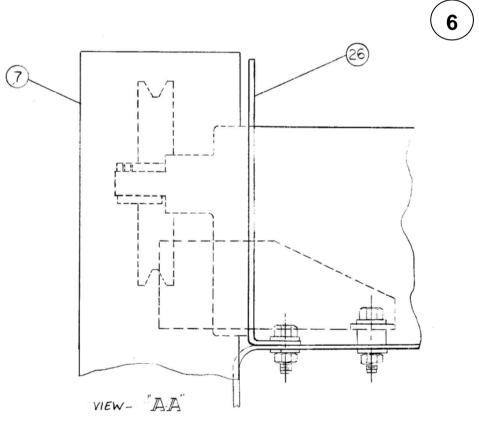
			BILL OF MATERIAL				
	REQ'D	COMM NO	DESCRIPTION				
-	1	08-802-049	GEAR CASE ASSY. (INCLS. ITEMS 2, 7, 9, 39 & 40)				
-	1		COVER, GEAR CASE				
and the second s	8	45-802-609	7/8-9 X 2-1/2 DRLD HEX HD HT CAPSCREW				
A new liter		59-800-016	16 GA ANNEALED STL WIRE				
and the second sec	1.	65-013-235	BEARING CUP				
	1	65-010-542	BEARING CONE				
	28	75-635-043	1/2-13 X 2-1/4 HEX HD HT CAPSCREW				
	1	68-630-665	OIL SEAL				
	2	45-804-110	DOWEL (1/2 X 1-7/8)				
	1	64-661-402	GAUGE, OIL LEVEL				
	1	86-486-104	1/2 CI SOLI D SO HD PIPE PLUG				
	1	08-802-032	PLATE, OIL LEVEL				
	6	75-632-012	No. 2 X 1/4 DRIVE SCREW				
	1	08-802-026	PLATE, RETAINING				
	1	75-635-178	1-1/4 -8 X 2 HEX HD HT CAPSCREW				
	1	08-802-027	SPACER, GEAR				
	- 4	75-634-373	3/4-10 X 1-1/2 HEX HD HT CAPSCREW				
	1	08-802-022	RETAINER, BEARING				
	1	65-013-222	BEARING CUP				
			BEARING CONE				
	1	65-010-520					
	1	08-802-025					
	2	34-030-140	3/8-16 X 7/8 DRLD HEX HD HT CAPSCREW				
	1	68-630-620					
	1	68-632-113	WEAR RING				
		08-802-018	SHIM SET (1 REQ'D) CONSISTS OF THE FOLLOWING				
	6	08-802-019	SHIM (.005" THK.)				
Ì	5	08-802-020	SHIM (.007" THK.)				
	3	08-802-021	SHIM (.020" THK.)				
	1	08-802-007	HOUSING, PINION BEARING				
I	1	08-802-023					
	24	45-803-316	SHIM SET (4 REQ'D.) CONSISTS OF THE FOLLOWING				
	24	45-803-317	SHIM (.005" THK.)				
	20	45-803-318	SHIM (.007" THK.)				
	12	45-803-319	SHIM (.020" THK.)				
	8	45-803-020	SHIM (.0625" THK.)				
	6	75-634-331	1/2-13 X 3-3/4 HEX HD HT CAPSCREW				
	2	75-634-353	1/2-13 X 2 HEX HD HT CAPSCREW				
	1	45-122-517	KEY (1" X 1" X 8) 1-1/2 X 90° 150# MI STREET ELBOW				
	1	86-342-112					
	1	64-229-100	BREATHER				
	1	08-802-047	MAGNET ASSEMBLY				
	1	08-802-004	SHAFT, PINION				
	1	45-803-823	KEY (7/8 X 7/8 X 4)				
	1	75-770-480	1-1/4 EXTERNAL SHAKEPROOF LOCKWASHER				
	1	08-802-050	GASKET				
	4	45-810-018	7/8–9 X 3 STUD				
	4	75-510-314	7/8–9 HEAVY STL HEX NUT				
	1	08-802-052	GASKET				
	2	86-485-124	3" CI CORED SQ HD PIPE PLUG				
	1	08-802-048	SUPPORT, GEAR				
	4	75-634-400	7/8-9 X 2 HEX HD HT CAPSCREW				
	8	75-772-307	7/8 EXTERNAL SHAKEPROOF LOCKWASHER				
	1	17-127-119	PLATE, LUBRICATION INSTRUCTION*				
			2.698:1 GEAR RATIO				
	1	08-802-012	GEAR (170 TEETH)				
	1	08-802-017	PINION (63 TEETH)				
		3.680:1 GEAR RATIO					
	-						
	1	08-802-008	GEAR (184 TEETH)				

* NCT ILLUSTRATED ON THIS DRAWING.

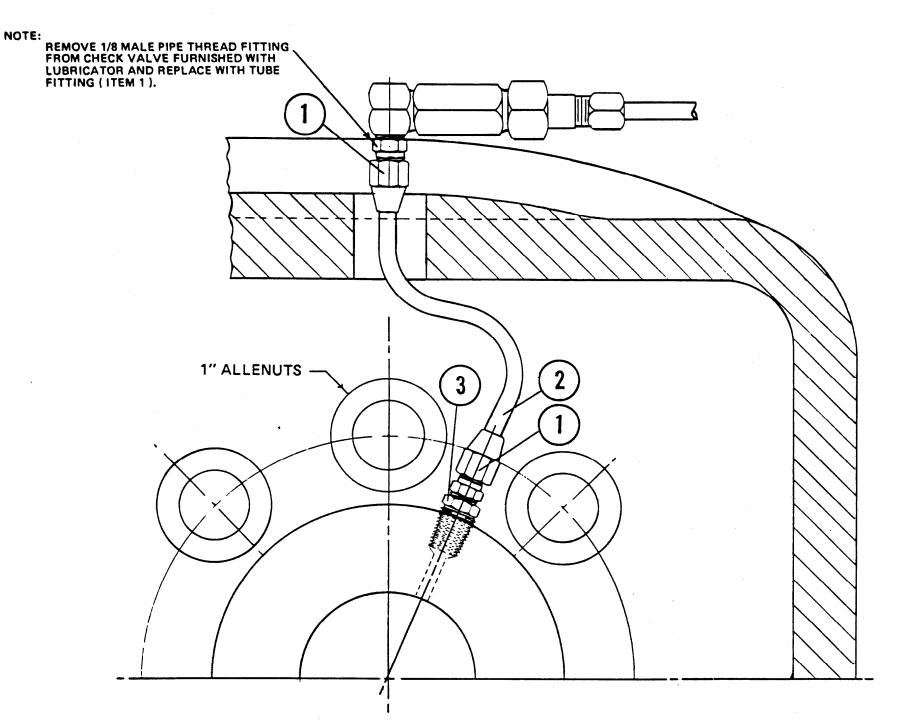
NATIONAL OILWE	LL VARCO
HOUSTON, TEXAS U.S.A. ENG	GINEERING, McALESTER, OKLAHOMA
TEAR REDUCTION UNIT FOR	OVERHUNG LOAD
267Q-6L QUINTUPLEX P	LUNGER PUMP
SIZE REFERENCE No. DRAWING No.	REV
B P192	-AD1
SCALE NONE EST WT	sheet 1 OF 1



BILL OF MATERIAL			
ITEM REQ'D. COMM. NO. DESCRIPTION			
I	1	08-685-003	LUBRICATOR (INCL. ITEM 2)
2	5		ANGLE CHECK VALVE
3	1	16-585-010	DRIVING SHEAVE
4	1	68-650-431	AS 54 BROWNING SHEAVE
5	1		A 48 THERMOID "V" BELT
6		08-785-004	LUBRICATOR MOUNTING PLATE
7	1	08-785-007	LUBRICATOR BELT GUARD
8	2	75-634-342	CAPSCREW 3/8 - 16 X 1-1/2 HEX HD
9	16	75-770-303	LOCKWASHER 3/8"
10	12		WASHER 3/8 W. I.
11	2	75-635-063	CAPSCREW 7/8 - 9 x 7/8" HEX. HD.
12	2	75-770-497	LOCKWASHER 7/8
13	2	75-770-207	WASHER 7/8 W. I.
14	42 FT.	64-699-208	COPPER TUBING - 1/4"
15	2		TUBING CLIP
16	4		SCREW 1/4 - 20 x 1/2 ROUND HD.
17	4	75-634-340	CAPSCREW 3/8 - 16 x 1-1/4 HEX. HD.
18	1	08-485-034	LUBRICATOR SUPPORT
19	2	75-634-351	CAPSCREW 1/2 x 1-1/4 LG. HEX. HD.
20	2	75-770-204	WASHER 1/2 WROT IRON
21	1	75-634-533	SETSCREW 1/2 - 13 x 3" LG. SQ.HD,
22	2	75-510-506	JAM NUT 1/2 HEX HD.
23	2	75-634-403	CAPSCREW 7/8 x 2-1/4" LG. HEX. HD.
24	10	64-227-000	MALE CONNECTOR - 1/4 x 1/8
25	6	75-510-404	NUT 3/8-16
26	1	08-627-039	
27	4	75-634-335	CAPSCREW 3/8-16 × 5/8
28	3	75-635-625	CAPSCREW 1/2 - 13 X 1" LG. SOC HD.

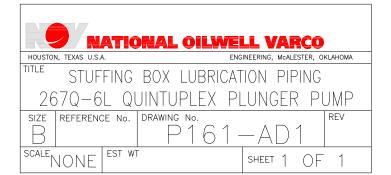


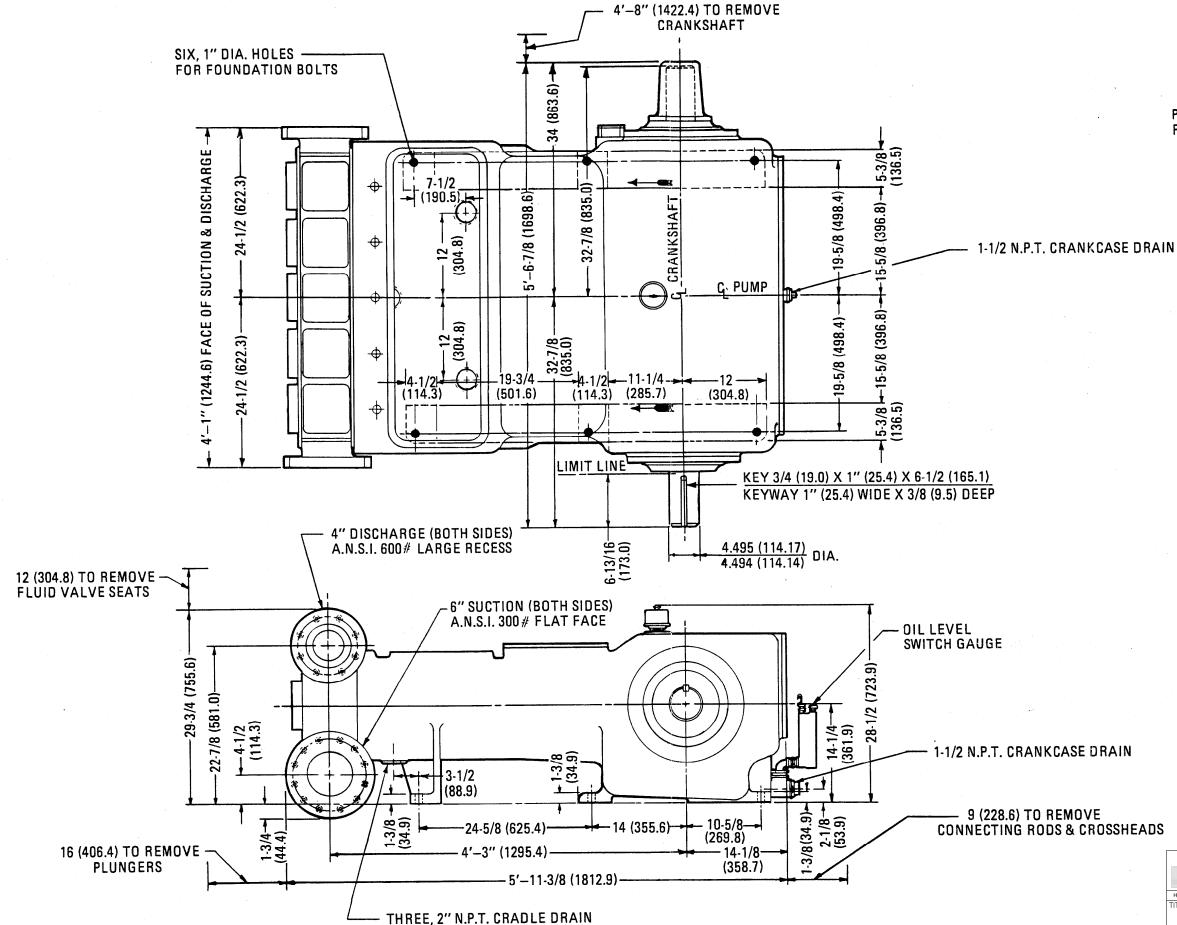
NATIONAL OILWELL VARCO						
HOUSTON	I, TEXAS U.S.A.	ENGINEERING, MCALESTER, OKLAHOMA				
TITLE	LUBRICATOR AS	SSEMBLY				
26	57Q-6L QUINTUPLEX	PLUNGER PUMP				
SIZE	REFERENCE No. DRAWING No.	REV				
B	P13	8-AD1				
SCALE	SCALE NONE EST WT SHEET 1 OF 1					



.

BILL OF MATERIAL				
ITEM	REQ'D	COMM NO	DESCRIPTION	
1	10	64-227-000	1/4 T X 1/8 PT MALE COMPRESSION CONNECTOR	
2		64-699-208	1/4 OD COPPER TUBING (.049" THK WALL)	
3	5	78-069-001	1/4 X 1/8 F.S. PIPE BUSHING	



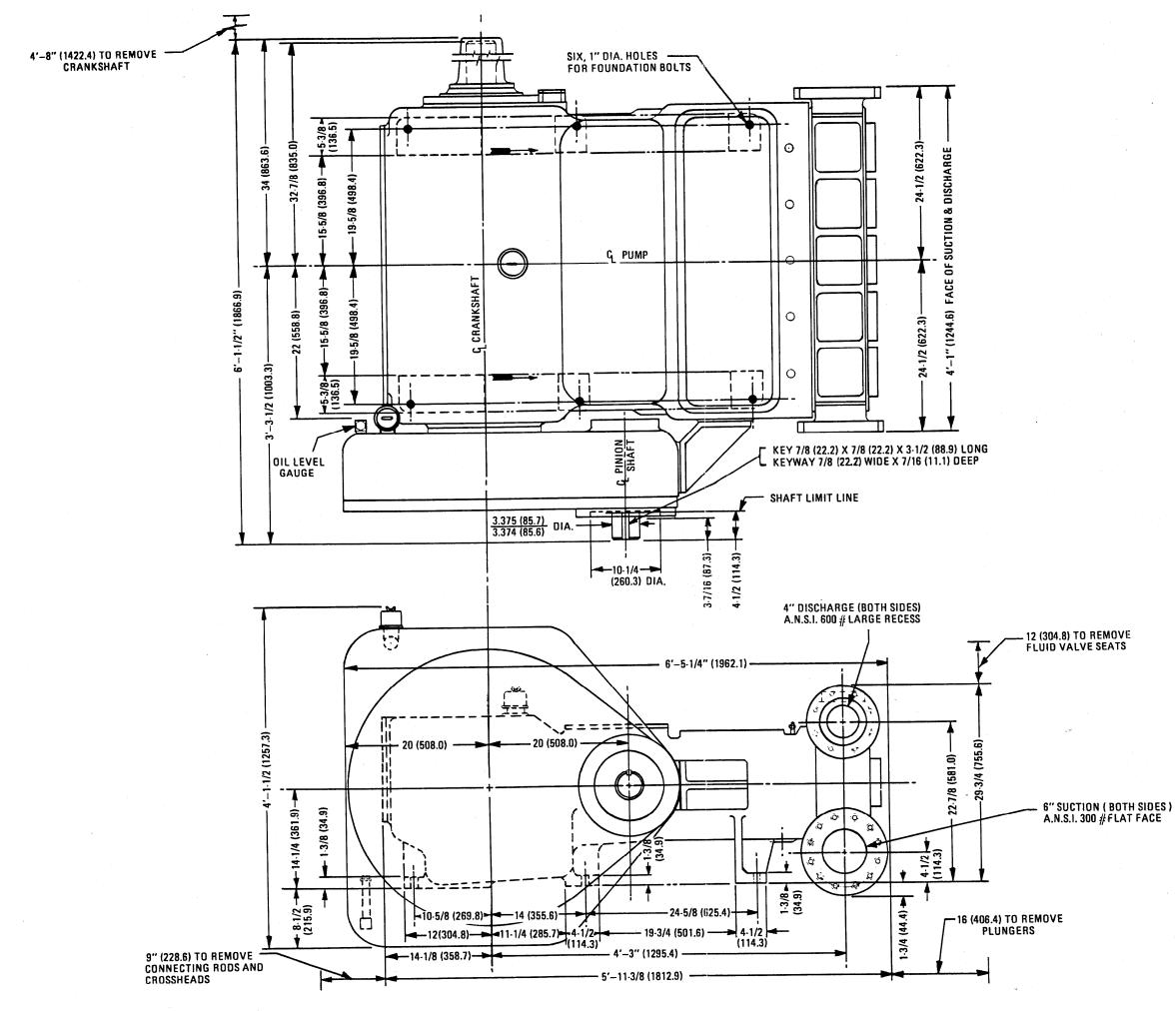


NOTE: THESE DIMENSIONS ARE ACCURATE BUT SHOULD NOT BE USED FOR INSTALLATION UNLESS CERTIFIED. DIMENSIONS IN BRACKETS ARE MEASURED IN MILLIMETERS.

PUMP, AS SHOWN IS FOR LEFT HAND DRIVE. RIGHT HAND DRIVE IS OPPOSITE THAT SHOWN.

8)

NATIONAL OILWELL VARCO							
HOUSTON	N, TEXAS U.S.A	ι.	ENG	INEERING, McALEST	ER, OKLAHOMA		
TITLE	OUTL	INE	DRAWING (LE	ISS GEA	R)		
26	57Q-6	L Ql	JINTUPLEX PL	LUNGER	PUMP		
SIZE	REFERENC	E No.	DRAWING No.		REV		
В			P140) - 2			
SCALE NONE EST WT SHEET 1 OF 1				OF 1			



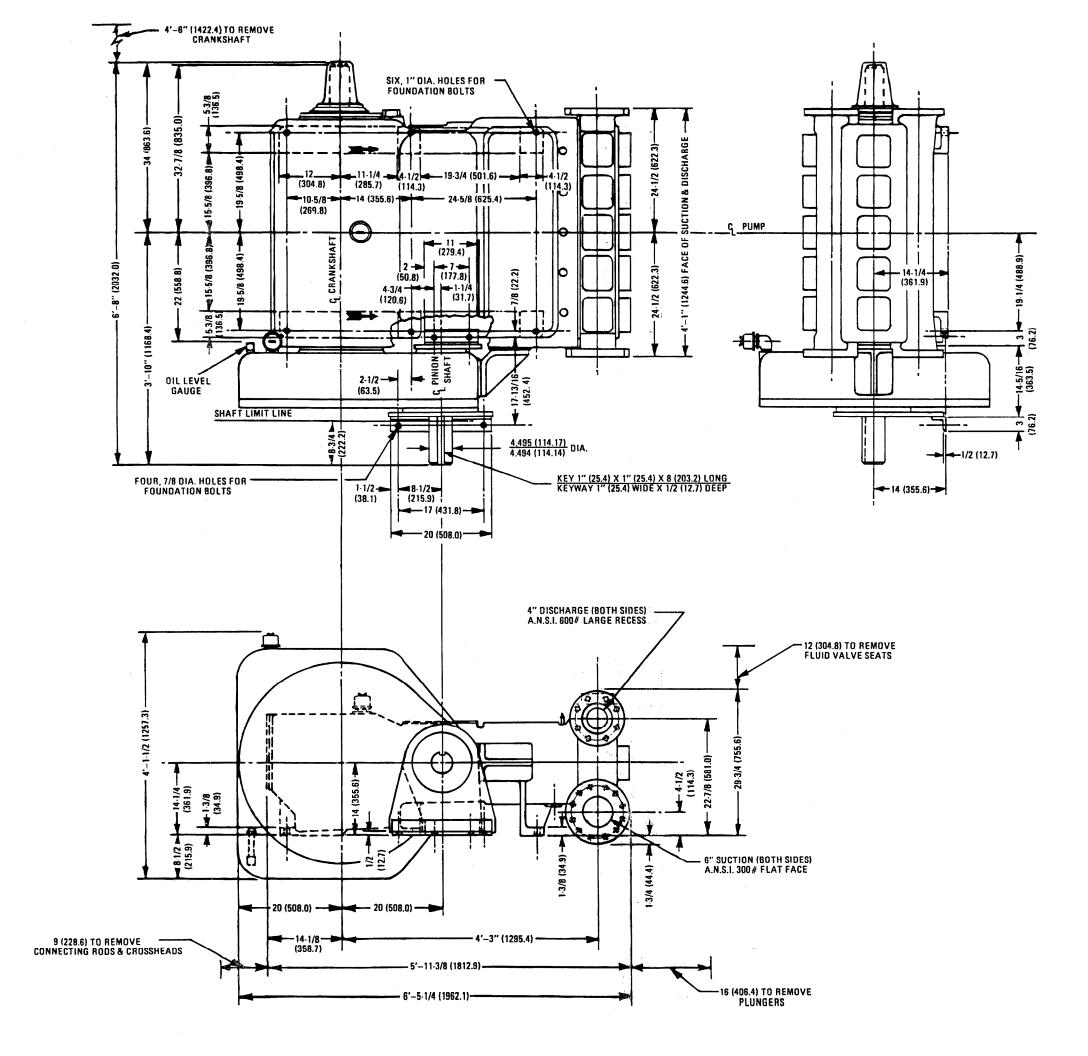
NOTE: THESE DIMENSIONS ARE ACCURATE BUT SHOULD NOT BE USED FOR INSTALLATION UNLESS CERTIFIED. DIMENSIONS IN BRACKETS ARE MEASURED IN MILLIMETERS.

PUMP, AS SHOWN, IS FOR RIGHT HAND DRIVE. LEFT HAND DRIVE IS OPPOSITE THAT SHOWN.

NOTE: ACCESSORY GEAR REDUCTION AVAILABLE IN 2.698:1 , 3.680:1, 5.500:1 AND 9.500:1 RATIOS. THE GEAR UNIT CAN BE MOUNTED ON EITHER SIDE OF PUMP.



NATIONAL OILWELL VAR	CO	
HOUSTON, TEXAS U.S.A. ENGINEERING, McALES	STER, OKLAHOMA	
™&UTLINE DRAWING (WITH DIRECT DRIVE GEAR) 267Q−6L QUINTUPLEX PLUNGER PUMP		
ZO/Q-OL QUINTUFLEX FLUNGER FUMF		
SIZE REFERENCE No. DRAWING No.	REV	
B P140-A2		
SCALE NONE EST WT SHEET 1	OF 1	



NOTE: THESE DIMENSIONS ARE ACCURATE BUT SHOULD NOT BE USED FOR INSTALLATION UNLESS CERTIFIED. DIMENSIONS IN BRACKETS ARE MEASURED IN MILLIMETERS.


PUMP, AS SHOWN, IS FOR RIGHT HAND DRIVE. LEFT HAND DRIVE IS OPPOSITE THAT SHOWN.

NOTE: ACCESSORY GEAR REDUCTION AVAILABLE IN 2.698:1 AND 3.680:1 RATIOS. THE GEAR UNIT CAN BE MOUNTED ON EITHER SIDE OF PUMP.



	AL OILWELL VARCO
HOUSTON, TEXAS U.S.A.	ENGINEERING, McALESTER, OKLAHOMA
"OUTLINE DRAWING	(WITH OVERHUNG LOAD GEAR)
267Q-6L QUIN	ITUPLEX PLUNGER PUMP
SIZE REFERENCE No. DRA	WING No. REV
B	P140-B2
SCALE NONE EST WT	SHEET 1 OF 1





With over 120 locations worldwide, National Oilwell Varco is located near you. To find the nearest Distribution Service Center, machinery center or repair facility, please give us a call at our main office listed below.

Or you can access our website at the URL listed below, where you may search by location or country.

http://www.nov.com/contactus/

	nical Information: ee: 1 (800) 324-4706	Nationa manufa pumps,
Internet:	http://www.nov.com	pumps, We also your flu Informa directly Texas. are ava around authoriz

National Oilwell Varco is a leading manufacturer of reciprocating plunger pumps, Mission Fluid King centrifugal pumps, and fluid end replacement parts. We also offer a complete set of solutions to your fluid transfer challenges. For more Information, contact National Oilwell Varco directly at the Headquarters in Houston, Texas. All National Oilwell Varco products are available throughout the U.S. and around the world from service centers, authorized distributors, and representatives. © Copyright 1999 by National Oilwell, L.P. All Rights Reserved. NATIONAL OILWELL, NATIONAL, and OILWELL are registered trademarks of NATIONAL OILWELL, L.P. Houston, Texas, USA. All other trademarks used are registered to their respective companies. The information and data in this brochure, including but not limited to pictures, photographs, charts, diagrams, drawings, lists, written comments, and specifications, are accurate to the best of our knowledge and belief, but are intended for general information only. Applications suggested for the materials and other information are described only to help readers make their own evaluations and decisions, and are neither guarantees nor are they to be construed as express or implied warranties of suitability for these or other applications. National Oilwell makes no warranty, either express or implied, beyond that stipulated in National Oilwell's Standard Terms and Conditions of Sale which are available upon request.