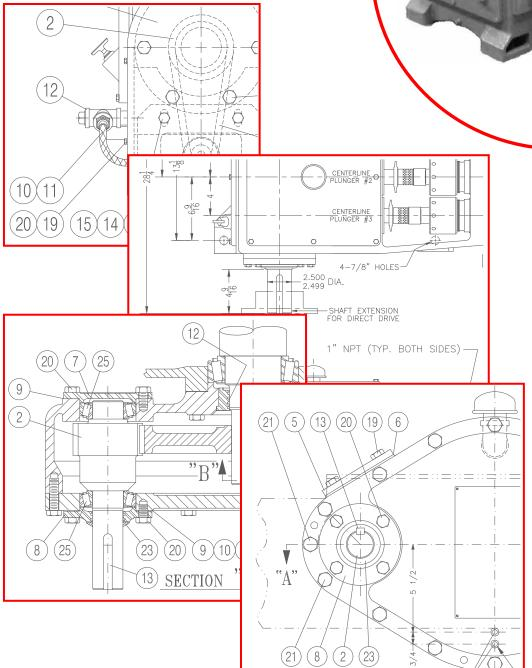


# 250T-5 Triplex Plunger Pump Parts List



250T-5

Types: 250T-5L 250T-5M 250T-5H

#### Sales / Technical Information

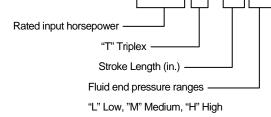
**USA Tollfree:** 1 (800) 324-4706 **Phone:** 1 (918) 447-4600 **Fax:** 1 (918) 447-4677 **Internet:** http://www.nov.com

REVISED: AUGUST 21,2007 REVISED: MARCH 8,2006 REVISED: FEBRUARY 18, 2005 ISSUE: SEPTEMBER 15, 2003



# Parts List Triplex Plunger Pump 250T-5





## **Index and Check List:**

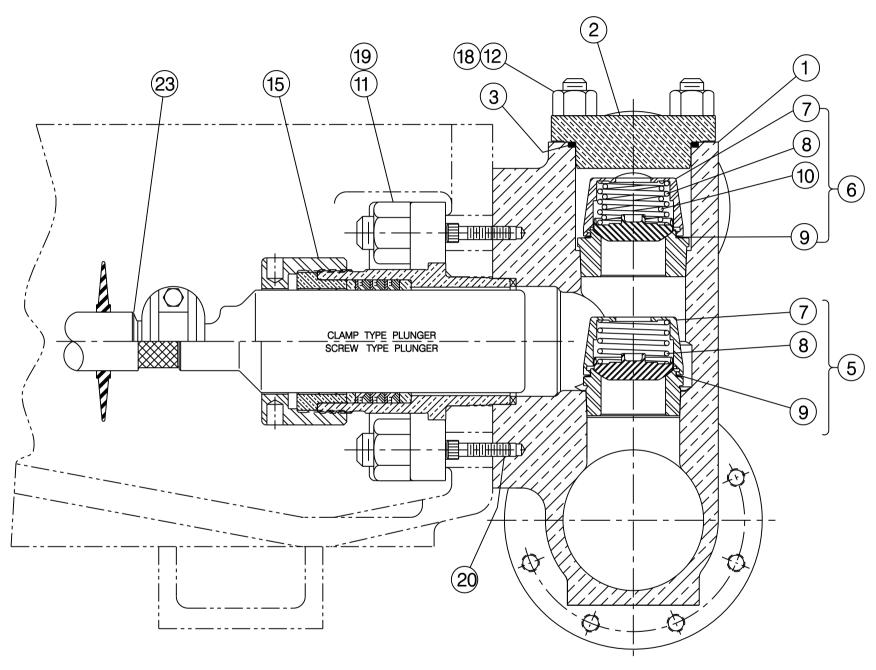
PAGE	DWG.	DESCRIPTION	SERIES OF	DATE OF
	NUMBER		ISSUE	ISSUE
1	1713972	ASSEMBLY, FLUID END, 250T-5L – ALUM. BRZ.	THIRD	8-21-07
2	1713973	ASSEMBLY, FLUID END, 250T-5M – ALUM. BRZ.	THIRD	8-21-07
3	1713974	ASSEMBLY, FLUID END, 250T-5H – ALUM. BRZ.	SECOND	8-21-07
4	1713975	POWER END ASSEMBLY	FIRST	09-15-03
5	1713976	CRANKSHAFT ASSEMBLY	FIRST	09-15-03
6		PAGE REMOVED		03-08-06
7	1713978	CAGE VALVE SERVICE – S.S. PLATE, BOTTOM GUIDED AND	FIRST	09-15-03
		BALL AND SEAT		
8	1713979	VALVE SERVICE KITS – SPHERICAL SEAT	SECOND	01-19-06
9	1713980	VALVE SERVICE KITS – NOV TAPERED SEAT AND CAGE TYPE	FIRST	09-15-03
10	1713981	GEAR REDUCER ASSEMBLY (ALL RATIOS)	FIRST	09-15-03
11	1713982	PLUNGER KIT ASSEMBLY, 250T-5L – ALUM. BRZ.	FIRST	09-15-03
12	1713983	PLUNGER KIT ASSEMBLY, 250T-5M – ALUM. BRZ.	FIRST	09-15-03
13	1713984	PLUNGER KIT ASSEMBLY, 250T-5H – ALUM. BRZ.	FIRST	09-15-03
14	1713985	PLUNGER KIT ASSEMBLY, 250T-5L – 17-4 S.S.	SECOND	02-14-05
15	1713986	PLUNGER KIT ASSEMBLY, 250T-5M – 17-4 S.S.	SECOND	02-14-05
16	1713987	PLUNGER KIT ASSEMBLY, 250T-5H – 17-4 S.S.	SECOND	02-14-05
17	1713988	PLUNGER W/ INTERM. ROD ASSY. – STRAIGHT/TAPERED CLAMP	FIRST	09-15-03
18	1713989	PLUNGER W/INTERM. ROD ASSY. – THREADED PLUNGER	FIRST	09-15-03
19	1713990	LUBRICATOR PIPING ASSY.	SECOND	02-14-05
20	1713991	LOW SPEED LUBRICATION	FIRST	09-15-03
21	1713992	OPTIONAL ACCESSORIES	FIRST	09-15-03
22	1713993	LOW PRESSURE IN-LINE SUCTION DAMPENER (WELD-ON)	FIRST	09-15-03
23	1713994	HIGH PRESSURE IN-LINE SUCTION DAMPENER (WELD-ON)	FIRST	09-15-03
24	1713998	250T-5 OUTLINE DRAWING WITHOUT GEAR REDUCER	FIRST	09-15-03
25	1713999	250T-5 OUTLINE DRAWING WITH GEAR REDUCER	FIRST	09-15-03

Revisions effective March 8, 2006 – updated logo, revised pages 1, 2 and 8; removed page 6.

Revisions effective August 21, 2007 - revised pages 1 thru 3.

DWG NO 1713972

LTR	DESCRIPTION OF CHANGE	MADE CHKD	DATE	APPROVED	M NC
В	REMOVED INDIVIDUAL VALVE AND SEAT PART NUMBERS	MTH RPO	8.21.07		



	3	SEE PAGES 17 & 18	INTERMEDIATE ROD (SCREW OR CLAMP TYPE)	23
$\mathbb{A}$	16	7000444-11	SCREW, 3/4" x 3 HEX HD CAP (DISCH.)	22
$\overline{\mathbb{A}}$	16	7000440-11	SCREW, 3/4" x 2 HEX HD CAP (SUCT.)	21
	4	7006309	SCREW, $\frac{1}{2}$ "-13 x $2\frac{1}{4}$ " HEX SOC HD CAP	20
[	12	6300220	NUT, 1¾"-6 HVY HEX	19
	12	6300160	NUT, 1"-8 HVY HEX	18
	2	6908025	RING, OVAL JOINT R-31	17
$\triangle$	2	6010007	GASKET, 6" 150* FLAT RING	16
	3	SEE PAGES 11 - 16	STD. PLUNGER KIT SELECTION	15
⊗ [	2	#45-A	CAPLUG - DISCH. FLG.	14
⊗ [	2	<b>*</b> 1097	CAPLUG - SUCT. FLG.	13
[	12	10000185	STUD, 1" x 3¾" LG	12
[	12	10032367	STUD, $1\frac{3}{8}$ " x $7\frac{1}{2}$ " LG.	11
[	1	1794026	SPRING, INNER	10
[	1	9707080	WAVE RING	9
	1	1794025	SPRING, OUTER	8
	1	1794024-6W	RETAINER, SPRING	7
	3	1794022-25W	VALVE CPT., SPHERICAL DISCHARGE	6
	3	1794020-25W	VALVE CPT., SPHERICAL SUCTION	5
ж [	1	1712326	BAR, STUFF. BOX ADJ. NUT	4
Į.	3	2410031429	PACKING, TOP CYL. COVER	3
L	3	1712073	COVER, CYLINDER TOP	2
	1	17129641425	CYLINDER ONLY, FLUID (NI-ALUM. BRONZE)	1
4	QTY REQ'D	PART NO.	DESCRIPTION	ITEM NO
		171381214W STANDARD ASSY. w/SPHERICAL TAPERED SEAT VALVE w/WAVE RING	<ul> <li>ITEM NOT SHOWN FOR CLARITY</li> <li>⊗ FOR SHIPPING PURPOSES ONLY</li> <li>⚠ SHIPPED SEPERATELY</li> </ul>	

## NOY NATIONAL OILWELL VARCO ENGINEERING, McALESTER, OKLAHOMA

HOUSTON, TEXAS U.S.A. FLUID END ASSEMBLY 250T-5L PUMP

1713972

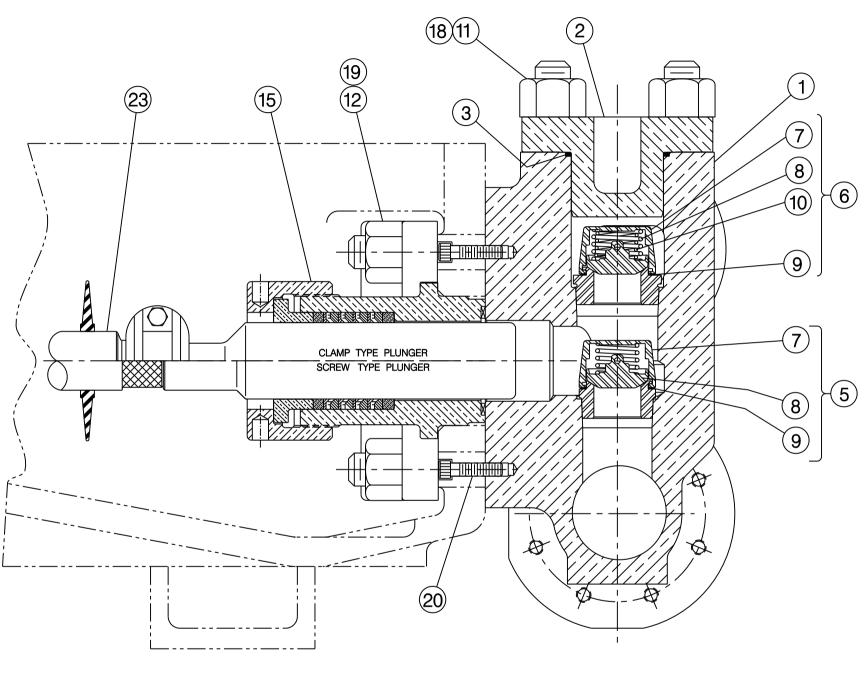
SIZE REFERENCE No. DRAWING No.

SCALE 1 / 4 EST WT SHEET 1 OF 1



DWG NO 1713973 SHT 1

LTR	DESCRIPTION OF CHANGE	MADE CHKD	DATE	APPROVED	м	NC
В	REMOVED INDIVIDUAL VALVE AND SEAT PART NUMBERS	MTH RPO	8.21.07			

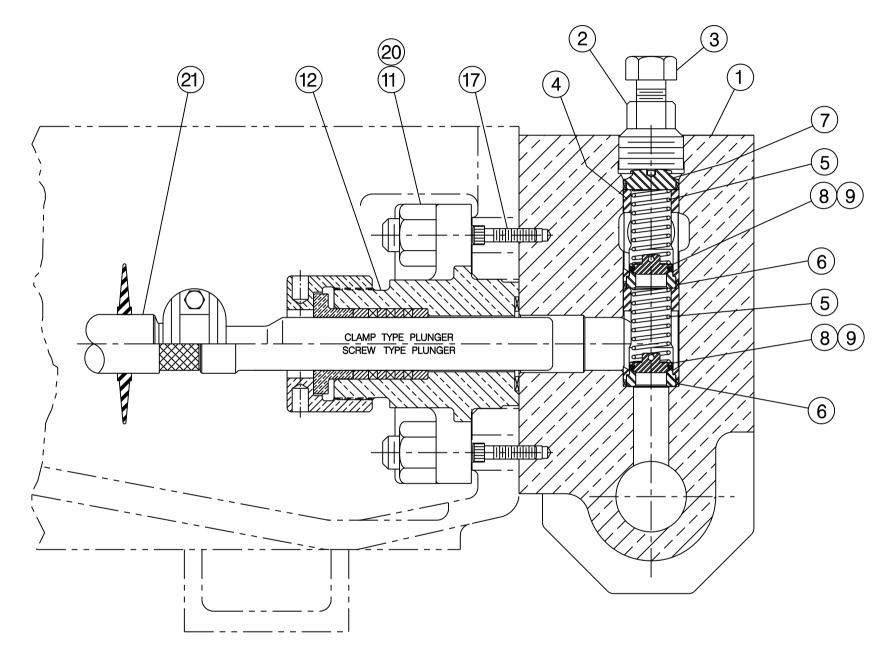


	3	SEE PAGES 17 & 18	INTERMEDIATE ROD (SCREW OR CLAMP TYPE)	23
$\triangle$	16	7000485-11	SCREW, 7/8" x 3 HEX HD CAP (DISCH.)	22
$\triangle$	16	7000397-11	SCREW, \( \frac{5}{8} \)" x 2 HEX HD CAP (SUCT.)	21
	4	7006309	SCREW, $\frac{1}{2}$ "-13 x $\frac{2}{4}$ " HEX SOC HD CAP	20
	12	6300220	NUT, 13/8" HVY HEX	19
	12	6300240	NUT, 1/2" HVY HEX	18
$\triangle$	2	6908015	RING, OVAL JOINT R-24	17
$\triangle$	2	6010006	GASKET, 4" 150* FLAT RING	16
	3	SEE PAGES 11 - 16	STD. PLUNGER KIT SELECTION	15
$\otimes$	2	<b>*</b> 21	CAPLUG - DISCH. FLG.	14
$\otimes$	2	<b>*</b> 1063	CAPLUG - SUCT. FLG.	13
	12	10032367	STUD, $1\frac{3}{8}$ "-6 x $7\frac{1}{2}$ " LG.	12
	12	49-010-359	STUD, $1\frac{1}{2}$ "-6 x $5\frac{1}{2}$ " LG.	11
	1	1793026	SPRING, INNER	10
	1	9707082	WAVE RING	9
	1	1793025	SPRING, OUTER	8
	1	1793024-6W	RETAINER, SPRING	7
		1793022-25W	VALVE CPT., SPHERICAL DISCHARGE	6
	3	1793020-25W	VALVE CPT., SPHERICAL SUCTION	5
Ж	1	1712326	BAR, STUFF. BOX ADJ. NUT	4
	3	2410031345	PACKING, TOP CYL. COVER	3
	3	1712033	COVER, CYLINDER TOP	2
	1	17129731425	CYLINDER ONLY, FLUID (NI-ALUM. BRONZE)	1
	QTY REQ'D		DESCRIPTION	ITEM NO
		171381314 W STANDARD ASSY. w/SPHERICAL TAPERED SEAT VALVE w/WAVE RING	<ul> <li>ITEM NOT SHOWN FOR CLARITY</li> <li>⊗ FOR SHIPPING PURPOSES ONLY</li> <li>⚠ SHIPPED SEPERATELY</li> </ul>	

# NATIONAL OILWELL VARCO HOUSTON, TEXAS U.S.A. ENGINEERING, McALESTER, OKLAHOMA TITLE FLUID END ASSEMBLY 250T-5M PUMP SIZE REFERENCE No. DRAWING No. B SCALE 1/4 EST WT SHEET 1 OF 1

DWG NO 1713974 SHT 1

LTR	DESCRIPTION OF CHANGE	MADE CHKD	DATE	APPROVED	М	NO
Α	REMOVED INDIVIDUAL VALVE AND SEAT PART NUMBERS	MTH RPQ	8.21.07			

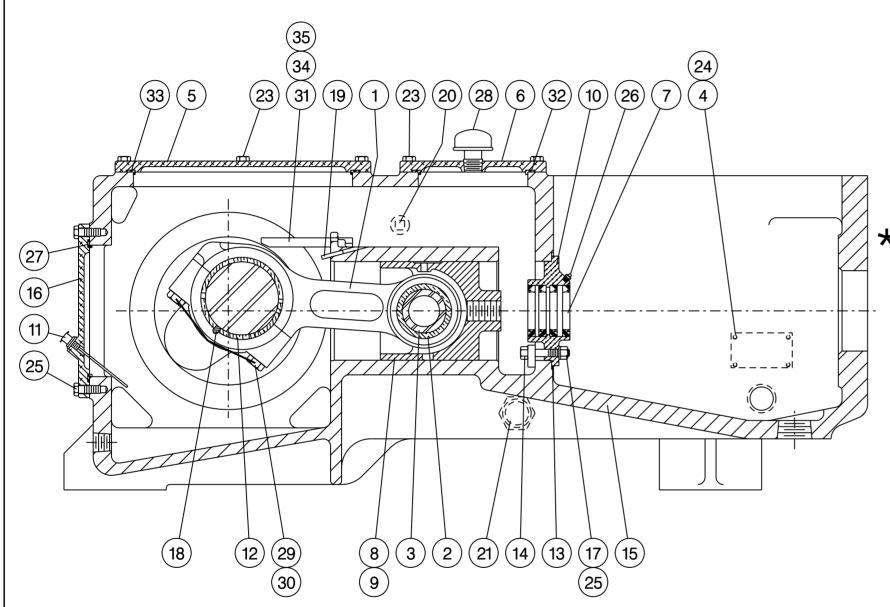


	עוז הנעט	171381414SD STANDARD ASSY. w/SPHERICAL SEVERE DUTY CAGE VALVES	* ITEM NOT SHOWN FOR CLARITY    FOR SHIPPING PURPOSES ONLY   SHIPPED SEPERATELY	THEM NO
	OTY REO'D		DESCRIPTION	ITEM NO
	1	17124791425	CYLINDER ONLY, FLUID (NI-ALUM. BRONZE)	1 1
	3	1713410 17094842	SCREW, CAGE LOADING COVER, CYLINDER TOP	2
	6 3	17125854	CAGE, VALVE	3
	6	1712486	SPRING, BALL VALVE	5
	9	1712373	SEAL, VALVE CAGE	6
	3	17134172	RETAINER, VALVE CAGE	7
	6	1717090-25SD	·	8
	1	9707094	INSERT, VALVE	9
Ж	1	1712326	BAR, STUFFING BOX ADJUSTING NUT	10
	12	10032367	STUD, $1\frac{3}{8}$ " x $7\frac{1}{2}$ " LG.	11
	3	SEE PAGES 11 - 16	STD. PLUNGER KIT SELECTION	12
$\otimes$	2	<b>*</b> 501	CAPLUG - SUCT. FLG.	13
$\otimes$	2	<b>*</b> 250	CAPLUG - DISCH. FLG.	14
$\triangle$	2	6908019	RING, OVAL JOINT R-26 (DISCH.)	15
Ÿ	2	6908025	RING, OVAL JOINT R-31 (SUCT.)	16
^	4	7006309	SCREW, 1/2" x 21/4" LG. HEX SOC HD CAP	17
◬	16	700044411	SCREW, 3/4" x 3" LG. HEX HD CAP (SUCT.)	18
◬	16	700053011	SCREW, 1" x 4" LG. HEX HD CAP (DISCH.)	19
	12	6300220	NUT, 13/8"-6 HVY HEX	20
	3	SEE PAGES 17 & 18	INTERMEDIATE ROD (SCREW OR CLAMP TYPE)	21

N		ATION	AL O	ILWEL	L VAI	RCO
HOUST	ON, TEXAS U.	S.A.	ENGI	NEERING, Mc	ALESTER, C	KLAHOMA
TITLE				ASS PUN		LY
size B	REFERENCE	No. DRAWIN		7139	74	REV A
SCALE	1/4 ES	ST WT		SHEET	1 0	F 1

(3)

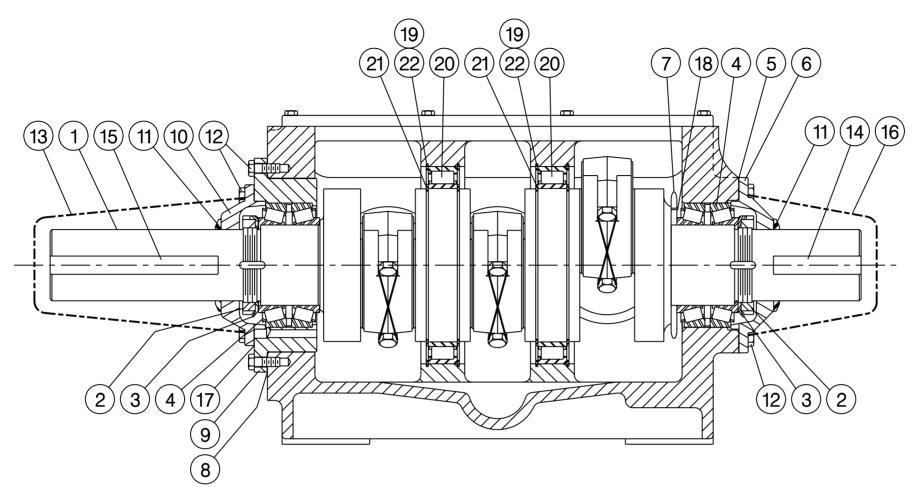
LTR	DESCRIPTION OF CHANGE	MADE CHKD	DATE	APPROVED	М	NO



				T	
	4	7619050	WASHER, $\frac{1}{2}$ "	35	
	4	700030311	CAPSCREW, 1/2" x 1" LG. HEX HD	34	
	1	1717112	GASKET, TOP LEFT COVER	33	
	1	1717111	GASKET, TOP COVER	32	
	2	1713016P	TROUGH, OIL	31	
	3 FT.	59-800-016	WIRE, 16 GA. ANNEALED	30	
	2	21032044	BOLT, CONN. ROD - DRILLED HD	29	
	1	7802020	CAP, 1" BREATHER	28	
	1	1717110	GASKET, REAR COVER	27	
	3	7805052	FITTING, LUBE 1/8	26	l
	6	7618018	WASHER, 1/2 PARKER	25	l
	4	7178025	DRIVESCREW, #2-1/4" ROUND HEAD	24	l
	18	700030511	CAPSCREW, 1/2" x 11/2" LG. HEX HD	23	l
-	2	7026299	SETSCREW, 1/2" x 1/2" LG. HEX SOCKET	22	l
	1	6874012	PLUG, 11/2" STD SOLID SQ. HD.	21	l
	2	6874008	PLUG, 1" STD SOLID SQ. HD.	20	l
	3	6572420	PIN, 3/8" x 11/4" SPRING SLOT	19	l
	1	6510604	PIN, 3/8" x 1/2" DOWEL	18	l
	6	6308080	NUT, 1/2" ESNA	17	l
	1	1713815	PLATE, POWER END REAR COVER	16	l
	1	1713801	FRAME, MAIN	15	l
	6	1716031	BOLT, HOOK INT ROD	14	l
	3	1716017	GASKET, INT ROD	13	l
	6	1716012	BUSHING, CONN ROD	12	l
	1	2400054	GAUGE, DIPSTICK OIL	11	l
	3	1716009	RETAINER, WIPER	10	l
	1	H7028104	SETSCREW, 1/4" x 1/2" LG. HEX SOC CONE PT	9	l
	3	1716005	CROSSHEAD	8	l
	12	1713297	WIPER, OIL JM 16203	7	l
	1	1712014	PLATE, CROSSHEAD COVER	6	l
	1	G1717614	PLATE, POWER END TOP	5	l
	1	G2407274	PLATE, WARNING	4	l
	3	1716008	PIN, CROSSHEAD (INCL. ITEM #9)	3	l
	3	1716010	BUSHING, CROSSHEAD PIN	2	l
	3	G1716004	ROD CPT, CONNECTING (INCL. ITEM No. 2, 18 & 29)	1	l
	QTY REQ'(	PART NO.	DESCIPTION /MATERIAL /SPECIFICATION	ITEM NO.	
			LIST OF MATERIAL		

\* ITEM NOT SHOWN FOR CLARITY

HOUSTO	NAT		OILWELL INGINEERING, MCAL		
TITLE			ASSEM NGER P	:	
SIZE	REFERENCE No.	DRAWING No.	71397	5	REV
SCALE	NONE EST V	VΤ	SHEET	10	F 1



4	6570816	PIN, 1/8" x 1" SPRING	22
4	1716019	RING, CRANKSHAFT SNAP	21
2	ZB-10500	BEARING, CENTER ROLLER	20
4	1716018	RING, MAIN FRAME SPAP	19
1	6571208	PIN, 3/6x 1/2" SLOT SPRING	18
1	1713010	GASKET, BEARING RETAINER (CAGE SIDE)	17
1	1713112	COVER, RIGHT CRANKSHAFT EXTENSION	16
1	2404019	KEY, CRANKSHAFT 11/2"x91/2" (BELT DRIVE)	15
1	2404048	KEY, CRANKSHAFT 11/4"x51/2" (DIRECT DRIVE)	14
1	1713111	COVER, CRANKSHAFT EXTENSION	13
20	2400930	SCREW, 5/8 X 1 3/4 DRLD HEX HD CAP	12
2	7818106	EXCLUDER, DIRT	11
1	1713022	RETAINER,CRANKSHAFT - CAGE SIDE	10
1	1713007	CAGE, MAIN BEARING	9
1	1713008	GASKET, MAIN BEARING CAGE	8
1	G1717621	SPROCKET, CRANKSHAFT-60T	7
1	1713017	RETAINER,CRANKSHAFT BEARING	6
2	1713009	GASKET, CRK'SHT. BEARING RETAINER	5
2	ZT5506	BEARING, TIMKEN	4
2	7610050	WASHER, TIMKEN	3
2	6304048	NUT, TIMKEN BEARING LOCK	2
1	1717862	CRANKSHAFT, F.S. (INCLUDES ITEM #2)	1
QTY REQ'D	PART NO.	DESCIPTION /MATERIAL /SPECIFICATION	ITEM NO.
		LIST OF MATERIAL	

жж

- \* OPTIONAL EQUIPMENT
- \*\* FURNISHED ONLY WHEN NO ACCESSORY DRIVES ARE REQUIRED

# NATIONAL OILWELL VARCO

OUSTON, TEXAS U.S.A. ENGINEERING, McALESTER, OKLAHOMA TITLE CRANKSHAFT ASSEMBLY

250T-5 PLUNGER PUMP

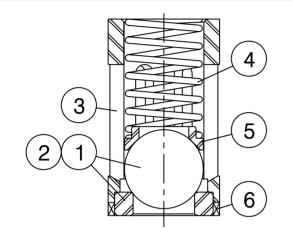
SIZE REFERENCE No. DRAWING No.

1713976

SCALE NONE EST WT SHEET 1 OF 1

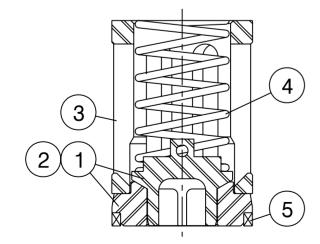
# BLANK TO KEEP PAGE & NUMBER SEQUENCE

1	1712373	SEAL	6		
1	1712372	RETAINER, SPRING	5		
1	1712371	SPRING	4		
1	1712370-4	CAGE	3		
1	1712367	VALVE & SEAT (DISCHARGE)	2		
1	1712367	VALVE & SEAT (SUCTION)	1		
QTY REQ'D	PART NO.	DESCRIPTION	ITEM NO.		
LIST OF MATERIAL					



#### <u>250T - 5H & 5PO</u> CAGE TYPE **BALL VALVE**

1	1716112	SEAL	5				
1	1716336	SPRING	4				
1	1716335-4	CAGE	3				
1	1716330-25	VALVE & SEAT (DISCHARGE)	2				
1	1716330-25	VALVE & SEAT (SUCTION)	1				
QTY REQ'D	PART NO.	DESCRIPTION	ITEM NO.				
	LIST OF MATERIAL						

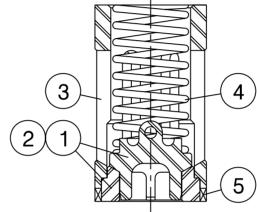


<u>250T - 5HCB</u> BOTTOM GUIDED CAGE TYPE VALVE

#### NOTE:

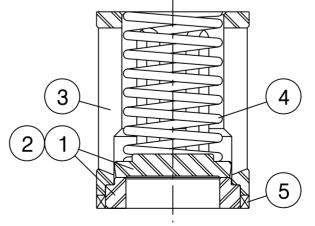
THESE VALVE OPTIONS ARE THE SAME FOR THE 200T-5.

1	1713038	1712373	SEAL	5			
1	1713036	1712486	SPRING	4			
1	1713065-4	1712585-4	CAGE	3			
1	1713500-25	1717080-25	VALVE & SEAT (DISCHARGE)	2			
1	1713500-25	1717080-25	VALVE & SEAT (SUCTION)	1			
QTY REQ'D	PART No. 250T-M	PART No. 250T-5H	DESCRIPTION	ITEM NO.			
LIST OF MATERIAL							



## <u>250T - 5MCA & 5HCA</u> BOTTOM GUIDED CAGE TYPE VALVE

1	1713038	1712373	SEAL	5			
1	1713036	1712486	SPRING	4			
1	1713065-4	1712585-4	CAGE	3			
1	1713062	1712582	VALVE & SEAT (DISCHARGE)	2			
1	1713060	1712580	VALVE & SEAT (SUCTION)	1			
QTY REQ'D	PART No. 250T-M	PART No. 250T-5H	DESCRIPTION	ITEM NO.			
	LIST OF MATERIAL						



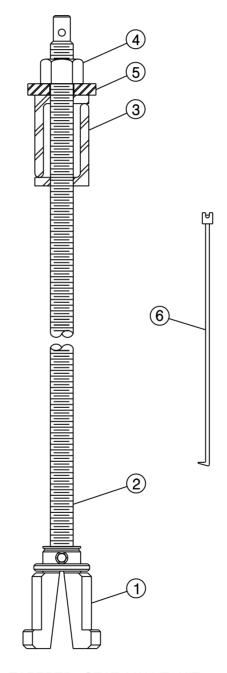
<u>250T - 5MCA & 5HCA</u> CAGE TYPE DISC VALVE

		NAT		NAL	. OII	.WE		VA	RCO
HOUSTON,	TEXAS U	.S.A.		EN	GINEERIN	IG, McALE	STER,	OKLAH	AMOH
TITLE CA 250	GE T-5	TY TR	PE RIPL	VA EX	LVE PLI	: AS JNG	SEI ER	MB Pl	LY JMP
SIZE RE	FERENCE	E No.	DRAWI	NG No.		397	78	1	REV
SCALE 1 /	′2 ľ	EST W	Т			SHEET	1	1 OF	<del>-</del> 1

LTR	DESCRIPTION OF CHANGE	MADE CHKO	DATE	APPROVED	М	NO
Α	REMOVED DURABLE VALVE	WTH RPO	1.19.06			

250T - 5L									
ITEM No.	PART NO.	DESCRIPTION	QTY. REQ'D						
	180104143	VALVE KIT CPT.	1						
1	181259409	HEAD	1						
2	20220159	STEM	1						
3	181205709	SPACER	1						
4	75518308	NUT, 1"	1						
5	20220194	WASHER	1						
6	1790034	RETRIEVER	1						


250T - 5M								
ITEM No.	PART NO.	DESCRIPTION	QTY. REQ'D					
	180104127	VALVE KIT CPT.	1					
1	181259300	HE AD	1					
2	20220159	STEM	1					
3	181205709	SPACER	1					
4	75518308	NUT, 1"	1					
5	20220194	WASHER	1					
6	1790034	RETRIEVER	1					



SPHERICAL TAPERED SEAT VALVE KIT

#### NOTE:

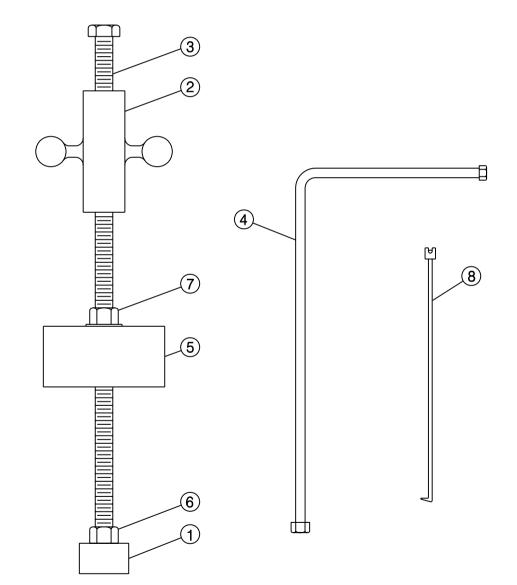
THESE VALVE SERVICE KITS ARE THE SAME FOR THE 200T-5.

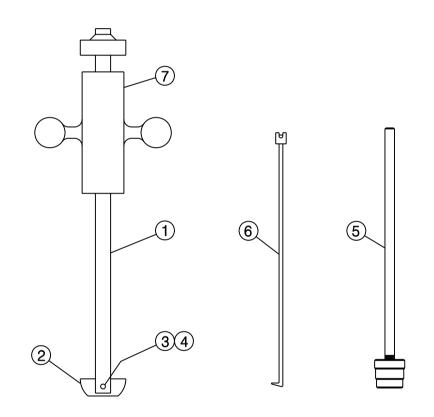


250T – 5L								
ITEM NO.	PART NO.	DESCRIPTION	QTY. REQ'D					
	1794007	VALVE KIT CPT.	1					
1	1794006	HEAD	1					
2	1790080	BUMPER	1					
3	1790081	BAR	1					
4	1790082	WRENCH	1					
5	1713109	SUPPORT	1					
6	6300160	NUT	1					
7	6314002	NUT	1					
8	1790034	RETRIEVER	1					

_										
		250T – 5M								
	ITEM NO.	PART NO.	DESCRIPTION	QTY. REQ'D						
]		1793007	VALVE KIT CPT.	1						
1	1	1793006	HEAD	1						
]	2	1790080	BUMPER	1						
]	3	1790081	BAR	1						
]	4	1790082	WRENCH	1						
]	5	1713109	SUPPORT	1						
]	6	6300160	NUT	1						
	7	6314002	NUT	1						
J	8	1790034	RETRIEVER	1						

250T - 5M (MCA)				250T - 5H (HCB)			250T - 5PO /5HCA				
ITEM NO.	PART NO.	DESCRIPTION	QTY. REQ'D	ITEM NO.	PART NO.	DESCRIPTION	QTY. REQ'D	ITEM NO.	PART NO.	DESCRIPTION	QTY. REQ'D
	1713068	VALVE KIT CPT.	1		1713351	VALVE KIT CPT.	1		1712342	VALVE KIT CPT.	1
	1713069	BAR CPT., INCL.	1		1713352	BAR CPT., INCL.	1		1712242	BAR CPT., INCL.	1
1	1713070	BAR	1	1	1713070	BAR	1	1	1710250	BAR	1
2	1713072	PLATE	1	2	1713353	PLATE	1	2	1712263	PLATE	1
3	6572018	PIN	1	3	6572018	PIN	1	3	6572016	PIN	1
4	6571218	PIN	1	4	6571218	PIN	1	4	6571216	PIN	1
5	1790043	DRIVER	1	5	G-1790064	DRIVER	1	5	1790042	DRIVER	1
6	1790034	RETRIEVER	1	6	1790034	RETRIEVER	1	6	1790034	RETRIEVER	1
7	1790080	BUMPER	1	7	1790080	BUMPER	1	7	1790080	BUMPER	1

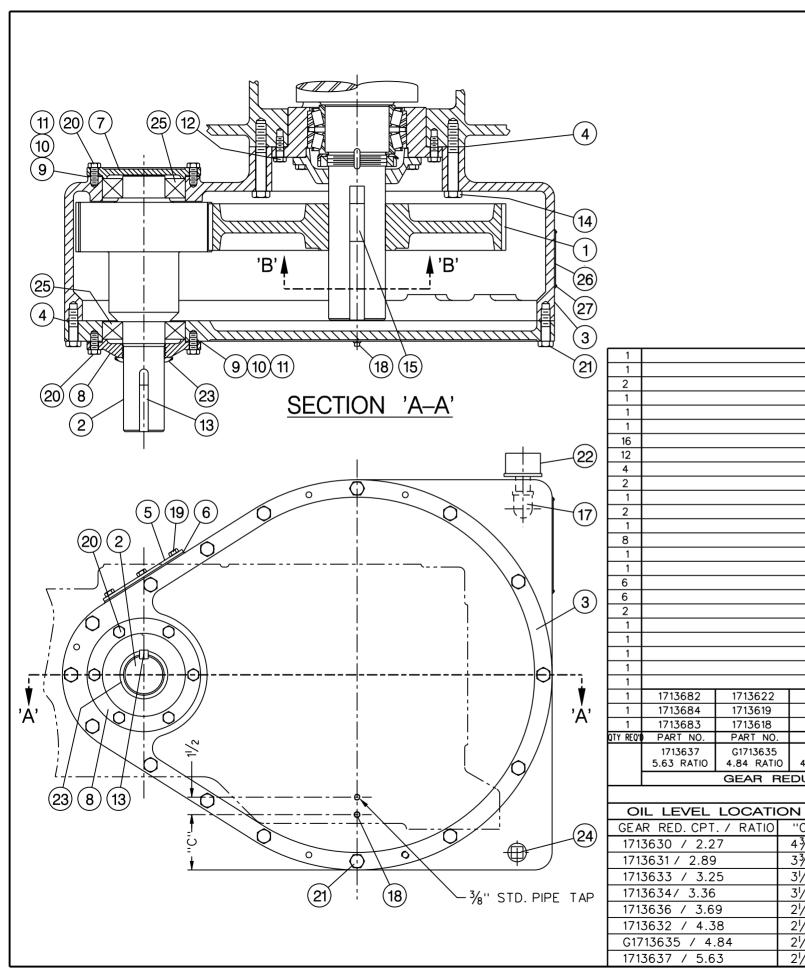


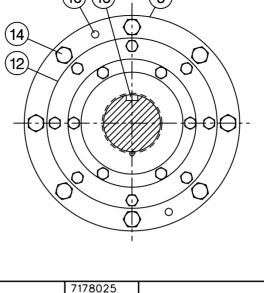


#### CAGE TYPE VALVE KIT (SPHERICAL, BOTTOM GUIDED, DISC, OR BALL)

NOTE: THESE VALVE SERVICE KITS ARE THE SAME FOR THE 200T-5.

	NEW MATIO	NAL OILWELL VARCO
	HOUSTON, TEXAS U.S.A.	ENGINEERING, McALESTER, OKLAHOMA
NATIONAL OILWELL TAPERED SEAT VALVE KIT	TITLE VALVE	SERVICE KITS
	2301 3	PLUNGER PUMP
	SIZE REFERENCE No. DRA	1713980
	SCALE 1/4 EST WT	SHEET 1 OF 1





1711606

ZT-3621

7815059

1127523

7802020

4.84 RATIO | 4.38 RATIO | 3.69 RATIO |

"C"

4 3/4

33/4

 $3\frac{1}{2}$ 

 $3\frac{1}{2}$ 

21/2

21/2

 $2\frac{1}{2}$ 

 $2\frac{1}{2}$ 

3.36 RATIO

GEAR REDUCER ASSY. COMPLETE BILL OF MATERIAL No.'s

## SECTION 'B-B'

ITEM \*1 REMOVED FOR CLARITY

SCREW, RD HD DRIVE \*2 x 1/4"

NATIONAL OILWELL VARCO

GEAR REDUCER ASSEMBLY

250T-5 PLUNGER PUMP

ENGINEERING, McALESTER, OKLAHOMA

1713981

SHEET 1 OF 1

PLATE, NAME & INSTRUCTION

PLUG, MAGNETIC DRAIN 11/4

BEARING, PINION SHAFT

CAP, BREATHER \*S-183

EXCLUDER, BRG

'					70020	720					CAF, DINLATTILIT "3"103	44	
16			•		70004	43-11					SCREW, HEX HD CAP 3/4" x 23/4"	21	
12					70003	395-11					SCREW, HEX HD CAP 1/2"	20	
4					70002	206-11					SCREW, HEX HD CAP 3/8" x 3/4"	19	
2					68740	003					PLUG, STD PIPE %"	18	1
1					68290	800					ELBOW, STD 1" x 90° STREET	17	١,
2					65810	72					PIN, TAPER *10 x 41/2"	16	
1					24031	01					KEY, GEAR 1" x 1" x 31/4"	15	
8					24050	)18					SCREW, HEX HD DRLD $\frac{7}{8}$ " x 4 $\frac{1}{2}$ "	14	
1					24029	990					KEY, PINION $\frac{7}{4}$ " x $\frac{7}{4}$ " x 4"	13	
1					171362	21					RETAINER, CRANKSHAFT BRG	12	
6					171362	27					SHIM, BEARING RETAINER .007	11	
6					171362	25					SHIM, BEARING RETAINER .005	10	
2					171362	20					SHIM, BEARING RETAINER .020	9	
1					171360	)5					CAP, H.S. PINION BRG OPEN	8	
1					171360	)4					CAP, H.S. PINION BRG BLIND	7	
1					110821	0					GASKET, INSPECTION COVER	6	
1					1108110	0					COVER, INSPECTION	5	
1					78172	00-68					GASKET, LOCTITE PLASTIC	4	
1	1713682	1713622	1713602	1713	602	1713	602	1713602	1713602	1713602	HOUSING CPT, GEAR REDUCER	3	
1	1713684	1713619	1713614	1713	624	1713	617	1713616	1713613	1713612	PINION	2	
1	1713683	1713618	1713609		623	_	607	1713608	1713610	1713611	GEAR	1	
TY REQU		PART NO.	PART NO.		NO.		T NO.	PART NO.	PART NO.	PART NO.	DESCRIPTION /MAT'L./SPEC.	ITEM NO.	
	1713637	G1713635	1713632	1713	636	1713	3634	1713633	1713631	1713630			

LIST OF MATERIAL

3.25 RATIO | 2.89 RATIO

2.27 RATIO

HOUSTON, TEXAS U.S.A.

SIZE REFERENCE No. DRAWING No.

1/8 EST WT

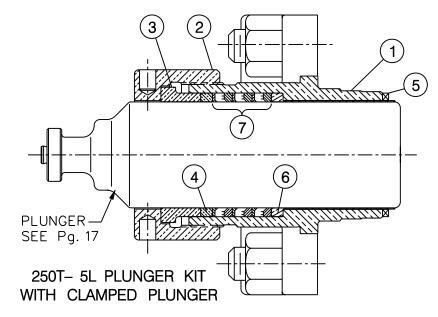


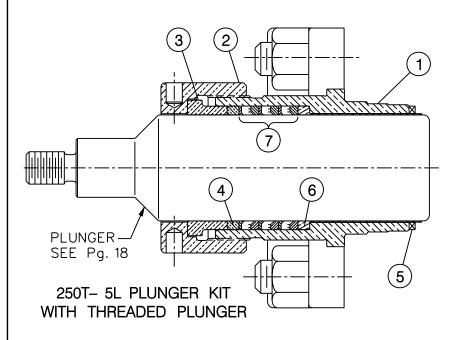
26

25

24 23

22





1	08423022	SEAL, STUFFING BOX	5
2	1713902	33/8" WASHER	
2	1712098	31/2" WASHER	1
2	1713901	3%" WASHER	
2	1713900	3¾" WASHER	1
2	1713899	3%" WASHER	] ,
2	1712100	4" WASHER	4
2	1713898	41/8" WASHER	
2	1713897	4 <sup>1</sup> / <sub>4</sub> " WASHER	]
2	1713896	43/8" WASHER	
2	1713895	41/2" WASHER	
1	1713885	3%" GLAND	
1	1713886	$3\frac{1}{2}$ " GLAND	
1	1713887	3%" GLAND	
1	1713888	3¾" GLAND	
1	1713889	3%" GLAND	3
1	1713890	4" GLAND	
1	1713891	41/8" GLAND	
1	1713892	4 <sup>1</sup> / <sub>4</sub> " GLAND	
1	1713893	4 <sup>3</sup> / <sub>8</sub> " GLAND	
1	1713894	$4\frac{1}{2}$ " GLAND	
1	1713865	NUT, ADJUSTING	2
1	17138582	$3\frac{3}{8}$ " PLG'R x $4\frac{1}{4}$ " BORE STUFFING BOX	]
1	17138582	$3\frac{1}{2}$ " PLG'R x $4\frac{1}{4}$ " BORE STUFFING BOX	
1	17138572	$3\%$ " PLG'R × $4\frac{1}{2}$ " BORE STUFFING BOX	]
1	17138572	$3\frac{3}{4}$ " PLG'R x $4\frac{1}{2}$ " BORE STUFFING BOX	
1	17138562	3%" PLG'R × $4%$ " BORE STUFFING BOX	1 *
1	17138562	4" PLG'R x 4¾" BORE STUFFING BOX	]
1	17138552	$4\frac{1}{8}$ " PLG'R x 5" BORE STUFFING BOX	]
1	17138552	41/4" PLG'R x 5" BORE STUFFING BOX	]
1	17138542	$4\frac{3}{8}$ " PLG'R x $5\frac{1}{4}$ " BORE STUFFING BOX	]
1	17138542	$4\frac{1}{2}$ " PLG'R x $5\frac{1}{4}$ " BORE STUFFING BOX	
QTY REQ'D	PART NO.	DESCRIPTION	ITEM NO.
		LIST OF MATERIAL	

250T- 5L PLUNGER KIT

1	64223361	$3\frac{3}{8}$ " 850-N UNIVERSAL PACKING					
1	6422343	31/2" 850-N UNIVERSAL PACKING					
1	6422362	35/8" 850-N UNIVERSAL PACKING					
1	6422368	3¾" 850-N UNIVERSAL PACKING					
1	6422363	3%" 850-N UNIVERSAL PACKING	7				
1	6422346	4" 850-N UNIVERSAL PACKING	] ′				
1	6422364	$4\frac{1}{8}$ " 850-N UNIVERSAL PACKING					
1	6422365	$4\frac{1}{4}$ " 850-N UNIVERSAL PACKING					
1	6422366	43/8" 850-N UNIVERSAL PACKING					
1	6422348	41/2" 850-N UNIVERSAL PACKING					
1	1713934	3¾" SLEEVE WASHER					
1	1713933	31/2" SLEEVE WASHER					
1	1713932	35%" SLEEVE WASHER					
1	1713931	3¾" SLEEVE WASHER					
1	1713930	3⅓" SLEEVE WASHER	6				
1	1713929	4" SLEEVE WASHER					
1	1713928	4/8" SLEEVE WASHER					
1	1713927	41/4" SLEEVE WASHER					
1	1713926	43%" SLEEVE WASHER					
1	1713925	$4\frac{1}{2}$ " SLEEVE WASHER					
QTY REQ'D	PART NO.	DESCRIPTION	ITEM NO.				
	LIST OF MATERIAL						

\* ALL STUFFING BOXES LISTED USE RETAINER 1713834.

6 USE ONLY WITH CERAMIC PLUNGER.
REPLACE ONE OF ITEM #4 WITH ITEM #6.



HOUSTON, TEXAS U.S.A. ENGINEERING, MCALESTER, OKLAHOMA

TITLE ASSY., PLUNGER KIT-(AL.BRZ.)

250T-5L TRIPLEX PUMP

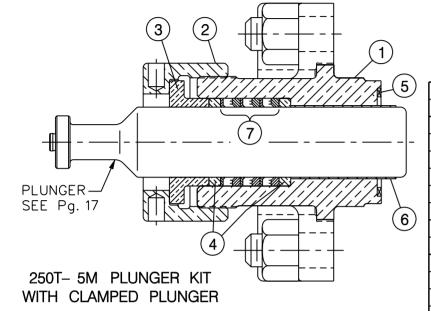
SIZE REFERENCE NO LORAWING NO. REFY

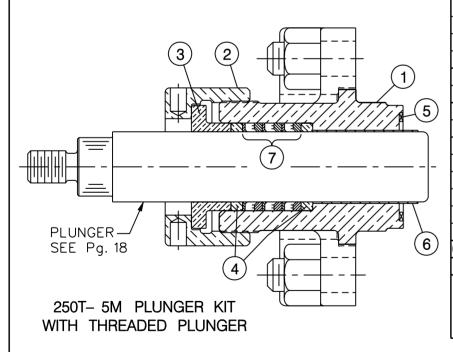
SIZE REFERENCE No. DRAWING No. 1713982 REV

SCALE 1 / 4 EST WT

250T- 5L PLUNGER KIT

SHEET 1 OF 1





1	2410031342	25/8"-23/8" SEAL, STUFFING BOX	5
1	2410031347	31/4"-23/4" SEAL, STUFFING BOX	L
2	17160912	2¾" WASHER	]
2	17160942	2½" WASHER	]
2	1713057	2%" WASHER	
2	1712095	2¾" WASHER	
2	1713903	2½" WASHER	] 4
2	1712096	3" WASHER	
2	1711099	31/8" WASHER	
2	1711072	31/4" WASHER	
1	17160902	23/8" GLAND	
1	17160932	2½" GLAND	
1	1713056	25/8" GLAND	
1	1713089	2¾'' GLAND	]
1	1713907	2 %" GLAND	] 3
1	1712090	3'' GLAND	]
1	1713906	31/8" GLAND	
1	1713905	3 <sup>1</sup> / <sub>4</sub> " GLAND	
1	1712025	2%" - 2%"NUT, ADJUSTING	
1	1712065	$3\frac{1}{4}$ " - $2\frac{3}{4}$ " NUT, ADJUSTING	2
1	17160762	$2\frac{3}{8}$ " PLG'R x $3\frac{1}{4}$ " BORE STUFFING BOX	
1	17160762	$2\frac{1}{2}$ " PLG'R x $3\frac{1}{4}$ " BORE STUFFING BOX	
1	17160772	$2\frac{5}{8}$ " PLG'R x $3\frac{1}{2}$ " BORE STUFFING BOX	
1	17160782	$2\frac{3}{4}$ " PLG'R x $3\frac{3}{4}$ " BORE STUFFING BOX	1 *
1	17160782	2%" PLG'R x 3%" BORE STUFFING BOX	
1	17160782	3" PLG'R x 3¾" BORE STUFFING BOX	
1	1713859	$3/_8$ " PLG'R x $4/_8$ " BORE STUFFING BOX	]
1	1713859	$3\frac{1}{4}$ " PLG'R x $4\frac{1}{8}$ " BORE STUFFING BOX	
QTY REQ'D	PART NO.	DESCRIPTION	ITEM NO.
		LIST OF MATERIAL	

250T- 5M PLUNGER KIT

1	6422359	23/8" 850-N UNIVERSAL PACKING					
1	6422333	21/2" 850-N UNIVERSAL PACKING	1				
1	6422335	25/8" 850-N UNIVERSAL PACKING					
1	6422338	2¾" 850-N UNIVERSAL PACKING	7				
1	6422367	$2\frac{1}{8}$ " 850-N UNIVERSAL PACKING	] ′				
1	64223240	3" 850-N UNIVERSAL PACKING					
1	6422341	3/8" 850-N UNIVERSAL PACKING					
1	49010923	31/4" 850-N UNIVERSAL PACKING					
1	17160922	2¾" SLEEVE WASHER					
1	17160952	21/2" SLEEVE WASHER					
1	1713058	25/8" SLEEVE WASHER					
1	1712513	2¾" SLEEVE WASHER	] <u> </u>				
1	1713937	2½" SLEEVE WASHER	] 🐸				
1	1712514	3" SLEEVE WASHER					
1	1713936	31/8" SLEEVE WASHER					
1	1713935	31/4" SLEEVE WASHER					
QTY REQ'(	PART NO.	DESCRIPTION	ITEM NO.				
	LIST OF MATERIAL						

250T- 5M PLUNGER KIT

\*ALL STUFFING BOXES LISTED WILL USE RETAINER 1716034.

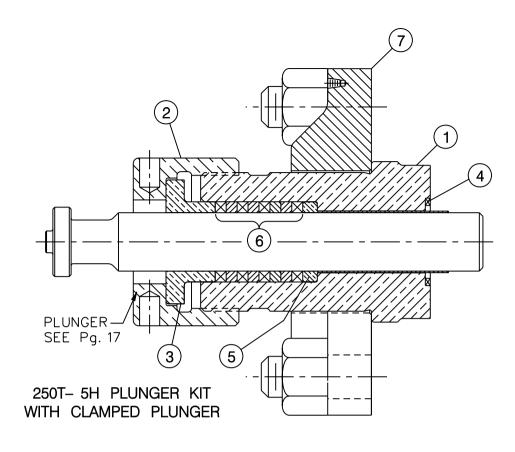
6 USE ONLY WITH CERAMIC PLUNGER.
REPLACE ONE OF ITEM \*4 WITH ITEM \*6.

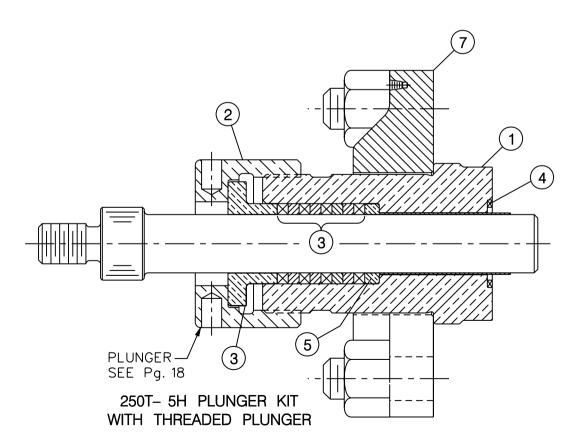
NOYNATIONAL	L OILWELL VARCO
HOUSTON, TEXAS U.S.A.	ENGINEERING, McALESTER, OKLAHOMA

TITLE ASSY., PLUNGER KIT-(AL. BRZ.)
250T- 5M TRIPLEX PUMP

SIZE REFERENCE No. DRAWING No. 1713983 REV

SCALE 1 / 4 EST WT SHEET 1 OF 1






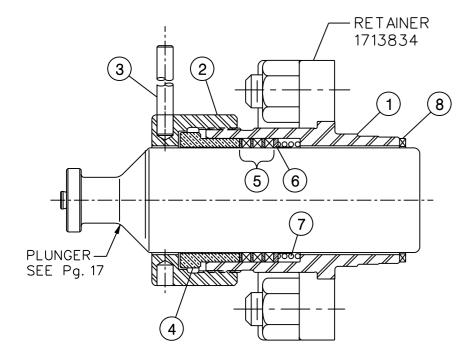
REF.	17133041	2", 17/8" RETAINER, STUFFING BOX				
REF.	1716034	21/4", 21/8" RETAINER, STUFFING BOX	7			
1	6420462	$1\frac{7}{8}$ " 1045 UNIVERSAL PACKING				
1	6420463	2" 1045 UNIVERSAL PACKING	]			
1	6420466	21/8" 1045 UNIVERSAL PACKING	6			
1	6420465 2 <sup>1</sup> / <sub>4</sub> " 1045 UNIVERSAL PACKING					
1	17131012	SLEEVE WASHER				
1	1712554	SLEEVE WASHER	5			
1	1712503	SLEEVE WASHER				
1	1712507	SLEEVE WASHER				
1		2" - 1 $\frac{7}{8}$ " SEAL, STUFFING BOX	4			
1	2410031-342	$2\frac{1}{4}$ "- $2\frac{1}{8}$ " SEAL, STUFFING BOX	+			
1	17131002	1½" GLAND				
1	1712527	2" GLAND	3			
1	7 7 7 7 7					
1	1712052	$2\frac{1}{4}$ " GLAND				
1	1712025	NUT, ADJUSTING	2			
1	1713304-1	2"- 1 $\frac{7}{8}$ " retainer, stuffing box	REF.			
1	1716034	$2\frac{1}{8}$ "- $2\frac{1}{4}$ " retainer, stuffing box				
1	1716071-2	$1\frac{7}{8}$ " PLG'R x $2\frac{3}{4}$ " BORE STUFFING BOX				
1	1716071-2	2" PLG'R x 2¾" BORE STUFFING BOX	] 1			
1	1 1716075-2 21/8" PLG'R x 3" BORE STUFFING BOX					
1	1716075-2	$2\frac{1}{4}$ " PLG'R x 3" BORE STUFFING BOX				
QTY REQ'D	PART NO.	DESCRIPTION	ITEM NO.			
	LIST OF MATERIAL					

250T- 5H PLUNGER KIT

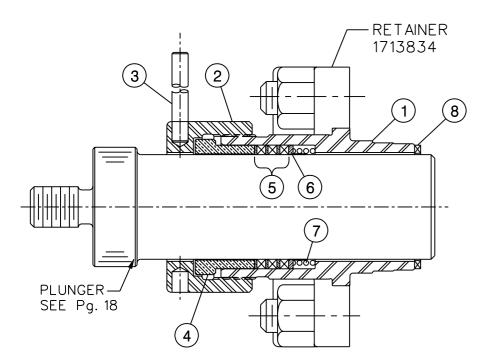
SUSE ONLY WITH CERAMIC PLUNGER







250T- 5L PLUNGER KIT WITH CLAMPED PLUNGER



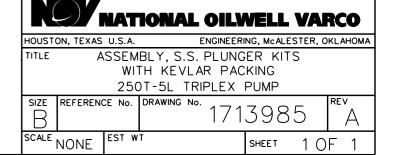
250T- 5L PLUNGER KIT WITH THREADED PLUNGER

		· ·	
1	343-032	33/8" KEVLAR PACKING	
1	342-017	31/2" KEVLAR PACKING	
1	343-031	35/8" KEVLAR PACKING	]
1	343-040	3¾" KEVLAR PACKING	1
1	343-030	3⅓" KEVLAR PACKING	5
1	342-758	4" KEVLAR PACKING	
1	343-029	4 <sup>1</sup> / <sub>8</sub> " KEVLAR PACKING	]
1	343-028	4 <sup>1</sup> / <sub>4</sub> " KEVLAR PACKING	
1	343-027	43/8" KEVLAR PACKING	
1	L342-790	4 <sup>1</sup> / <sub>2</sub> " KEVLAR PACKING	
1	343-023	33/8" GLAND	
1	343-022	31/2" GLAND	
1	343-021	35/8" GLAND	
1	343-020	3¾" GLAND	
1	343-019	3%" GLAND	4
1	343-018	4" GLAND	] +
1	343-017	41/8" GLAND	
1	343-016	4 <sup>1</sup> / <sub>4</sub> " GLAND	
1	343-015	43/8" GLAND	
1	342-174	$4\frac{1}{2}$ " GLAND	
1	342-930	PIN, STUFFING BOX LOCK	3
1	343-013	NUT, ADJUSTING	2
1	343-012	$3\frac{3}{8}$ " PLG'R x $4\frac{1}{4}$ " BORE STUFFING BOX	
1	343-012	$3\frac{1}{2}$ " PLG'R x $4\frac{1}{4}$ " BORE STUFFING BOX	
1	343-011	$3\frac{5}{8}$ " PLG'R x $4\frac{1}{2}$ " BORE STUFFING BOX	
1	343-011	$3\frac{3}{4}$ " PLG'R x $4\frac{1}{2}$ " BORE STUFFING BOX	
1	343-010	$3\frac{1}{8}$ " PLG'R x $4\frac{3}{4}$ " BORE STUFFING BOX	] ,
1	343-010	4" PLG'R x 4¾" BORE STUFFING BOX	] 1
1	343-009	$4\frac{1}{8}$ " PLG'R x 5" BORE STUFFING BOX	
1	343-009	$4\frac{1}{4}$ " PLG'R x 5" BORE STUFFING BOX	
1	343-008	$4\frac{3}{8}$ " PLG'R x $5\frac{1}{4}$ " BORE STUFFING BOX	]
1	343-008	$4\frac{1}{2}$ " PLG'R x $5\frac{1}{4}$ " BORE STUFFING BOX	
QTY REQ'D	PART NO		ITEM NO.
		LIST OF MATERIAL	

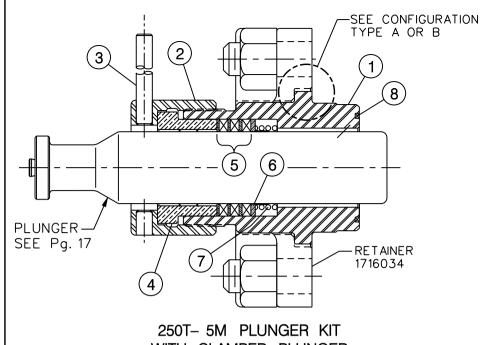
250T- 5L PLUNGER KIT

1	08423022	SEAL, STUFFING BOX	8
1	342-007	$3\frac{1}{2}$ "- $3\frac{3}{8}$ " SPRING	
1	343-025	3¾''-3%'' SPRING	
1	342-269	4" -37/8" SPRING	7
1	343-024	4 <sup>1</sup> / <sub>4</sub> ''-4 <sup>1</sup> / <sub>8</sub> '' SPRING	
1	342-272	$4\frac{1}{2}$ "- $4\frac{3}{8}$ " SPRING	
1	343-039	3¾" FOLLOWER	
1	342-028	$3\frac{1}{2}$ " FOLLOWER	
1	343-038	35/8" FOLLOWER	
1	343-041	3¾" FOLLOWER	
1	343-037	3⅓" FOLLOWER	6
1	342-360	4" FOLLOWER	
1	343-036	4½" FOLLOWER	
1	343-035	41/4" FOLLOWER	
1	343-034	43/8" FOLLOWER	
1	342-392	4½" FOLLOWER	
QTY REQ'D	PART NO.	DESCRIPTION	ITEM NO.
		LIST OF MATERIAL	

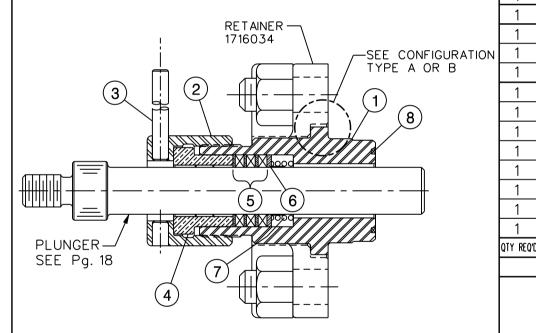
250T- 5L PLUNGER KIT



14

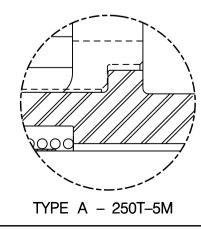


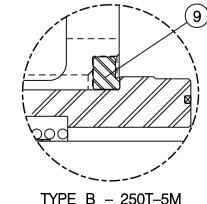
# WITH CLAMPED PLUNGER



250T- 5M PLUNGER KIT WITH THREADED PLUNGER

PLUNGER SIZE	RETAINER / ADAPTER CONFIG. SEE DETAIL FOR TYPE
23/8''	TYPE B
21/2"	TYPE B
25/8''	TYPE B
2¾''	TYPE B
2 1/8''	TYPE B
3''	TYPE B
31/8''	TYPE A
31/4"	TYPE A







23/8" KEVLAR PACKING

25/4" KEVLAR PACKING

2%" KEVLAR PACKING

31/2" KEVLAR PACKING

31/4" KEVLAR PACKING

PIN. STUFFING BOX LOCK

 $2\frac{1}{2}$ " -  $2\frac{3}{8}$ " NUT, ADJUSTING

 $3^{1}/_{4}^{"}$  -  $3^{1}/_{8}^{"}$  NUT, ADJUSTING

LIST OF MATERIAL

25/4" NUT, ADJUSTING

23/4" PLG'R x 31/4" BORE STUFFING BOX

 $2\frac{1}{2}$ " PLG'R x  $3\frac{1}{4}$ " BORE STUFFING BOX

25%" PLG'R x 35%" BORE STUFFING BOX

23/4" PLG'R x 33/4" BORE STUFFING BOX

2%" PLG'R x 3%" BORE STUFFING BOX

 $3\frac{1}{8}$ " PLG'R x  $4\frac{1}{8}$ " BORE STUFFING BOX

 $3\frac{1}{4}$ " PLG'R x  $4\frac{1}{8}$ " BORE STUFFING BOX

DESCRIPTION

PLG'R x 33/4" BORE STUFFING BOX

2%" GLAND

21/2" GLAND

25/8" GLAND

23/4" GLAND

2%" GLAND

31/8" GLAND

31/4" GLAND

GLAND

3''

KEVLAR PACKING

KEVLAR PACKING

KEVLAR PACKING

342-752 342-004

342-753

342-018

342-754

342-019

342-755

342-843

342-122

342-006

342-123

342-022

342-124

342-023

342-125

343-044

342-930

342-916

342-928

342-927

342-915

342-915

342-952

342-924

342-924

342-924

343-042

343-042

PART NO

250T- 5M PLUNGER KIT

LTR	DESCRIPTION OF CHANGE	MADE CHKD	DATE	APPROVED	M NO
Α	CORRECTED VIEWS & DATA	WFL RPQ	2.14.05		

5

4

3

ITEM NO.

3"- 23/4" SPRING 342-008  $3\frac{1}{4}$ " -  $3\frac{1}{8}$ " SPRING 342-268 342-354 2¾" FOLLOWER 342-002 21/2" FOLLOWER 1 25/4" FOLLOWER 342-355 2¾" FOLLOWER 342-014 1 342-356 2½" FOLLOWER 1 342-015 **FOLLOWER** 31/2" FOLLOWER 1 342-357 343-045 3 ¼" FOLLOWER QTY REQ'D DESCRIPTION PART NO. LITEM NO

342-933

NONE USED

2410031342

2410031347

342-000

342-270

1

LIST OF MATERIAL

3"-23/8" ADAPTER

 $3^{1}/_{4}^{11}-2^{1}/_{8}^{11}$  ADAPTER

 $2\frac{1}{2}$ " -  $2\frac{3}{8}$ " SPRING

25/8" SPRING

25/8"-23/8" SEAL, STUFFING BOX

31/4"-234" SEAL. STUFFING BOX

9

(15)

250T- 5M PLUNGER KIT

HOUSTON, TEXAS U.S.A.

SCALE NONE

SIZE REFERENCE No. DRAWING No.

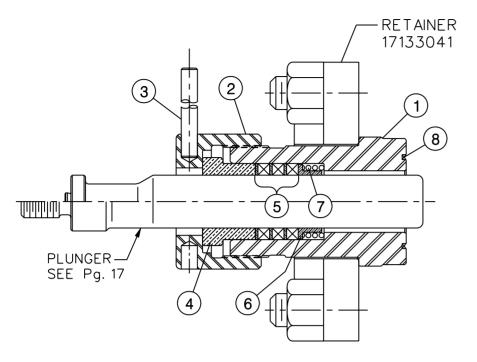
NATIONAL OILWELL VARCO

ASSEMBLY, S.S. PLUNGER KITS WITH KEVLAR PACKING 250T-5M TRIPLEX PUMP

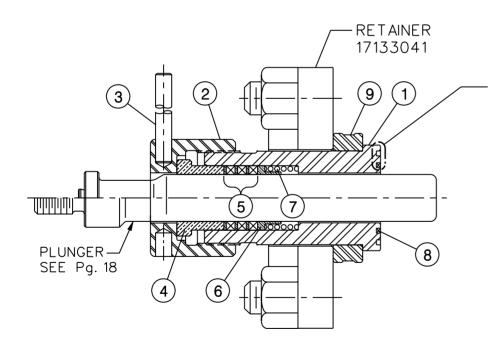
ENGINEERING, McALESTER, OKLAHOMA

13986

SHEET 1 OF



250T- 5H 21/4" PLUNGER KIT WITH CLAMPED OR THREADED PLUNGER



250T- 5H  $2\frac{1}{8}$ ", 2" &  $1\frac{7}{8}$ " PLUNGER KIT WITH CLAMPED OR THREADED PLUNGER


STUFFING BOX 342-948 ONLY HAS ONE (1) SEAL GROOVE.

STUFFING L342-908
IS CUT WITH AN EXTRA
SEAL GROOVE. ONLY ONE
SEAL IS REQUIRED.

	. 7.40 007	ol/ II ou a 47/ II ADADTED CTUEFING DOV					
1	L342-907		9				
1	2410031-334	2" & 17/8" SEAL, STUFFING BOX	8				
1	2410031-342	$2\frac{1}{4}$ " & $2\frac{1}{8}$ " SEAL, STUFFING BOX					
1	L342-260	$2\frac{1}{8}$ ", 2" & $1\frac{7}{8}$ " SPRING $2\frac{1}{4}$ " SPRING	7				
1	342-000		,				
1	L342-367						
1	L342-368	2" FOLLOWER	6				
1	342-353	21/8" FOLLOWER					
1	342-001	2 <sup>1</sup> / <sub>4</sub> " FOLLOWER					
1	L342-767	1½" KEVLAR PACKING					
1	342-768 2" KEVLAR PACKING						
1	342-751	· •					
1	342-003	21/4" KEVLAR PACKING					
1	L342-167	17/8" GLAND					
1	L342-168	2" GLAND	4				
1	342-121 2 <sup>1</sup> / <sub>8</sub> " GLAND						
1	342-005	2/4" GLAND					
1	342-914	$2\frac{1}{8}$ ", 2" & $1\frac{7}{8}$ " PIN	3				
1	342-930	21/4" PIN	ا				
1	L342-913	$2\frac{1}{8}$ ", 2" & $1\frac{7}{8}$ " ADJUSTING NUT	2				
1	342-916	21/4" ADJUSTING NUT	-				
1	L343-908	1½" PLG'R x 2¾" BORE STUFFING BOX					
1	L342-908	2" PLG'R x 2¾" BORE STUFFING BOX	1				
1	342-948						
1	342-915	21/4" PLG'R x 31/4" BORE STUFFING BOX					
QTY REQ'D			ITEM NO.				
<u> </u>		LIST OF MATERIAL					

LTR

250T- 5H PLUNGER KIT

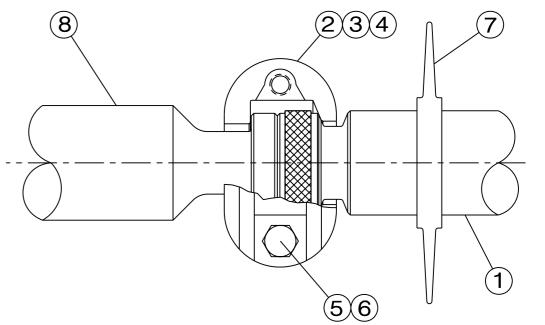


(16)


	BILL OF MATERIAL				
ITEM	PART NO.	DESCRIPTION			
1	340-019	INTERMEDIATE ROD STAINLESS			
2	1716037	CLAMP CPT.			
3	1716035	BOLT HALF			
4	1716036	THREAD HALF			
5	700031211	SCREW, H.H. CAP			
6	7616050 WASHER, SPRING LOCK				
7	1717016	BAFFLE, INTERMEDIATE ROD			

PLUN	PLUNGERS FOR STRAIGHT / TAPER CLAMPS							
	250T - 5L							
ITEM	M PART NO. DESCRIPTION							
8	340-287	41/2" CARBIDE PLUNGER						
	340-286	43/8" CARBIDE PLUNGER						
	340-285	4 <sup>1</sup> / <sub>4</sub> " Carbide Plunger						
	340-284	4 <sup>1</sup> / <sub>8</sub> " Carbide Plunger						
	340-204	4" CARBIDE PLUNGER						
	340-283	37/8" CARBIDE PLUNGER						
	340-203	3¾" CARBIDE PLUNGER						
	340-282	35/8" CARBIDE PLUNGER						
	340-010	31/2" CARBIDE PLUNGER						
	340-281	33/8" CARBIDE PLUNGER						
	2	50T – 5M						
	340-004	3 <sup>1</sup> / <sub>4</sub> " CARBIDE PLUNGER						
	340-295	31/8" CARBIDE PLUNGER						
	340-012	3" CARBIDE PLUNGER						
	340-296	2½" CARBIDE PLUNGER						
	340-011	2¾" CARBIDE PLUNGER						
	340-202	25/8" CARBIDE PLUNGER						
	340-150	21/2" CARBIDE PLUNGER						
	340-201	2¾" CARBIDE PLUNGER						
	2	250T – 5H						
	340-149	2 <sup>1</sup> / <sub>4</sub> " CARBIDE PLUNGER						
	340-200	21/8" CARBIDE PLUNGER						
	L340-148	2" CARBIDE PLUNGER						
	L340-147	17/8" CARBIDE PLUNGER						

PLUNGERS FOR STRAIGHT / TAPER CLAMPS									
	250T - 5L								
ITEM	PART NO. DESCRIPTION								
8	1713706	41/2" CERAMIC PLUNGER							
0	1713705	43/8" CERAMIC PLUNGER							
	1713704	41/4" CERAMIC PLUNGER							
	1713703	41/8" CERAMIC PLUNGER							
	1716066	4" CERAMIC PLUNGER							
	1713702	3½" CERAMIC PLUNGER							
	1716065	3¾" CERAMIC PLUNGER							
	1713701	35/8" CERAMIC PLUNGER							
	1716064	31/2" CERAMIC PLUNGER							
	1713700	33/8" CERAMIC PLUNGER							
250T – 5M									
	1716063	31/4" CERAMIC PLUNGER							
	1713707	31/8" CERAMIC PLUNGER							
	1716062	3" CERAMIC PLUNGER							
	1713708	21/8" CERAMIC PLUNGER							
	1716060	2¾" CERAMIC PLUNGER							
	1716059	25/8" CERAMIC PLUNGER							
	1716058	21/2" CERAMIC PLUNGER							
	1716057	23/8" CERAMIC PLUNGER							
		250T – 5H							
	1716056	21/4" CERAMIC PLUNGER							
	1716055	21/8" CERAMIC PLUNGER							
	1716054	2" CERAMIC PLUNGER							
	1716053	17/8" CERAMIC PLUNGER							



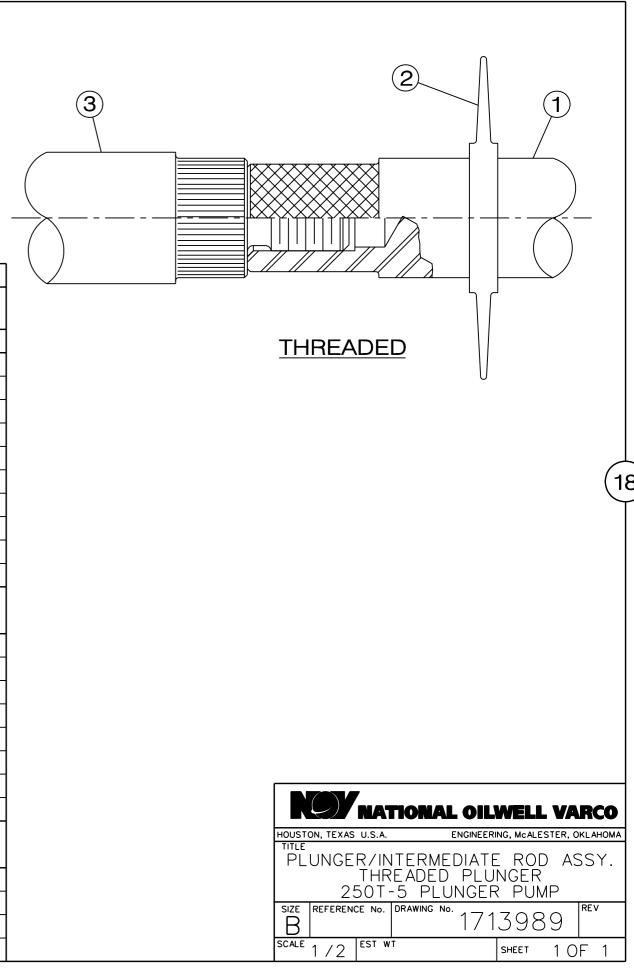
STRAIGHT / TAPER CLAMP




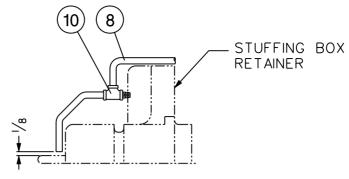
BILL OF MATERIAL					
ITEM	PART NO.	DESCRIPTION			
1	340-023	INTERMEDIATE ROD STAINLESS			
2	1717016	BAFFLE, INTERMEDIATE ROD			

PLUN	PLUNGERS FOR STRAIGHT / TAPER CLAMPS						
	250T - 5L						
ITEM	PART NO. DESCRIPTION						
3	340-294	41/2" CARBIDE PLUNGER					
	340-293	43/8" CARBIDE PLUNGER					
	340-292	41/4" CARBIDE PLUNGER					
	340-291	41/8" CARBIDE PLUNGER					
	340-199	4" CARBIDE PLUNGER					
	340-290	37/8" CARBIDE PLUNGER					
	340-198	3¾" CARBIDE PLUNGER					
	340-289	35/8" CARBIDE PLUNGER					
	340-197	31/2" CARBIDE PLUNGER					
	340-288	33/8" CARBIDE PLUNGER					
	2	50T – 5M					
	340-196	3 <sup>1</sup> / <sub>4</sub> " CARBIDE PLUNGER					
	340-297	31/8" CARBIDE PLUNGER					
	340-195	3" CARBIDE PLUNGER					
	340-298	21/8" CARBIDE PLUNGER					
	340-194	2¾" CARBIDE PLUNGER					
	340-193	25/8" CARBIDE PLUNGER					
	340-192	2 <sup>1</sup> / <sub>2</sub> " Carbide Plunger					
	340-191	23/8" CARBIDE PLUNGER					
	250T – 5H						
	340-190	2 <sup>1</sup> / <sub>4</sub> " CARBIDE PLUNGER					
	340-189	21/8" CARBIDE PLUNGER					
	L340-188	2" CARBIDE PLUNGER					
	L340-187	1½" CARBIDE PLUNGER					

PLUNGERS FOR STRAIGHT / TAPER CLAMPS								
	250T – 5L							
ITEM	PART NO. DESCRIPTION							
3	1713715	41/2" CERAMIC PLUNGER						
3	1713714	43/8" CERAMIC PLUNGER						
	1713713	41/4" CERAMIC PLUNGER						
	1713712	41/8" CERAMIC PLUNGER						
	1712082	4" CERAMIC PLUNGER						
	1713711	37/8" CERAMIC PLUNGER						
	1712081	3¾" CERAMIC PLUNGER						
	1713710	35/8" CERAMIC PLUNGER						
	1712080	3 <sup>1</sup> / <sub>2</sub> " CERAMIC PLUNGER						
	1713709	33/8" CERAMIC PLUNGER						
		250T - 5M						
	1712079	3 <sup>1</sup> / <sub>4</sub> '' CERAMIC PLUNGER						
	1713716	31/8" CERAMIC PLUNGER						
	1712078	3" CERAMIC PLUNGER						
	1713717	21/8" CERAMIC PLUNGER						
	1712042	2¾" CERAMIC PLUNGER						
	1712588	25/8" CERAMIC PLUNGER						
	1712041	21/2" CERAMIC PLUNGER						
	1712337	23/8" CERAMIC PLUNGER						
		250T – 5H						
	1712040	21/4" CERAMIC PLUNGER						
	1712331	21/8" CERAMIC PLUNGER						
	1712039	2" CERAMIC PLUNGER						
	1712459	17/8" CERAMIC PLUNGER						





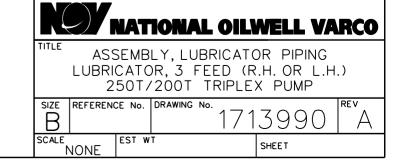


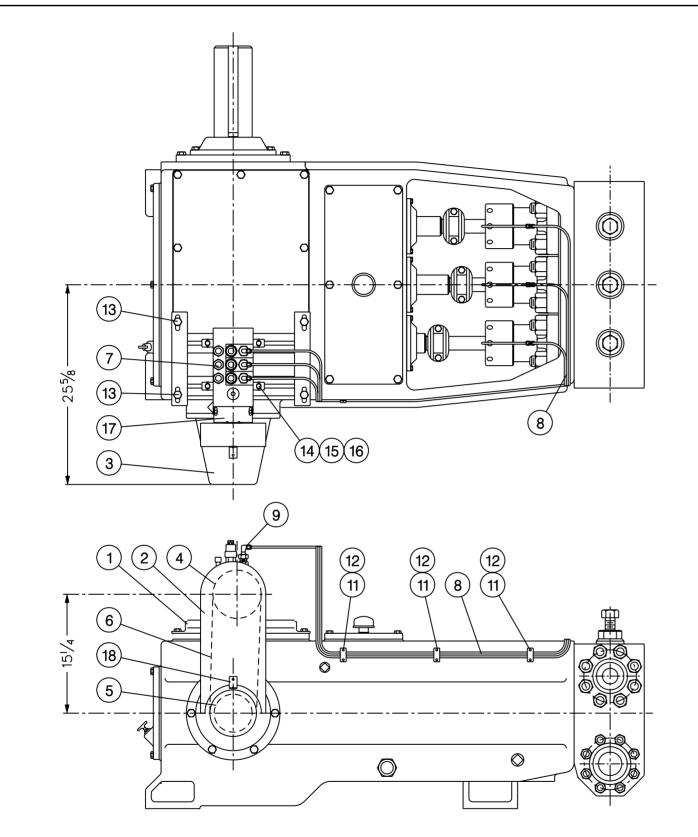
#### DETAIL OF DRIP LUBE PIPING

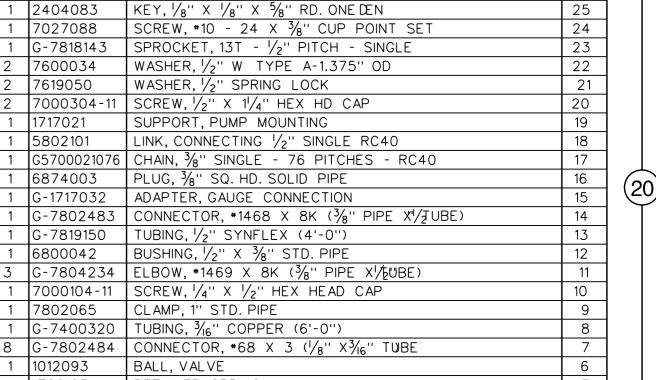
SCALE: NONE

1 1790074 1790051 BRACKET, LUBRICATOR GUARD - BOTTOM 18 1 1790051 1790051 BRACKET, LUBRICATOR GUARD - TOP 17 4 6300070 6300070 NUT, HEX ½6" 16 20 7600032 7600032 WASHER, ½" N TYPE A 1.062 O.D. 15 4 7000260-11 7000260-11 SCREW, HEX HEAD CAP ½6 2" LG. 14 4 7000306-11 7000306-11 SCREW, HEX HEAD CAP ½7 LG. 13 6 7168073 7168073 SCREW, HEX HEAD 8-32 x 1½4" LG. 13 7802200 7802200 CLIP, MULTI-LINE TUBING 11  3 7802200 7802200 CLIP, MULTI-LINE TUBING 11  3 64226988 FEE, ¼4" TUBE x ¼4" TUBE x ¼4" N.P.T S.S. 10 6 64699402 TUBING, STAINLESS STEEL ¼8" O.D. x .035 WALL 18 10 7400420 TUBING, COPPER ¼4" O.D. x .035 WALL 19 N.P.T. 1						
4 6300070 6300070 NUT, HEX \$\frac{\chi_6}{\chi_6}\$" 16 20 7600032 7600032 WASHER, \$\frac{\chi_2}{\chi_6}\$" N TYPE A 1.062 O.D. 15 4 7000260-11 7000260-11 SCREW, HEX HEAD CAP \$\frac{\chi_6}{\chi_6} \times 2" \times 1.062 O.D. 15 6 7168073 7168073 SCREW, HEX HEAD CAP \$\frac{\chi_6}{\chi_6} \times 2" \times 1.062 O.D. 13 6 7168073 7168073 SCREW, HEX HEAD CAP \$\frac{\chi_2}{\chi_2} \times 1.062 O.D. 13 6 7802200 7802200 CLIP, MULTI-LINE TUBING 11 7 802200 7802200 CLIP, MULTI-LINE TUBING 11 7 10 7 25854704 TEE, \$\frac{\chi_4}{\chi_4}\$ TUBE \$\times \frac{\chi_4}{\chi_4}\$ " N.P.T S.S. 10 6 64226988 ELBOW, 90° \$\times \frac{\chi_4}{\chi_4}\$ " TUBE \$\times \frac{\chi_4}{\chi_4}\$ " N.P.T S.S. 10 6 64699402 TUBING, STAINLESS STEEL \$\frac{\chi_4}{\chi_4}\$ " O.D. \$\times .035 WALL 10 7 400420 TUBING, STAINLESS STEEL \$\frac{\chi_4}{\chi_4}\$ " O.D. \$\times .035 WALL 10 7 7811071 7811071 LUBRICATOR, 3 FEED (LH) 7811071 LUBRICATOR, 3 FEED (LH) 7811071 T131021 T13021 SHEAVE, DRIVER 6" PD 5 1 7200020 7200020 SHEAVE, DRIVER 6" PD 5 1 7200020 7200020 SHEAVE, LUBRICATOR BELT (INCL. ITEMS 17 & 18) 2 1 1717216 1717216 GUARD, LUBRICATOR BELT (INCL. ITEMS 17 & 18) 2 1 G1717615 BRACKET, LUBRICATOR BELT (INCL. ITEMS 17 & 18) 10 10 10 171605 PART No. DESCRIPTION / MATERIAL / SPECIFICATION ITEM NO. 10 1717422R 10 17171722R 10 17171722R 10 17171722R 10 17171722R 10 171717122R 10 171717122R 10 17171722R 10 17171722R 10 171717122R 10 17171717122R 10 171717122R 10 171717122R 10 171717122R 10 171717122R 10 171717112R	1					
Temperature	1	1790051	1790051	· · · · · · · · · · · · · · · · · · ·	17	
4   7000260-11   7000260-11   SCREW, HEX HEAD CAP 7/6x 2" LG.	4	6300070	6300070	NUT, HEX 7/6"	16	
4	20	7600032	7600032	WASHER, $\frac{1}{2}$ " N TYPE A 1.062 O.D.	15	
Time	4	7000260-11	7000260-11	SCREW, HEX HEAD CAP 1/16x 2" LG.	14	
3	4	7000306-11	7000306-11	SCREW, HEX HEAD CAP 1/2" x 13/4" LG.	13	
3   25854704   TEE,  /4" TUBE x  /4" TUBE x  /4" N.P.T S.S.   10   3   64226988   ELBOW, 90° x  /4" TUBE x  /4" N.P.T.   5   5   7804080   ELBOW, 90° x  /4" TUBE x  /4" N.P.T.   9   64699402   TUBING, STAINLESS STEEL  /4" O.D. x .035 WALL   8   7400420   TUBING, COPPER  /4" O.D. x .032 WALL   7400420   TUBING, COPPER  /4" O.D. x .032 WALL   7811071   T811071   LUBRICATOR, 3 FEED (ILH)   7   7   7   7   7   7   7   7   7	6	7168073	7168073	SCREW, HEX HEAD *8-32 x 1/4" TYPE F SELF TAPPING	12	
G7819165   TEE, \( \frac{1}{4}\) TUBE \( \times \frac{1}{4}\) N.P.T.   O	3	7802200	7802200	CLIP, MULTI-LINE TUBING	11	
G7819165   TEE, ¼" TUBE x ¼" TUBE x ¼" N.P.T.     G7819165   TEE, ¼" TUBE x ¼" N.P.T.     G84226988   ELBOW, 90° x ¼" TUBE x ½" N.P.T.     G4699402   TUBING, STAINLESS STEEL ¼" O.D. x .035 WALL     T811072   7811072   LUBRICATOR, 3 FEED (LH)     T811071   7811071   LUBRICATOR, 3 FEED (RH)     T7400420   TUBING, COPPER ¼" O.D. x .032 WALL     T811071   7811071   LUBRICATOR, 3 FEED (RH)     T811071   7811071   LUBRICATOR, 3 FEED (RH)     T7400420   T14004   T14004     T7400420   T14004   T14004     T811071   T14004   T14004     T811071   T14004   T14004     T7400420   T14004   T1400	7	7 25854704   TEE, 1/4" TUBE x 1/4" TUBE x 1/4" N.P.T S.S.		TEE, $\frac{1}{4}$ " TUBE x $\frac{1}{4}$ " TUBE x $\frac{1}{4}$ " N.P.T S.S.	10	
7804080   ELBOW, 90° x \( \frac{1}{4}\) TUBE x \( \frac{1}{8}\) N.P.T.   9	3		G7819165	TEE, 1/4" TUBE x 1/4" TUBE x 1/4" N.P.T.	1 ''	
7804080   ELBOW, 90° x 1/4" TUBE x 1/8" N.P.T.	7	64226988		ELBOW, 90° x 1/4" TUBE x 1/8" N.P.T S.S.		
Tubing, Copper 1/4" o.d. x .032 Wall   Tubing, Copper 1	3		7804080	ELBOW, 90° x 1/4" TUBE x 1/8" N.P.T.	9	
TUBING, COPPER   1	05 57	64699402		TUBING, STAINLESS STEEL 1/4" O.D. x .035 WALL	ا ۾ ا	
T811071	25 F1		7400420	TUBING, COPPER 1/4" O.D. x .032 WALL	0	
7811071   7811071   LUBRICATOR, 3 FEED (RH)   1 4712530   4712530   BELT, V - 2530   6		7811072	7811072	LUBRICATOR, 3 FEED (LH)	7	
1 1713021 1713021 SHEAVE, DRIVER 6" PD 5 1 7200020 7200020 SHEAVE, LUBRICATOR 6.2" PD 4 1 1713112 1713112 COVER, CRANKSHAFT EXTENSION 3 1 1717216 1717216 GUARD, LUBRICATOR BELT (INCL. ITEMS 17 & 18) 2 1 G1717615 G1717615 BRACKET, LUBRICATOR DESCRIPTION 1 01Y REOD PART NO. DESCRIPTION / MATERIAL / SPECIFICATION ITEM NO.  LUBRICATOR ASSY. COMPLETE WITH STANLESS STEEL LINES P/N 1717422R P/N 1717422R	'	7811071	7811071	LUBRICATOR, 3 FEED (RH)	1 ′	
1       7200020       7200020       SHEAVE, LUBRICATOR 6.2" PD       4         1       1713112       1713112       COVER, CRANKSHAFT EXTENSION       3         1       1717216       1717216       GUARD, LUBRICATOR BELT (INCL. ITEMS 17 & 18)       2         1       G1717615       G1717615       BRACKET, LUBRICATOR       1         01Y RE00       PART No.       DESCRIPTION / MATERIAL / SPECIFICATION       ITEM NO.         LUBRICATOR ASSY. COMPLETE WITH STANLESS STEEL LINES P/N 1717422R       LUBRICATOR ASSY. COMPLETE WITH COPPER LINES P/N 1717422R       COMPLETE WITH COPPER LINES P/N 1717422R	1	4712530	4712530	BELT, V - 2530	6	
1       1713112       1713112       COVER, CRANKSHAFT EXTENSION       3         1       1717216       1717216       GUARD, LUBRICATOR BELT (INCL. ITEMS 17 & 18)       2         1       G1717615       G1717615       BRACKET, LUBRICATOR       1         01Y REOD       PART No.       DESCRIPTION / MATERIAL / SPECIFICATION       ITEM NO.         LUBRICATOR ASSY. COMPLETE WITH STAINLESS STEEL LINES P/N 1717422R       COMPLETE WITH COPPER LINES P/N 1717422R       COMPLETE WITH COPPER LINES P/N 1717422R	1	1713021	1713021	SHEAVE, DRIVER 6" PD	5	
1       1717216       1717216       GUARD, LUBRICATOR BELT (INCL. ITEMS 17 & 18)       2         1       G1717615       G1717615       BRACKET, LUBRICATOR       1         0TY REOD       PART No.       DESCRIPTION / MATERIAL / SPECIFICATION       ITEM NO.         LUBRICATOR ASSY, COMPLETE WITH STANLESS STEEL LINES P/N 1717422R       LUBRICATOR ASSY, COMPLETE WITH COPPER LINES P/N 1717422R       COMPLETE WITH COPPER LINES P/N 1717422R	1	7200020	7200020	SHEAVE, LUBRICATOR 6.2" PD	4	
1 G1717615 G1717615 BRACKET, LUBRICATOR 1  OTY REOD PART NO. DESCRIPTION / MATERIAL / SPECIFICATION ITEM NO.  LUBRICATOR ASSY. COMPLETE WITH STANLESS STEEL LINES P/N 1717422RS P/N 1717422R	1	1713112	1713112	COVER, CRANKSHAFT EXTENSION	3	
OTY REOD PART No. DESCRIPTION / MATERIAL / SPECIFICATION ITEM NO.  LUBRICATOR ASSY. COMPLETE WITH STANLESS STEEL LINES P/N 1717422RSS P/N 1717422R	1	1717216	1717216	GUARD, LUBRICATOR BELT (INCL. ITEMS 17 & 18)	2	
LUBRICATOR ASSY. COMPLETE WITH STAINLESS STEEL LINES P/N 1717422RSS  LUBRICATOR ASSY. COMPLETE WITH	1	G1717615	G1717615	BRACKET, LUBRICATOR	1	
COMPLETE WITH STAINLESS STEEL LINES COPPER LINES P/N 1717422RSS P/N 1717422R	QTY REQ'D	PART	No.	DESCRIPTION / MATERIAL / SPECIFICATION	ITEM NO.	
STANLESS STEEL LINES COPPER LINES P/N 1717422RSS P/N 1717422R						
LIST OF MATERIAL		P/N 1717422RSS				
				LIST OF MATERIAL	·	

NOTE: R.H. LUBRICATOR SHOWN L.H. OPPOSITE







7815073

7619041

7000208-11

4

2

2

1	1717021	SUPPORT, PUMP MOUNTING	19
1	5802101	LINK, CONNECTING 1/2" SINGLE RC40	18
1	G5700021076	CHAIN, 3/8" SINGLE - 76 PITCHES - RC40	17
1	6874003	PLUG, 3/8" SQ. HD. SOLID PIPE	16
1	G-1717032	ADAPTER, GAUGE CONNECTION	15
1	G-7802483	CONNECTOR, #1468 X 8K (3/8" PIPE X1/JUBE)	14
1	G-7819150	TUBING, 1/2" SYNFLEX (4'-0")	13
1	6800042	BUSHING, 1/2" X 3/8" STD. PIPE	12
3	G-7804234	ELBOW, #1469 X 8K (¾" PIPE X¼UBE)	11
1	7000104-11	SCREW, 1/4" X 1/2" HEX HEAD CAP	10
1	7802065	CLAMP, 1" STD. PIPE	9
1	G-7400320	TUBING, 3/6" COPPER (6'-0")	8
8	G-7802484	CONNECTOR, #68 X 3 ( $\frac{1}{8}$ " X $\frac{3}{16}$ " TUBE	7
1	1012093	BALL, VALVE	6
1	1709105	RETAINER, SPRING	5
1	1709103	SPRING, BALL VALVE	4
1	7600026	WASHER, 3/8W TYPE A-1" OD STL	3
1	6501612	PIN, 1/4" X 1 1/2" COTTER	2
1	G-1717031	PIPE, POWER END LUBRICATION	1
QTY REQ'D	PART NO.	DESCIPTION /MATERIAL /SPECIFICATION	ITEM NO.

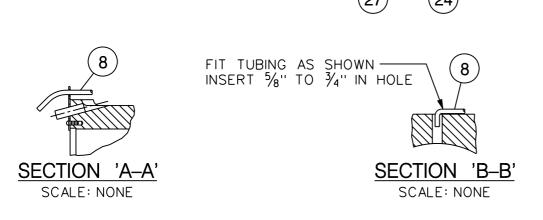
LIST OF MATERIAL

PUMP, #1S-B & S#713-10-2

WASHER, 3/8" SPRING LOCK

SCREW, 3/8" X 1" HEX HD CAP

REF. B/M G1717620



(11)(28)

(26)

(25)

9

(10)

(12)

(13

(14)

15

(13)

20 21 22

(17)(18)

8

(3)

28

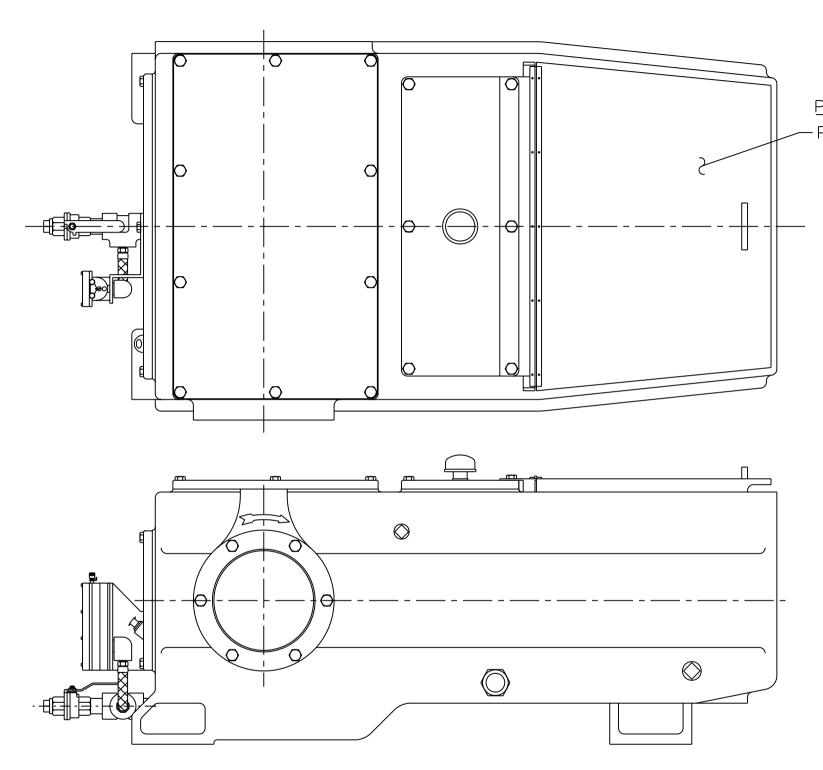
27

26

**NATIONAL OILWELL VARCO** LOW SPEED LUBRICATION

200T-5/250T-5/JWS-300/340 PLUNGER PUMP

SIZE REFERENCE No. DRAWING No. 1713991 SCALE 1 /8 EST WT SHEET 1 OF 1

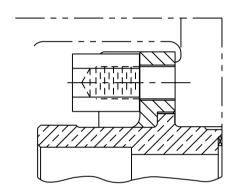


PLUNGER CHAMBER COVER
-P/N 1717344 (14 GA. STL.)

STUFFING BOX RETAINER

13/8" ACORN NUT OPTION

P/N 1712024 (ALUM. BRZ.)



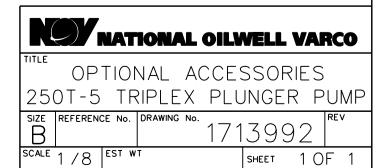
(STUFFING BOX & RETAINER SHOWN ARE REPRESENTATIVE ONLY)

OIL LEVEL SWITCH ASSY.

(TYPICAL ARRANGEMENT)

MURPHY L-129 SHOWN

SWITCH MODEL, LOCATION & PIPING ARRANGEMENT
WILL VARY DEPENDING ON APPLICATION





5 7 (FOR 6", 8" & 10") 6(8) (FOR 4")

14	7600020	WASHER, 5/16" (FOR 4")	14
14 18	7600020	WASHER, $\frac{1}{2}$ " (FOR 6", 8" & 10")	13
14	7000032	CAPSCREW, $\frac{5}{16}$ -18 x 1" LG. (FOR 4")	12
18	7000304-11	CAPSCREW, $\frac{1}{2}$ -13 x $\frac{1}{4}$ " LG. (FOR 6", 8" & 10")	11
1	1712218	GASKET, BLANKING PLATE (FOR 6", 8" & 10")	
1	6000004	GASKET, BLANKING PLATE (FOR 4")	10
<u>_</u>	1712217	PLATE, BLANKING (FOR 6", 8" & 10"))	
1	X17-1569	PLATE, BLANKING (FOR 4")	9
14	7600020	WASHER, 5/16" (FOR 4")	8
18	7600032	WASHER, $\frac{1}{2}$ " (FOR 6", 8" & 10")	7
14	7000168-11	CAPSCREW, $\frac{5}{16}$ -18 x $3\frac{3}{4}$ " LG. (FOR 4")	6
18	7000316-11	CAPSCREW, $\frac{1}{2}$ -13 x 4" LG. (FOR 6", 8" & 10")	5
1	7500021	CHECK VALVE, 1/8" (FOR 4", 6", 8" & 10")	4
1	1713201	10" PIPE BODY	
1 1712501 8" PIPE BODY		8" PIPE BODY	3
1	1712251	6" PIPE BODY	J
1	1712250	4" PIPE BODY	
1	1712327	10" DIAPHRAGM	
1	1712327	8" DIAPHRAGM	2
1	1712327	6" DIAPHRAGM	
1	1712262	4" DIAPHRAGM	
1	1712329	10" DAMPENER	
1	1712329	8" DAMPENER	1
1	1712329	6" DAMPENER	'
1	1712290	4" DAMPENER	
	1713200	DAMPENER COMPLETE - 10" (29" LG.)	
	1712502	DAMPENER COMPLETE - 8" (29" LG.)	
	1712253	DAMPENER COMPLETE - 6" (28" LG.)	
	1712252	DAMPENER COMPLETE - 4" (251/2" LG.)	
QTY REQ'D	PART NO.	DESCRIPTION	ITEM NO.

\* L/M FOR BLANKING PLATE ASSEMBLY ITEMS # THRU #14 ARE NOT SHOWN

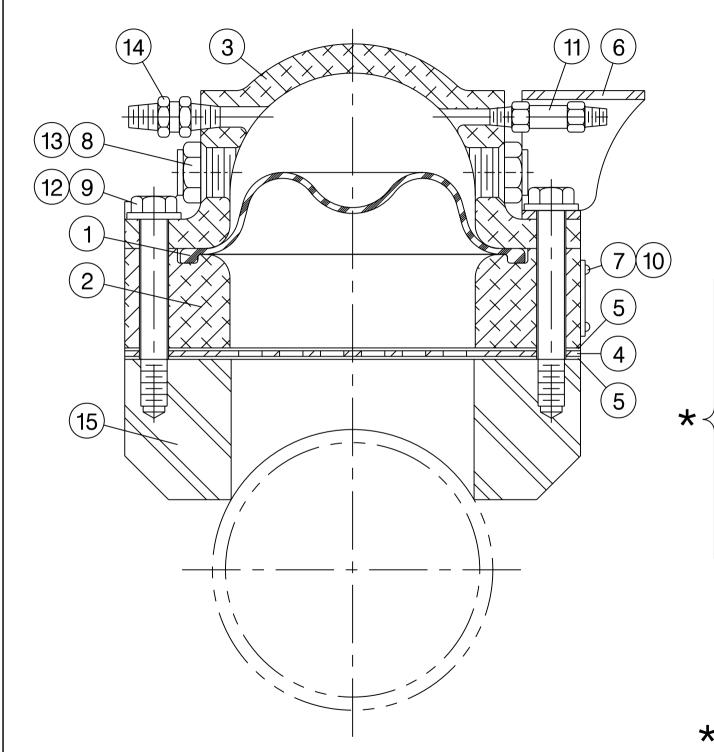
# NOT NATIONAL OILWELL VARCO

TITLE LOW PRESSURE PLASTIC BODY
IN-LINE SUCTION DAMPENER (WELD-ON)
PLUNGER PUMPS

SCALE 1 /2 EST WT

SHEET 1 OF 1





	4 1	1000074	DI ATE MOUNTING (EOD 4011)	1
-	1	1292234	PLATE, MOUNTING (FOR 12")	
	1	1290209	PLATE, MOUNTING (FOR 10")	15
	1	1290211	PLATE, MOUNTING (FOR 8")	] 'Ŭ
_	1	1291271	PLATE, MOUNTING (FOR 6")	
	1	7500396	VALVE, RELIEF 1/4" NPT #559B-2M-70	14
	1	7815106	PLUG, SIGHT TEDECO #W-54	13
	32	7600036	WASHER, %6 N TYPE "A" 1.159 O.D.	12
	1	7500021	VALVE, CHECK - DILL #02500-100AA-643VC	11
	8	7178025	DRIVESCREW, #2 x 1/4" LG. ROUND HD.	10
	32	7000361-11	CAPSCREW, $\frac{9}{16}$ -12UNC × 4" LG. HEX HD.	9
	2	2410031-024	PACKING, SIGHT PLUG	8
	1 2407136 PLATE, INSTRUCTION			
	1	1290228	GUARD, AIR VALVE	6
	2	1290199	GASKET	5
	1	1290198	RETAINER	4
	1	1290197	COVER	3
	1	1290196	SPACER	2
	1	1290195	DIAPHRAGM	1
		1292233	DAMPENER COMPLETE - 12" (34 $\frac{1}{2}$ " LG.)	
		1290208	DAMPENER COMPLETE - 10" $(34\frac{1}{2}$ " LG.)	]
		1290210	DAMPENER COMPLETE - 8" (341/2" LG.)	]
		1291270	DAMPENER COMPLETE - 6" (341/2" LG.)	]
QT	Y REQ'D	PART NO.	DESCRIPTION	ITEM NO.
	•		LIST OF MATERIAL	-

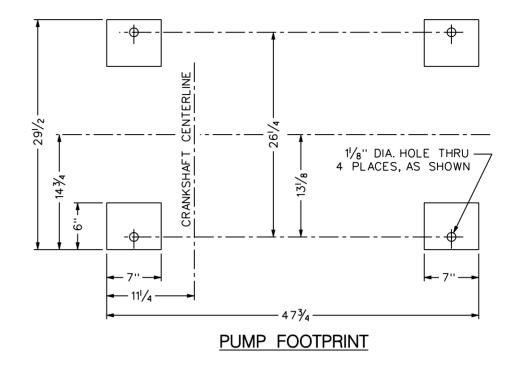
★ FOR 6", 8", 10" & 12" DIA. DAMPENERS

# NOT NATIONAL OILWELL VARCO

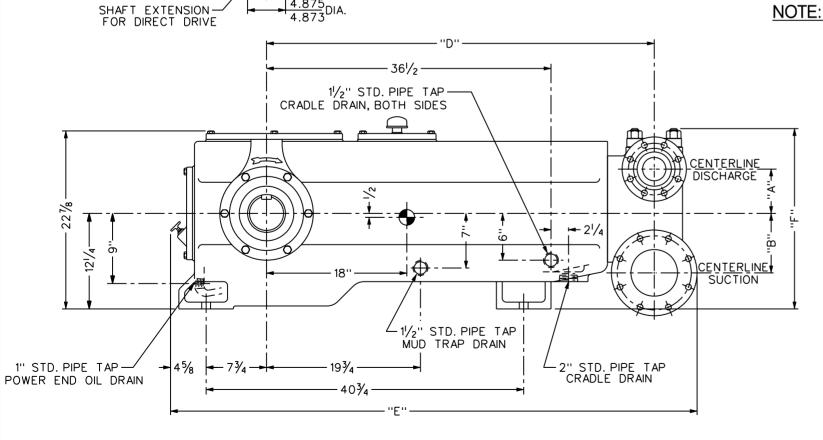
IN-LINE SUCTION DAMPENER (WELD-ON)
PLUNGER PUMPS

I LONGLIK I OWI 3								
SIZE	REFERENC	CE No.	DRAWING	No.			REV	
В			1713994		4			
SCALE	1/2	EST W	Т		SHEET	10	F 1	





#### NOTE: CG IS APPROXIMATE



11/4" X 5%"KEYWAY

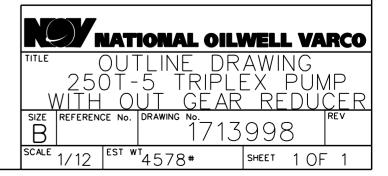
-11/4" X 5/8"KEYWAY

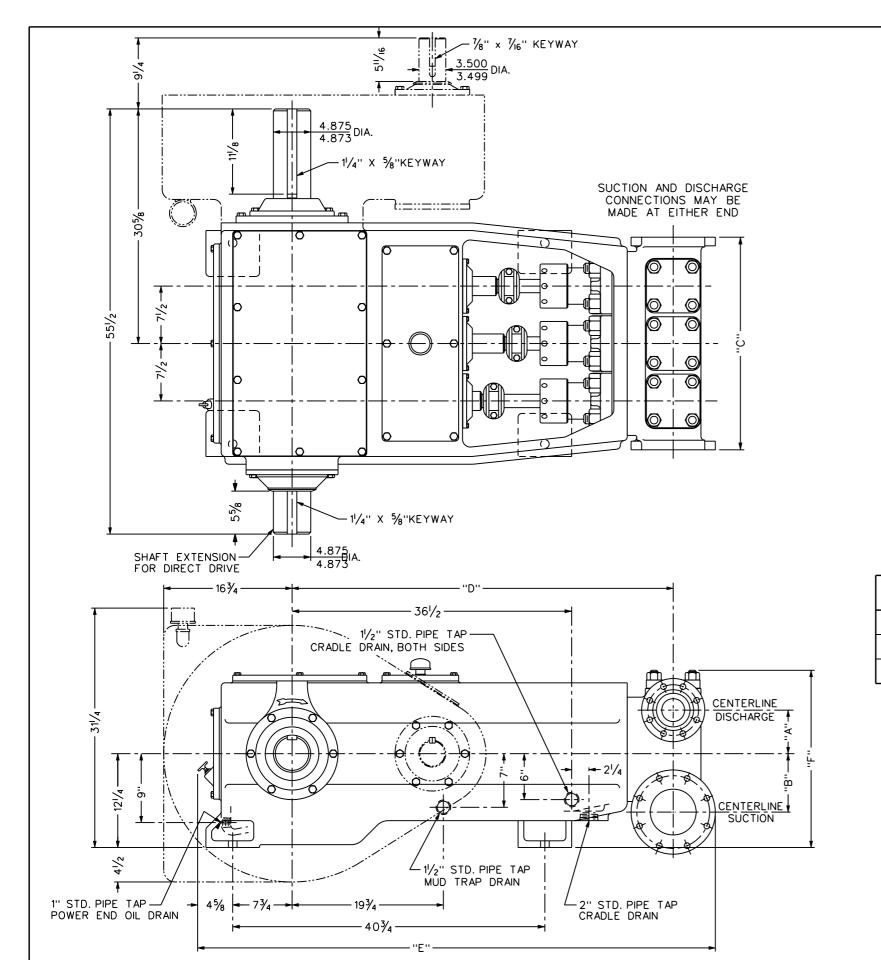
551/2

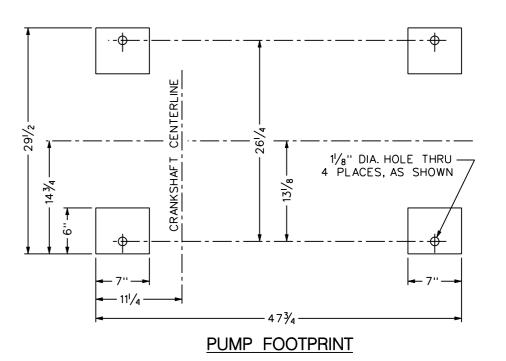
SUCTION AND DISCHARGE CONNECTIONS MAY BE MADE AT EITHER END

PUMP	DISCHARGE	SUCTION	DIMENSIONS IN INCHES					
TYPE	CONNECTION	CONNECTION	Α	В	С	D	E	F
250T-5L	3" API-2000# R.J	6" ANSI-150* F.F.	5 <sup>11</sup> / <sub>16</sub>	7%	27¾	49¾	66¾	231/8
250T-5M	2" API-5000* R.J	4" ANSI-150* F.F.	43/4	61/2	261/2	49¾	65%	255/16
250T-5H	2" ANSI-2500* R.J	3" API-2000* R.J	43/4	61/2	261/2	49¾	65 <sup>1</sup> / <sub>4</sub>	25 1/16

250T-5L MODEL IS SHOWN

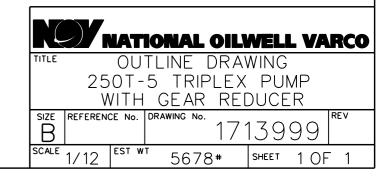







PUMP	DISCHARGE	SUCTION	DIMENSIONS IN INCHES					
TYPE	CONNECTION	CONNECTION	Α	В	С	D	Е	F
250T-5L	3" API-2000* R.J	6" ANSI-150* F.F.	5 <sup>11</sup> /16	75/8	27¾	49¾	66¾	231/8
250T-5M	2" API-5000* R.J	4" ANSI-150* F.F.	43/4	61/2	261/2	49¾	65%	25%
250T-5H	2" ANSI-2500# R.J	3" API-2000* R.J	43/4	61/2	261/2	493/8	65 <sup>1</sup> / <sub>4</sub>	25%

250T-5L MODEL IS SHOWN







With over 120 locations worldwide, National Oilwell Varco is located near you. To find the nearest Distribution Service Center, machinery center or repair facility, please give us a call at our main office listed below.

Or you can access our website at the URL listed below, where you may search by location or country.

#### http://www.nov.com/contactus/

Sales/Technical Information: USA Tollfree: 1 (800) 324-4706

Internet: http://www.nov.com

National Oilwell Varco is a leading manufacturer of reciprocating plunger pumps, Mission Fluid King centrifugal pumps, and fluid end replacement parts. We also offer a complete set of solutions to your fluid transfer challenges. For more Information, contact National Oilwell Varco directly at the Headquarters in Houston, Texas. All National Oilwell Varco products are available throughout the U.S. and around the world from service centers, authorized distributors, and representatives.

© Copyright 1999 by National Oilwell, L.P. All Rights Reserved. NATIONAL OILWELL, NATIONAL, and OILWELL, L.P. Houston, Texas, USA. All other trademarks used are registered to their respective companies. The information and data in this brochure, including but not limited to pictures, photographs, charts, diagrams, drawings, lists, written comments, and specifications, are accurate to the best of our knowledge and belief, but are intended for general information only. Applications suggested for the materials and other information are described only to help readers make their own evaluations and decisions, and are neither guarantees nor are they to be construed as express or implied warranties of suitability for these or other applications. National Oilwell makes no warranty, either express or implied, beyond that stipulated in National Oilwell's Standard Terms and Conditions of Sale which are available upon request.