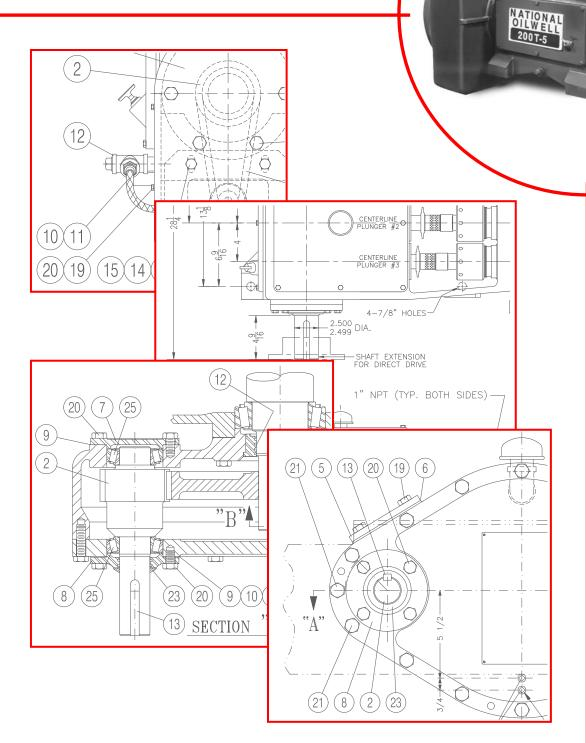


200T-5 Triplex Plunger Pump Parts List



200T-5

Types:

200T-5L

200T-5M 200T-5H

Sales / Technical Information

USA Tollfree: 1 (800) 324-4706 **Phone:** 1 (918) 447-4600 **Fax:** 1 (918) 447-4677 **Internet:** http://www.nov.com

REVISED: AUGUST 21, 2007 REVISED: FEBRUARY 15, 2005 ISSUE: MARCH 1, 2000



Parts List Triplex Plunger Pump 200T-5



Rated input horsepower

"T" Triplex

Stroke Length (in.)

Fluid end pressure ranges

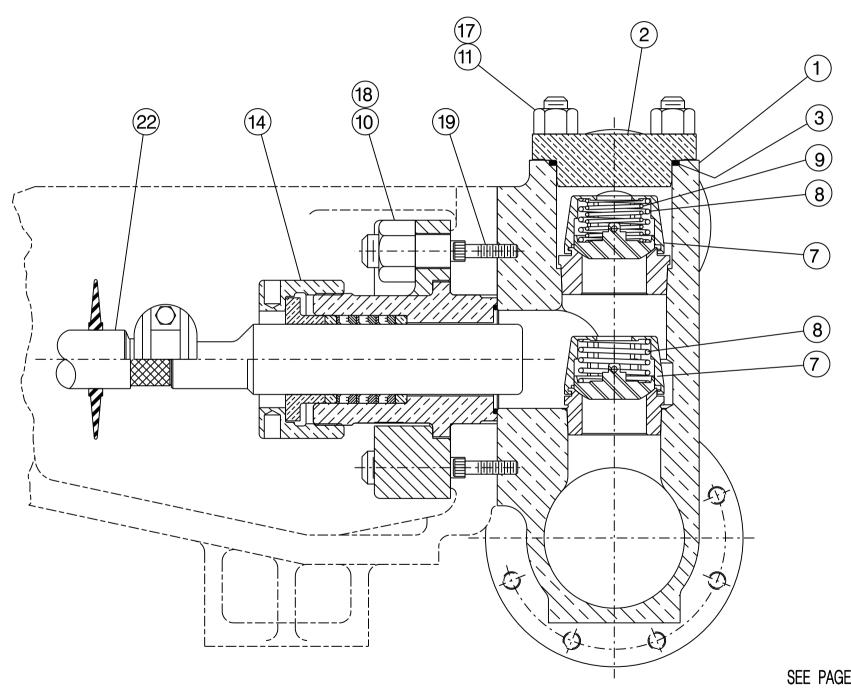
"L" Low, "M" Medium, "H" High

Index and Check List:

PAGE				
IAGE	DWG.	DESCRIPTION	SERIES OF	DATE OF
	NUMBER		ISSUE	ISSUE
1	1717960	ASSEMBLY, FLUID END, 200T-5L – ALUM. BRZ.	THIRD	8-21-07
2	1717961	ASSEMBLY, FLUID END, 200T-5M – ALUM. BRZ.	THIRD	8-21-07
3	1717962	ASSEMBLY, FLUID END, 200T-5H – ALUM. BRZ.	THIRD	8-21-07
4	1717963	POWER END ASSEMBLY	THIRD	7-31-07
5	1717964	CRANKSHAFT ASSEMBLY	THIRD	5-2-07
6	1717965	SEVERE DUTY VALVE ASSEMBLY	FIRST	8-21-07
7	1717966	CAGE VALVE SERVICE - S.S. PLATE, BOTTOM GUIDED AND	FIRST	11-15-96
		BALL AND SEAT		
8	1717967	VALVE SERVICE KITS – SPHERICAL SEAT	SECOND	1-18-06
9	1717968	VALVE SERVICE KITS – NOV TAPERED SEAT AND CAGE TYPE	FIRST	11-15-96
10	1717969	GEAR REDUCER ASSEMBLY (ALL RATIOS)	FIRST	11-15-96
11	1717970	PLUNGER KIT ASSEMBLY – 200T-5L AND 5M	FIRST	11-15-96
12	1717971	PLUNGER KIT ASSEMBLY – 200T-5L, 5M AND 5H	FIRST	11-15-96
13	1717972	S.S. PLUNGER KITS W/ KEVLAR PACKING – 200T-5L AND 5M	FIRST	11-15-96
14	1717973	S.S. PLUNGER KITS W/ KEVLAR PACKING – 200T-5L, 5M AND 5H	FIRST	11-15-96
15	1717974	PLUNGER W/ INTERM. ROD ASSY. STRAIGHT / TAPERED CLAMP	FIRST	11-15-96
16	1717975	PLUNGER W/INTERM. ROD ASSY. – DOUBLE TAPERED CLAMP	FIRST	11-15-96
		(OBSOLETE)		
17	1717976	PLUNGER W/ INTERM. ROD ASSY. – THREADED PLUNGER	FIRST	11-15-96
18	1717977	LUBRICATOR PIPING ASSY.	SECOND	01-25-05
19	1717983	LOW SPEED LUBRICATION	FIRST	11-15-96
20	1717978	OPTIONAL ACCESSORIES	SECOND	10-27-97
21	1717979	LOW PRESSURE IN-LINE SUCTION DAMPENER (WELD-ON)	FIRST	11-15-96
22	1717980	HIGH PRESSURE IN-LINE SUCTION DAMPENER (WELD-ON)	FIRST	11-15-96
23	1717981	200T-5 OUTLINE DRAWING WITHOUT GEAR REDUCER	FIRST	11-15-96
24	1717982	200T-5 OUTLINE DRAWING WITH GEAR REDUCER	FIRST	11-15-96

Revisions effective August 21, 2007 – updated logo; drawing number 1717965 was Durabla Tapered Seat; revised pages 1 thru 5 and 8.

LTR	DESCRIPTION OF CHANGE	MADE CHKD	DATE	APPROVED	М	NO
В	REMOVED DURABLA VALVES	MADE CHKD	8.21.07			
B1	REMOVED INDIVIDUAL VALVE AND SEAT PART NUMBERS	MADE CHKD	8.21.07			



	3	SEE PAGES 15, 16 & 17	INTERMEDIATE ROD (SCREW OR CLAMP TYPE)	22
\triangle	16	7000444-11	SCREW, 3/4" x 3 HEX HD CAP (DISCH.)	21
$\overline{\mathbb{A}}$	16	7000440-11	SCREW, 3/4" x 2 HEX HD CAP (SUCT.)	20
	4	7006309	SCREW, $\frac{1}{2}$ "-13 x $\frac{2}{4}$ " HEX SOC HD CAP	19
	12	6300220	NUT, 13/8"-6 HVY HEX	18
	12	6300160	NUT, 1"-8 HVY HEX	17
\triangle	2	6908025	RING, OVAL JOINT R-31	16
\triangle	2	6010007	GASKET, 6" 150* FLAT RING	15
	3	SEE PAGES 11, 12, 13 & 14	STD. PLUNGER KIT SELECTION	14
\otimes	2	#45-A	CAPLUG - DISCH. FLG.	13
\otimes	2	* 1097	CAPLUG - SUCT. FLG.	12
	12	10000185	STUD, 1" x 3¾" LG	11
	12	10032367	STUD, $1\frac{3}{8}$ " x $7\frac{1}{2}$ " LG.	10
	1	1794026	SPRING, INNER	9
	1	1794025	SPRING, OUTER	8
	1	1794024-6	RETAINER, SPRING	7
	3	1794022-25	VALVE CPT., SPHERICAL DISCHARGE	6
	3	1794020-25	VALVE CPT., SPHERICAL SUCTION	5
ж	1	1712326	BAR, STUFF. BOX ADJ. NUT	4
	3	2410031429	PACKING, TOP CYL. COVER	3
	3	1712073	COVER, CYLINDER TOP	2
	1	171296414	CYLINDER ONLY, FLUID (NI-ALUM. BRONZE)	1
	QTY REQ'D	PART NO.	DESCRIPTION	ITEM NO.
		171296614-S	* ITEM NOT SHOWN FOR CLARITY	
		STANDARD ASSY. w/ SPHER.TAPERED		
		SEAT VALVES	SHIPPED SEPERATELY	
			LIST OF MATERIAL	

SEE PAGE 6 FOR SEVERE DUTY VALVE ASSEMBLY TITLE

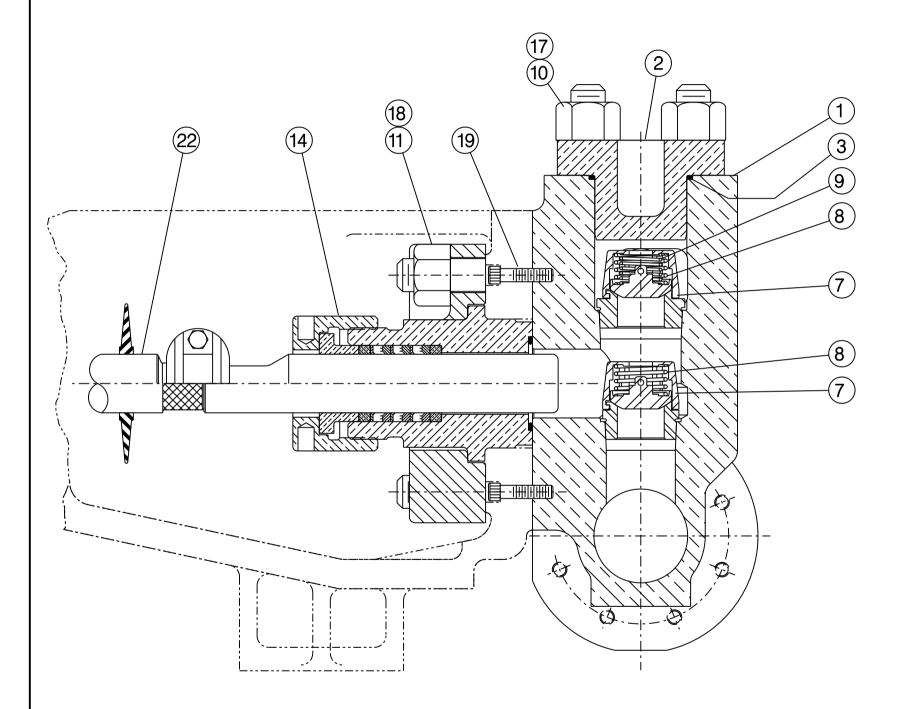
NOY NATIONAL OILWELL VARCO

TITLE FLUID END ASSEMBLY
200T-5L (J-200-L14SF)

SIZE REFERENCE NO. DRAWING NO.
B 1717960 B

SCALE 1/4 EST WT SHEET 1 OF 1

LTR	DESCRIPTION OF CHANGE	MADE CHKD	DATE	APPROVED	М	NO
В	REMOVED DURABLA VALVES	MTH RPO	8.21.07			
B1	REMOVED INDIVIDUAL VALVE AND SEAT PART NUMBERS	MTH RPO	8.21.07			

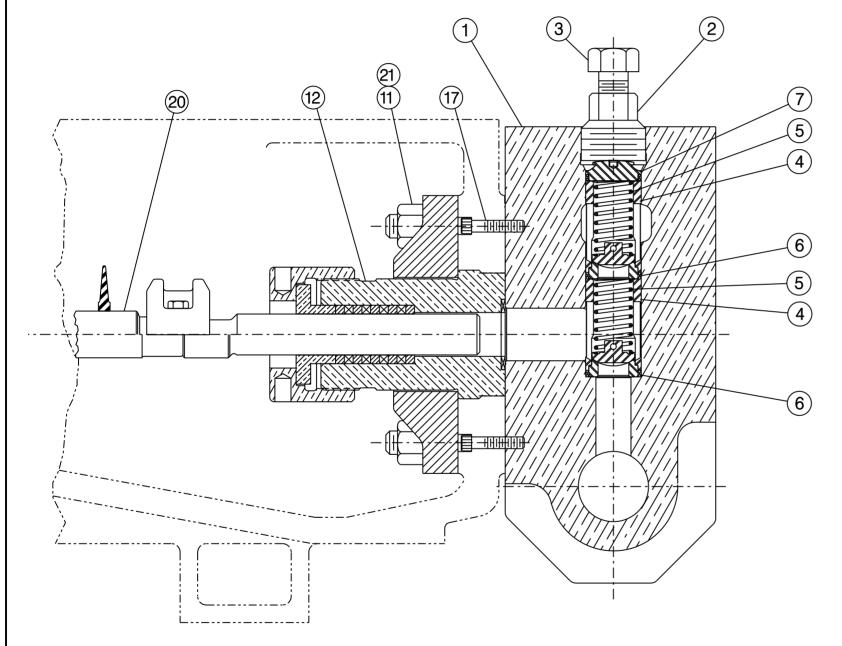


_				
ſ	3	SEE PAGES 15, 16 & 17	INTERMEDIATE ROD (SCREW OR CLAMP TYPE)	22
\triangle	16	7000485-11	SCREW, 78" x 3 HEX HD CAP (DISCH.)	21
A	16	7000397-11	SCREW, 5/8" x 2 HEX HD CAP (SUCT.)	20
	4	7006309	SCREW, $\frac{1}{2}$ "-13 x 2 $\frac{1}{4}$ " HEX SOC HD CAP	19
	12	6300220	NUT, 13/8" HVY HEX	18
	12	6300240	NUT, 11/2" HVY HEX	17
A	2	6908015	RING, OVAL JOINT R-24	16
\triangle	2	6010006	GASKET, 4" 150# FLAT RING	15
	3	SEE PAGES 11, 12, 13 & 14	STD. PLUNGER KIT SELECTION	14
⊗ [2	* 21	CAPLUG - DISCH. FLG.	13
⊗ [2	* 1063	CAPLUG - SUCT. FLG.	12
	12	10032367	STUD, $1\frac{3}{8}$ "-6 x $7\frac{1}{2}$ " LG.	11
	12	49-010-359	STUD, $1/2$ "-6 x $5/2$ " LG.	10
	1	1793026	SPRING, INNER	9
	1	1793025	SPRING, OUTER	8
	1	1793024-6	RETAINER, SPRING	7
	3	1793022-25	VALVE CPT., SPHERICAL DISCHARGE	6
	3	1793020-25	VALVE CPT., SPHERICAL SUCTION	5
* [1	1712326	BAR, STUFF. BOX ADJ. NUT	4
	3	2410031345	PACKING, TOP CYL. COVER	3
	3	171203314	COVER, CYLINDER TOP	2
	1	171297314	CYLINDER ONLY, FLUID (NI-ALUM. BRONZE)	1
[OTY REQ'D	PART NO.	DESCRIPTION	ITEM NO
		171297114-S	* ITEM NOT SHOWN FOR CLARITY	
		STANDARD ASSY. w/ SPHER.TAPERED		
-		SEAT VALVES	<u>&</u> SHIPPED SEPERATELY IST OF MATERIAL	

SEE PAGE 6 FOR SEVERE DUTY VALVE ASSEMBLY

NATIONAL OILWELL VARCO TITLE FLUID END ASSEMBLY 200T-5M (J-200-M14SF) SIZE REFERENCE NO. DRAWING NO. B 1717961 B SCALE 1 / 4 EST WT SHEET 1 OF 1

LTR	DESCRIPTION OF CHANGE	MADE CHKD	DATE	APPROVED	M NO
В	REMOVED DURABLA VALVES	MADE CHKD	8.21.07		
B1	REMOVED INDIVIDUAL VALVE AND SEAT PART NUMBERS	MADE CHKD	8.21.07		



	12	6300220	NUT,1¾" -6 HVY HEX	21
	3	SEE PAGES 15, 16 & 17	ROD, INTERMEDIATE (CLAMP OR THREADED TYPE)	20
◬	16	700053011	SCREW, 1" x 4" LG. HEX HD CAP (DISCHARGE)	19
◬	16	700044411	SCREW, 3/4" x 3" LG. HEX HD CAP (SUCTION)	18
	4	7006309	SCREW, 1/2" x 21/4" LG. HEX SOC HD CAP	17
◬	2	6908025	RING,OVAL JOINT R-31 (SUCT.)	16
◬	2	6908019	RING, OVAL JOINT R-26 (DISCH.)	15
\otimes	2	*250	CAPLUG, DISCHARGE FLANGE	14
⊗	2	*501	CAPLUG, SUCTION FLANGE	13
	3	SEE PAGES 11, 12, 13, & 14	STD. PLUNGER KIT OPTIONS	12
	12	10032367	STUD, 1 3/8" x 71/2" LG.	11
ж	1	1712326	BAR, STUFFING BOX ADJUSTING NUT	10
	6	1717080-25	VALVE CPT, BG CAGE	9
	6	1717090-25	VALVE CPT, SPHERICAL	8
	3	17134172	RETAINER, VALVE CAGE	7
	9	1712373	SEAL, VALVE CAGE	6
	6	1712486	SPRING, BALL VALVE	5
	6	17125854	CAGE, VALVE	4
	3	1713410	SCREW, CAGE LOADING	3
	3	17094842	COVER, CYLINDER TOP	2
	1	171247914	CYLINDER ONLY, FLUID (NI-ALUM. BRONZE)	1
	QTY REQ'D	PART NUMBERS	MATERIAL/SPECIFICATION	ITEM NO.
		171247714-S	* ITEM NOT SHOWN FOR CLARITY	
		STANDARD ASSY.		
		w/ SPHERICAL		
		CAGE VALVES		
			LIST OF MATERIAL	

SEE PAGE 6 FOR SEVERE DUTY VALVE ASSEMBLY

NOT NATIONAL OILWELL VARCO

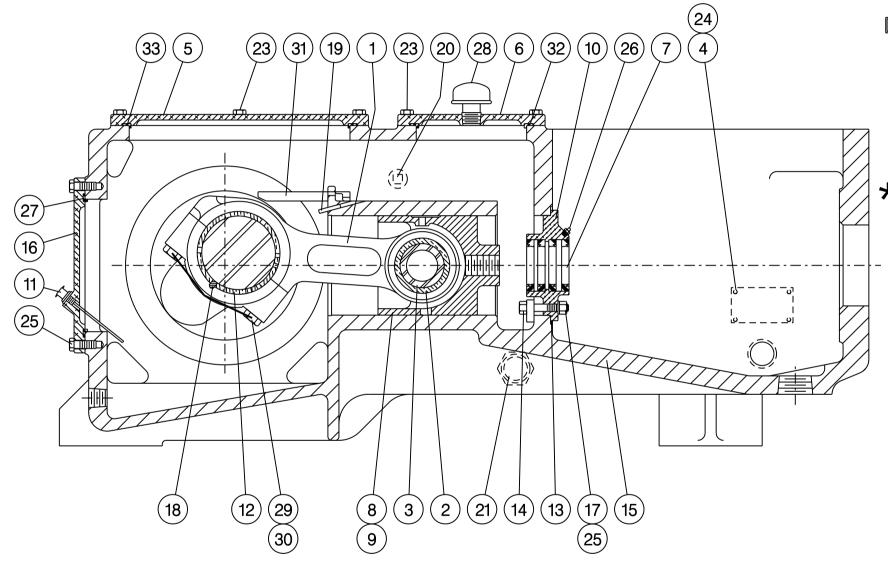
FLUID END ASSEMBLY 200T-5H (J-200-H14SF)

B REFERENCE No. DRAWING No. 1717962 B

1/4 EST WT SHEET 1 OF

(3)

LTR	DESCRIPTION OF CHANGE	MADE CHKD	DATE	APPROVED	M NO
Α	REVISED COVER GASKETS	DCP RPQ	10-27-00		
В	WAS 1716016	MTH	7-31-07		



	1	1717112	GASKET, TOP LEFT COVER	33
	1	1717111	GASKET, TOP COVER	32
B	2	1713016P	TROUGH, OIL	31
	3 FT.	59-800-016	WIRE, 16 GA. ANNEALED	30
	2	21032044	BOLT, CONN. ROD - DRILLED HD	29
	1	7802020	CAP, 1" BREATHER	28
	1	1717110	GASKET, REAR COVER	27
	3	7805052	FITTING, LUBE 1/8	26
	6	7618018	WASHER, 1/2 PARKER	25
	4	7178025	DRIVESCREW, #2-1/4" ROUND HEAD	24
	18	700030511	CAPSCREW, 1/2" x 1/2" LG. HEX HD	23
*	2	7026299	SETSCREW, 1/2" x 1/2" LG. HEX SOCKET	22
	1	6874012	PLUG, 11/2" STD SOLID SQ. HD.	21
	2	6874008	PLUG, 1" STD SOLID SQ. HD.	20
	3	6572420	PIN, $\frac{3}{8}$ " x $\frac{1}{4}$ " SPRING SLOT	19
	1	6510604	PIN, 3/8" x 1/2" DOWEL	18
	6	6308080	NUT, 1/2" ESNA	17
	1	1712430	PLATE, POWER END REAR COVER	16
	1	1717478	FRAME, MAIN	15
	6	1716031	BOLT, HOOK INT ROD	14
	3	1716017	GASKET, INT ROD	13
	6	1716012	BUSHING, CONN ROD	12
	1	2400054	GAUGE, DIPSTICK OIL	11
	3	1716009	RETAINER, WIPER	10
	1	H7028104	SETSCREW, 1/4" x 1/2" LG. HEX SOC CONE	9
	3	1716005	CROSSHEAD	8
	12	1713297	WIPER, OIL JM 16203	7
	1	1712014	PLATE, CROSSHEAD COVER	6
	1	G1717614	PLATE, POWER END TOP	5
	1	G2407274	PLATE, WARNING	4
		1716008	PIN, CROSSHEAD (INCL. ITEM *9)	3
	3	1716010	BUSHING, CROSSHEAD PIN	2
	3	G1716004	ROD CPT, CONNECTING (INCL. ITEM No. 2, 18 & 29	
	QTY REQ'(PART NO.	DESCIPTION /MATERIAL /SPECIFICATION	ITEM NO.
			LIST OF MATERIAL	

* ITEM NOT SHOWN FOR CLARITY

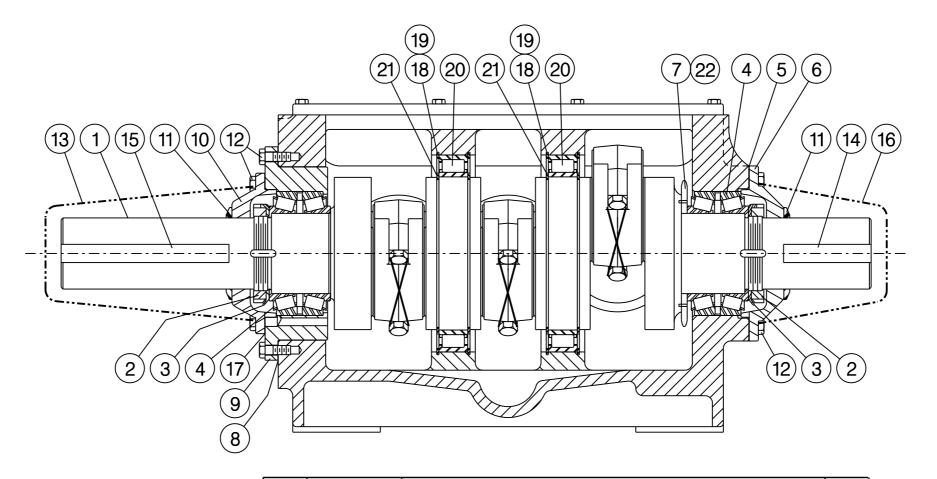
NATIONAL OILWELL VARCO

POWER END ASSEMBLY 200T-5 PLUNGER PUMP

Ì	SIZE B	REFEREN	CE No.	DRAWING	No.	 717	796	3	REV	3
Ī	SCALE	NONE	EST W	T			SHEET	1 0	F	1

Δ.





2	149-014034-220	PIN,ROLL	22	1
4	1716019	RING, CRANKSHAFT SNAP	21	
2	ZB-10500	BEARING, CENTER ROLLER	20	
4	1716018	RING, MAIN FRAME SPAP	19	
4	6570816	PIN, 3/6x 1" SLOT SPRING	18	
1	1713010	GASKET, BEARING RETAINER (CAGE SIDE)	17	
1	1713112	COVER, RIGHT CRANKSHAFT EXTENSION	16	
1	2404019	KEY, CRANKSHAFT 11/2"x91/2" (BELT DRIVE)	15	*
1	2404048	KEY, CRANKSHAFT 11/4"x51/2" (DIRECT DRIVE)	14	ж
1	1713111	COVER, CRANKSHAFT EXTENSION	13	ж
20	2400930	SCREW, 5/8 X 1 3/4 DRLD HEX HD CAP	12	
2	7818106	EXCLUDER, DIRT	11	
1	1713022	RETAINER, CRANKSHAFT - CAGE SIDE	10	
1	1713007	CAGE, MAIN BEARING	9	ж ж
1	1713008	GASKET, MAIN BEARING CAGE	8	
1	G1717621	SPROCKET, CRANKSHAFT-60T	7	
1	1713017	RETAINER, CRANKSHAFT BEARING	6	R
2	1713009	GASKET, CRK'SHT. BEARING RETAINER	5	HOUST
2	ZT5506	BEARING, TIMKEN	4	TITLE (
2	7610050	WASHER, TIMKEN	3	'
2	6304048	NUT, TIMKEN BEARING LOCK	2	SIZE
1	1717862	CRANKSHAFT (INCLUDES ITEM #2)	1	Ϊ́̈́
QTY REQ'D	PART NO.	DESCIPTION /MATERIAL /SPECIFICATION	ITEM NO.	SCALE
		LIST OF MATERIAL		30,120

жж

- * OPTIONAL EQUIPMENT
- ** FURNISHED ONLY WHEN NO ACCESSORY DRIVES ARE REQUIRED

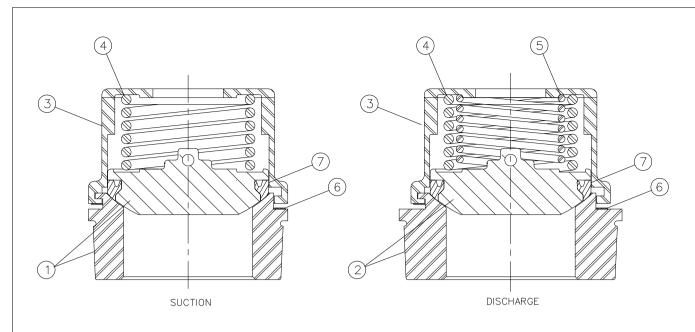
NATIONAL OILWELL VARCO HOUSTON, TEXAS U.S.A. ENGINEERING, MCALESTER, OKLAHOMA

CRANKSHAFT ASSEMBLY 200T-5 PLUNGER PUMP

SIZE REFERENCE NO. DRAWING NO.

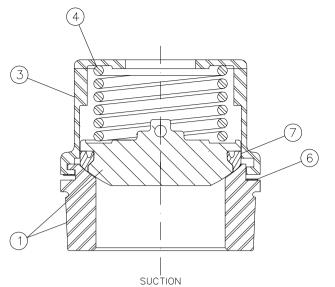
SCALE NONE EST WT 717964

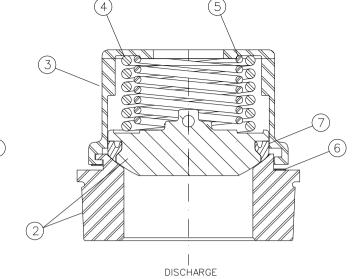
SHEET 1 OF 1



1	9707084	SEAL/INSERT	7
1	9707080	WAVE RING	6
1	1794026	SPRING, INNER	5
1	1794025	SPRING, OUTER	4
1	1794024-6W	RETAINER, SPRING	3
1	1794022-25SD	VAVLE CPT, DISCHARGE- SEVERE DUTY	2
1	1794020-25SD	VALVE CPT, SUCTION- SEVERE DUTY	1
QTY REQ'E	PART NO.	DESCRIPTION	ITEM NO.
		LIST OF MATERIAL	

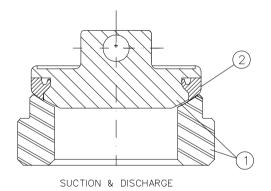
200T-5L TAPERED SEAT SPHERICAL S.D. TYPE





1	9707086	SEAL/INSERT	7		
1	9707082	WAVE RING	6		
1	1793026	SPRING, INNER	5		
1	1793025	SPRING, OUTER	4		
1	1793024-6W	RETAINER, SPRING	3		
1	1793022-25SD	VAVLE CPT, DISCHARGE- SEVERE DUTY	2		
1	1793020-25SD	VALVE CPT, SUCTION- SEVERE DUTY	1		
QTY REQUID PART NO. DESCRIPTION			ITEM NO.		
	LIST OF MATERIAL				

200T-5M TAPERED SEAT SPHERICAL S.D. TYPE



1	9707094	SEAL/INERT			
1	1717090-25SD	VALVE CPT, SUCTION & DISCHARGE- SEVERE DUTY	1		
QTY REQ	QTY REQUID PART NO. DESCRIPTION				
LIST OF MATERIAL					

200T-5H Tapered seat Spherical s.d. type

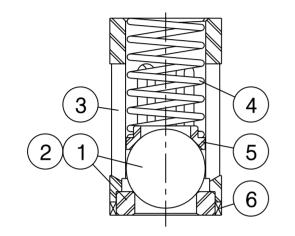


TITLE

SEVERE DUTY VALVE ASSY. 200T-5 TRIPLEX PLUNGER PUMP

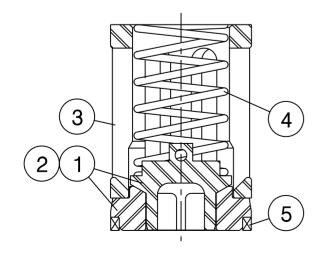
SIZE	REFERENC	E No.	DRAWING No.			REV	
B			17179	965			
SCALE	1/0	EST W	Т	SHEET	1	\cap \vdash	1

1		1712373	SEAL	6	
1		1712372	RETAINER, SPRING	5	
1		1712371	SPRING	4	
1		1712370-4	CAGE	3	
1		1712367	VALVE & SEAT (DISCHARGE)	2	
1		1712367	VALVE & SEAT (SUCTION)	1	
QTY RI	EQ'D	PART NO.	DESCRIPTION	ITEM NO.	
	LIST OF MATERIAL				



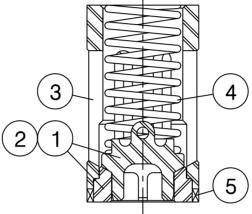
200T - 5H & 5PO CAGE TYPE BALL VALVE

1	1716112	SEAL	5		
1	1716336	SPRING	4		
1	1716335-4	CAGE	3		
1	1716330-25	VALVE & SEAT (DISCHARGE)	2		
1	1716330-25	VALVE & SEAT (SUCTION)	1		
QTY REQ'I	PART NO.	DESCRIPTION	ITEM NO.		
	LIST OF MATERIAL				



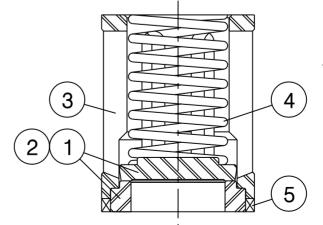
<u>200T – 5HCB</u> BOTTOM GUIDED CAGE TYPE VALVE

1	1713038	1712373	SEAL	5
1	1713036	1712486	SPRING	4
1	1713065-4	1712585-4	CAGE	3
1	1713500-25	1717080-25	VALVE & SEAT (DISCHARGE)	2
1	1713500-25	1717080-25	VALVE & SEAT (SUCTION)	1
QTY REQ'D PART NO. PART NO. DESCRIPTION				ITEM NO.
LIST OF MATERIAL				

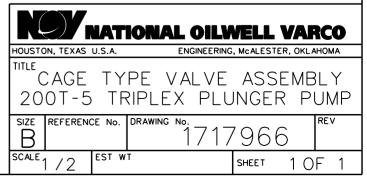


200T - 5MCA & 5HCA BOTTOM GUIDED CAGE TYPE VALVE

1	1713038	1712373	SEAL	5		
1	1713036	1712486	SPRING	4		
1	1713065-4	1712585-4	CAGE	3		
1	1713062	1712582	VALVE & SEAT (DISCHARGE)	2		
1	1713060	1712580	VALVE & SEAT (SUCTION)	1		
QTY REQ'D	PART NO. 200T-5M	PART NO. 200T-5H	DESCRIPTION	ITEM NO.		
	LIST OF MATERIAL					



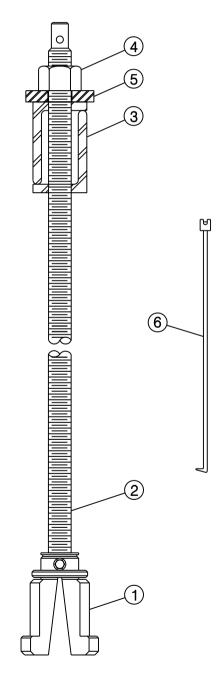
200T - 5MCA & 5HCA CAGE TYPE DISC VALVE



LTR	DESCRIPTION OF CHANGE	MADE CHKO	DATE	APPROVED	М	NO
Α	REMOVED DURABLA VALVE	MTH RPD	8.21.07			

200T – 5L					
ITEM No.	PART NO.	DESCRIPTION	QTY. REQ'D		
	180104143	VALVE KIT CPT.	1		
1	181259409	HEAD	1		
2	20220159	STEM	1		
3	181205709	SPACER	1		
4	75518308	NUT, 1"	1		
5	20220194	WASHER	1		
6	1790034	RETRIEVER	1		

	200T - 5M					
ITEM No.	PART NO.	DESCRIPTION	QTY. REQ'D			
	180104127	VALVE KIT CPT.	1			
1	181259300	HEAD	1			
2	20220159	STEM	1			
3	181205709	SPACER	1			
4	75518308	NUT, 1"	1			
5	20220194	WASHER	1			
6	1790034	RETRIEVER	1			



SPHERICAL TAPERED SEAT VALVE KIT

HOUSTON, TEXAS U.S.A.

FINITE

VALVE SERVICE KITS

200T-5 PLUNGER PUMP

SIZE REFERENCE NO. DRAWING NO.

C REFERENCE NO. DRAWING NO.

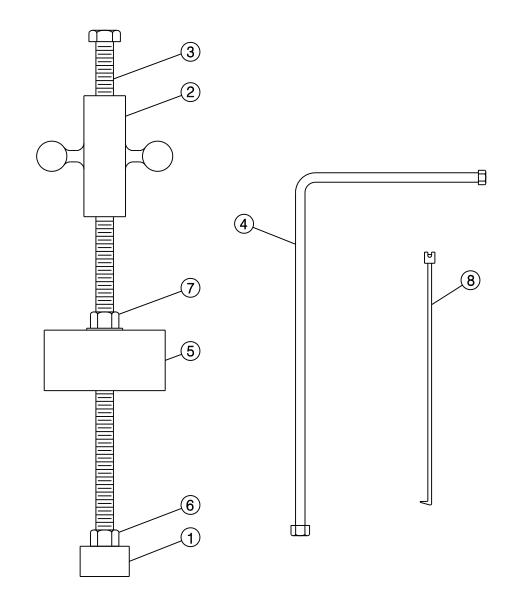
SCALE 1/4 EST WT SHEET 1 OF 1

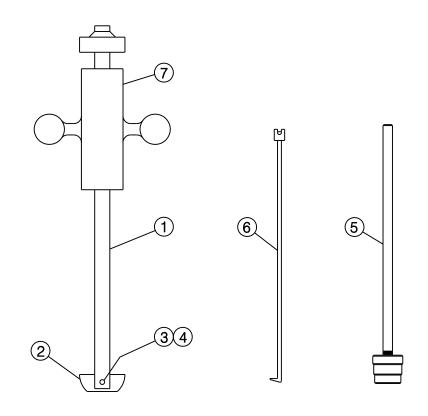
8

200T – 5L						
ITEM NO.	PART NO.	DESCRIPTION	QTY. REQ'D			
	1794007	VALVE KIT CPT.	1			
1	1794006	HEAD	1			
2	1790080	BUMPER	1			
3	1790081	BAR	1			
4	1790082	WRENCH	1			
5	1713109	SUPPORT	1			
6	6300160	NUT	1			
7	6314002	NUT	1			
8	1790034	RETRIEVER	1			

	200T – 5M					
ITEM NO.	PART NO.	DESCRIPTION	QTY. REQ'D			
	1793007	VALVE KIT CPT.	1			
1	1793006	HEAD	1			
2	1790080	BUMPER	1			
3	1790081	BAR	1			
4	1790082	WRENCH	1			
5	1713109	SUPPORT	1			
6	6300160	NUT	1			
7	6314002	NUT	1			
8	1790034	RETRIEVER	1			

;
OTY.
REQ'D
Т. 1
L. 1
1
1
1
1
1
1
1
P.





<u>CAGE TYPE VALVE KIT</u>
(SPHERICAL, BOTTOM GUIDED, DISC, OR BALL)

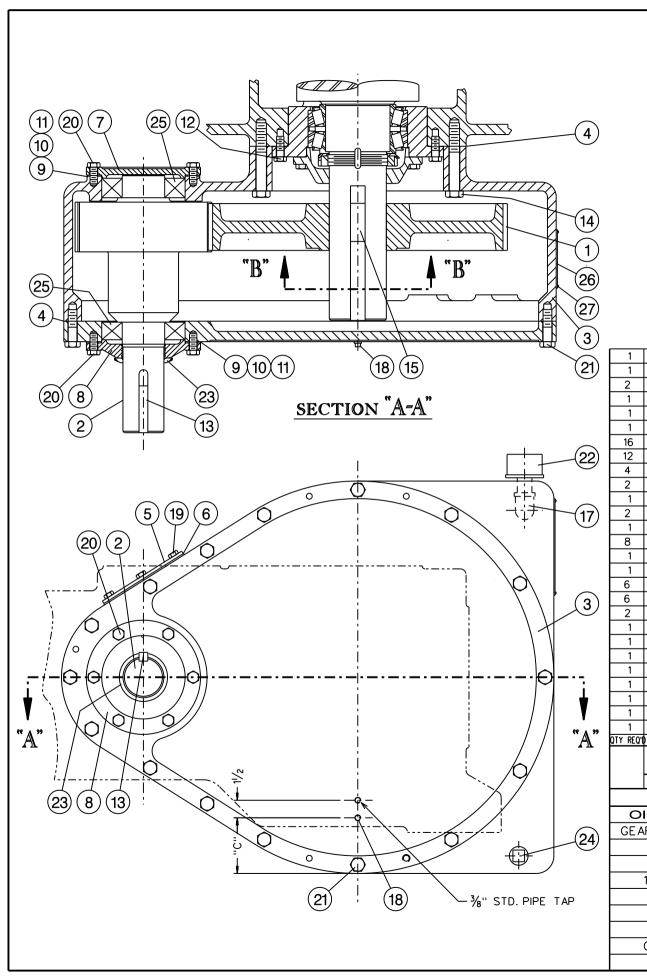
NATIONAL OILWELL VARCO TAPERED SEAT VALVE KIT

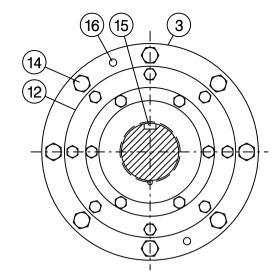
HATIONAL OILWELL VARCO
HOUSTON, TEXAS U.S.A ENGINEERING, McALESTER, OKLAHOMA

TITLE VALVE SERVICE KITS
200T-5 PLUNGER PUMP

SIZE REFERENCE No. DRAWING No.
1717968

SCALE 1 / 4 EST WT SHEET 1 OF 1





SECTION "B-B"

ITEM *1 REMOVED FOR CLARITY

				7470	2005				LOOPEN DO HO DONE TO 1/11	0.7
1				7178					SCREW, RD HD DRIVE *2 x 1/4"	27
1				17110					PLATE, NAME & INSTRUCTION	26
2					3621				BEARING, PINION SHAFT	25
1					5059				PLUG, MAGNETIC DRAIN 11/4	24
1					523				EXCLUDER, BRG	23
1				7802					CAP, BREATHER *S-183	22
16				7000	443-11				SCREW, HEX HD CAP 3/4" x 23/4"	21
12				7000	395-11				SCREW, HEX HD CAP 5/8" x 11/2"	20
4				70002	206-11				SCREW, HEX HD CAP 3/8" x 3/4"	19
2				6874	1003				PLUG, STD PIPE ¾"	18
1				6829	8008				ELBOW, STD 1" x 90° STREET	17
2				6581	072				PIN, TAPER *10 x 41/2"	16
1				2403	3101				KEY, GEAR 1" x 1" x 3 ¹ / ₄ "	15
8				2405	5018				SCREW, HEX HD DRLD 1/8" x 41/2"	14
1				2402	2990				KEY, PINION $\frac{3}{4}$ " x $\frac{3}{4}$ " x 4"	13
1				1713	621				RETAINER, CRANKSHAFT BRG	12
6				1713	627				SHIM, BEARING RETAINER .007	11
6				1713	625				SHIM, BEARING RETAINER .005	10
2				1713	620				SHIM, BEARING RETAINER .020	9
1				1713	605				CAP, H.S. PINION BRG OPEN	8
1				1713	604				CAP, H.S. PINION BRG BLIND	7
1				1108	3210				GASKET, INSPECTION COVER	6
1				1108	3110				COVER, INSPECTION	5
1				78172	00-68				GASKET, LOCTITE PLASTIC	4
1	1713682	1713622	1713602	1713602	1713602	1713602	1713602	1713602	HOUSING CPT, GEAR REDUCER	3
1	1713684	1713619	1713614	1713624	1713617	1713616	1713613	1713612	PINION	2
1	1713683	1713618	1713609	1713623	1713607	1713608	1713610	1713611	GEAR	1
TY REQ'D	PART NO.	PART NO.	PART NO.	DESCRIPTION /MAT'L./SPEC.	ITEM NO.					
	1713637	G1713635	1713632	1713636	1713634	1713633	1713631	1713630		
	5.63 RATIO	4.84 RATIO	4.38 RATIO	3.69 RATIO	3.36 RATIO	3.25 RATIO	2.89 RATIO	2.27 RATIO		
「		GEAR RE	DUCER AS	SSY. COMP	LETE BILL	OF MATE	RIAL No.'s			
					LICT	OF MATERIAL				

LIST OF MATERIAL

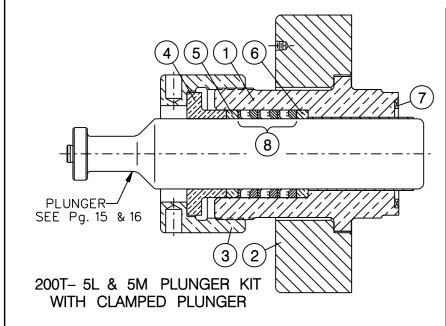
OIL LEVEL LOCATION	ON
GEAR RED. CPT. / RATIO	"C"
1713630 / 2.27	43/4
1713631 / 2.89	33/4
1713633 / 3.25	31/2
1713634 / 3.36	31/2
1713636 / 3.69	21/2
1713632 / 4.38	21/2
G1713635 / 4.84	21/2
1713637 / 5.63	21/2

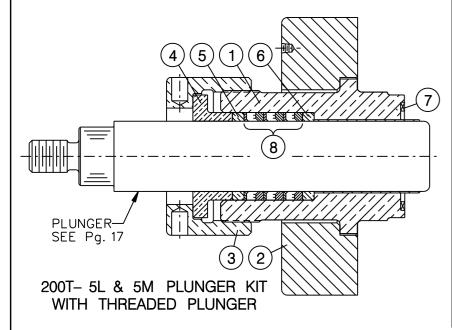
NATIONAL OILWELL VARCO

GEAR REDUCER ASSEMBLY 200T-5 PLUNGER PUMP

SIZE	REFERENC	E No.	DRAWING	No.		REV
B				1717	7969	
SCALE		ECT W	т			

SCALE 1 /8 EST WT SHEET 1 OF 1





1	6422346 2410031-347		7
		· · · · · · · · · · · · · · · · · · ·	7
1	1712513	2¾" SLEEVE WASHER	
1	1712514	3" SLEEVE WASHER	
1	1712515	31/4" SLEEVE WASHER	
1	1712516	31/2" SLEEVE WASHER	707
1	1712517	3¾" SLEEVE WASHER	
1	1712518	4" SLEEVE WASHER	
2	1712095	2¾" WASHER	
2	1712096	3" WASHER	1
2	1712097	31/4" WASHER	_ ا
2	1712098	31/2" WASHER	5
2	1712099	3¾" WASHER	1
2	1712100	4" WASHER	1
1	1712089	2¾" GLAND	
1	1712090	3" GLAND	1
1	1712091	31/4" GLAND	1.
1	1712092	31/2" GLAND	4
1	1712093	3¾" GLAND	1
1	1712094	4" GLAND	1
1	1712065	NUT, ADJUSTING	3
1	1716034	RETAINER, STUFFING BOX	2
1	1716078-2	23/4" PLG'R x 33/4" BORE STUFFING BO	x
1	1716078-2	3" PLG'R x 3¾" BORE STUFFING BOX	
1	1716079-2	31/4" PLG'R x 41/4" BORE STUFFING BO	k .
1	1716079-2	31/2" PLG'R x 41/4" BORE STUFFING BO	
1	1716080-2	$3\frac{3}{4}$ " PLG'R x $4\frac{3}{4}$ " BORE STUFFING BO	
1	1716080-2	4" PLG'R x 43/4" BORE STUFFING BOX	<u>'</u>
QTY REQ'D	PART NO.	DESCRIPTION	ITEM NO

200T- 5L PLUNGER KIT

1	6422324	2" - 850-N UNIVERSAL PACKING	
1	6422326	$2\frac{1}{8}$ " - 850-N UNIVERSAL PACKING	
1	6422329	21/4" - 850-N UNIVERSAL PACKING	
1	6422359	$2\frac{3}{8}$ " - 850-N UNIVERSAL PACKING	8
1	6422333	$2\frac{1}{2}$ " - 850-N UNIVERSAL PACKING	
1	6422335	25/8" - 850-N UNIVERSAL PACKING	
1	6422337	$2\frac{3}{4}$ " - 850-N UNIVERSAL PACKING	
1	2410031-342	SEAL, STUFFING BOX	7
1	1712506	2" SLEEVE WASHER	
1	1712503	21/8" SLEEVE WASHER	
1	1712507	2 ¹ / ₄ " SLEEVE WASHER	
1	1716092-2	2¾" SLEEVE WASHER	/6\
1	1716095-2	21/2" SLEEVE WASHER	
1	1713058	2%" SLEEVE WASHER	
1	1712509	2¾" SLEEVE WASHER	
2	1712057	2" WASHER	
2	1712333	21/8" WASHER	
2	1712058	2 ¹ / ₄ " WASHER	
2	1716091-2	2 ³ / ₈ " WASHER	5
2	1716094-2	21/2" WASHER	
2	1713057	25/8" WASHER	
2	1712060	$2\frac{3}{4}$ " WASHER	
1	1712051	2" GLAND	
1	1712332	2 ¹ / ₈ " GLAND	
1	1712052	2 ¹ / ₄ " GLAND	
1	1716090-2	$2\frac{3}{8}$ " GLAND	4
1	1716093-2	$2\frac{1}{2}$ " GLAND	
1	1713056	25/8" GLAND	
1	1712054	2¾" GLAND	
1	1712025	NUT, ADJUSTING	3
1	1716034	RETAINER, STUFFING BOX	2
1	1716075-2	2" PLG'R x 3" BORE STUFFING BOX	
1	1716075-2	21/8" PLG'R x 3" BORE STUFFING BOX	
1	1716075-2	21/4" PLG'R x 3" BORE STUFFING BOX	
1	1716076-2	23/8" PLG'R x 31/4" BORE STUFFING BO	< 1
1	1716076-2	$2\frac{1}{2}$ " PLG'R x $3\frac{1}{4}$ " BORE STUFFING BO $2\frac{5}{8}$ " PLG'R x $3\frac{1}{2}$ " BORE STUFFING BO	
1	1716077-2	$2\frac{5}{8}$ " PLG'R x $3\frac{1}{2}$ " BORE STUFFING BO	(
1	1716077-2	$2\frac{3}{4}$ " PLG'R x $3\frac{1}{2}$ " BORE STUFFING BO	<
QTY REQ'D		DESCRIPTION	ITEM NO.
		LIST OF MATERIAL	

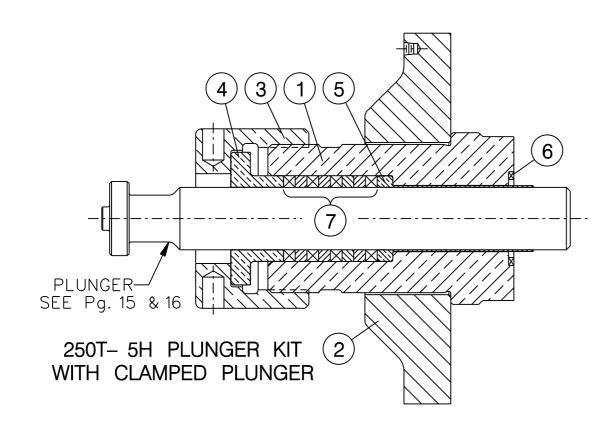
200T- 5M PLUNGER KIT

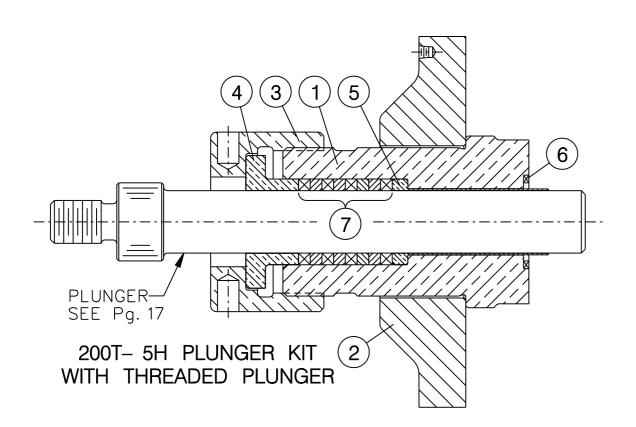
NATIONAL OILWELL VARCO ASSEMBLY, PLUNGER KIT

200T-5L & 5M TRIPLEX PUMP

USE ONLY WITH CERAMIC PLUNGER.
REPLACE ONE OF ITEM *5 WITH ITEM *6 SCALE 1 /4 EST WT

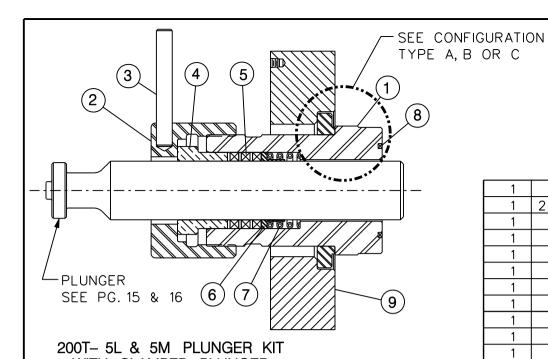
17<u>17970</u> SHEET 1 OF 1

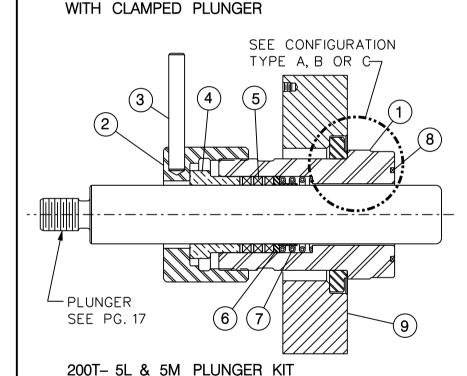




1 6420459 11/2" - 1045 UNIVERSAL PACKING							
1 6420460 $1\frac{5}{8}$ " - 1045 UNIVERSAL PACKING							
1 6420461 13/4" - 1045 UNIVERSAL PACKING	7						
1 6420462 17/8" - 1045 UNIVERSAL PACKING							
1 6420463 2" - 1045 UNIVERSAL PACKING							
1 2410031-334 SEAL, STUFFING BOX	6						
1 1712498 11/2" SLEEVE WASHER							
1 1712499 15/8" SLEEVE WASHER	\wedge						
1 1712552 1¾" SLEEVE WASHER	/5\						
1 1713101-2 17/8" SLEEVE WASHER							
1 1712554 2" SLEEVE WASHER							
1 1712049 11/2" GLAND							
1 1712159 $1\frac{5}{8}$ " GLAND							
1 1712050 1¾'' GLAND	4						
1 1713100-2 1½" GLAND							
1 1712527 2" GLAND							
1 1712025 NUT, ADJUSTING	3						
1 1713304-1 RETAINER, STUFFING BOX	2						
1 1716070-2 $1\frac{1}{2}$ " PLG'R x $2\frac{1}{2}$ " BORE STUFFING BOX	,						
1 1716070-2 $1\frac{5}{8}$ " PLG'R x $2\frac{1}{2}$ " BORE STUFFING BOX	,						
1 1716070-2 $1\frac{3}{4}$ " PLG'R x $2\frac{1}{2}$ " BORE STUFFING BOX	1						
1 1716071-2 $1\frac{7}{8}$ " PLG'R x $2\frac{3}{4}$ " BORE STUFFING BOX							
1 1716071-2 2" PLG'R x 23/4" BORE STUFFING BOX							
QTY REQ'D PART NO. DESCRIPTION	ITEM NO.						
LIST OF MATERIAL							

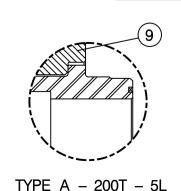
USE ONLY WITH CERAMIC PLUNGER SCALE 1/3 EST WT 1 OF

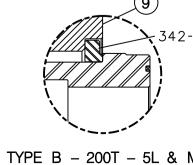




PLUNGER	RETAINER/ADAPTER CONFIG
SIZE	SEE DETAIL FOR TYPE
2''	TYPE C
21/8''	TYPE C
21/4"	TYPE B
2¾"	TYPE B
21/2"	TYPE B
25/8''	TYPE B
23/4	TYPE B
3''	TYPE B
31/4''	TYPE A
31/2"	TYPE A
33/4"	TYPE A
4''	TYPE A

WITH THREADED PLUNGER







(9) 342-933 ADAPTER

 $342-924 \mid 2\frac{3}{4}$ " PLG'R x $3\frac{3}{4}$ " BORE STUFFING BOK 342-924 3" PLG'R x $3\frac{3}{4}$ " BORE STUFFING BOX

 $342-923 \mid 3\frac{1}{4}$ " PLG'R x $4\frac{1}{4}$ " BORE STUFFING BOK

342-923 $3\frac{1}{2}$ " PLG'R x $4\frac{1}{4}$ " BORE STUFFING BOK 342-953 $3\frac{3}{4}$ " PLG'R x $4\frac{3}{4}$ " BORE STUFFING BO 342-953 4" PLG'R x $4\frac{3}{4}$ " BORE STUFFING BOX

> LIST OF MATERIAL 200T - 5L PLUNGER KIT

AN EXTRA SEAL GROOVE. USE BOTH SEALS.

1716034 RETAINER, STUFFING BOX

2410031-347 SEAL, STUFFING BOX

342-014 2¾" FOLLOWER

342-009 31/4" FOLLOWER

 $342-028 | 3\frac{1}{2}$ " FOLLOWER 342-359 3³/₄" FOLLOWER

342-360 4" FOLLOWER

342-022 2¾" GLAND 342-023 3" GLAND 342-020 31/4" GLAND

 $342-021 | 3\frac{1}{2}$ GLAND 342-127 33/4" GLAND 342-128 4" GLAND

342-928 3" & 2¾" NUT 342-927 3½" & 3¼" NUT

342-962 4" & 3¾" NUT

342-930 PIN

QTY REQ'D PART NO.

342-018 23/4" KEVLAR PACKING 342-019 3" KEVLAR PACKING

342-016 31/4" KEVLAR PACKING

342-017 31/2" KEVLAR PACKING 342-757 334" KEVLAR PACKING 342-758 4" KEVLAR PACKING

342-015 3" FOLLOWER

342-008

342-007

342-269

		· '		12/8, 2/2, 2/8, 2/4 & 2/8 3LAL, 311. DUA	<u>`</u>
		1		23/4" SEAL, STUFFING BOX	
2" STUFFING BOX P/N L342-908 IS	CLIT W	1 1		2 ¹ / ₈ " & 2" SPRING	_
AN EXTRA SEAL GROOVE. USE BOTH				$2\frac{1}{2}$ ", $2\frac{3}{8}$ " & $2\frac{1}{4}$ " SPRING	7
			342-270	25/8" SPRING	
RETAINER, STUFFING BOX	9	1	342-008	2¾" SPRING	
7 SEAL, STUFFING BOX	8	1	L342-368	2" FOLLOWER	
3" & 2¾" SPRING		1	342-353	21/8" FOLLOWER	
$3\frac{1}{2}$ " & $3\frac{1}{4}$ " SPRING	7	1	342-001	21/4" FOLLOWER	
4" & 3¾" SPRING		1	342-354	2%" FOLLOWER	6
2¾" FOLLOWER		1	342-002	$2\frac{1}{2}$ " FOLLOWER	
3" FOLLOWER		1	342-355	25%" FOLLOWER	
31/4" FOLLOWER]	1	342-014	2¾" FOLLOWER	
3½" FOLLOWER	6	1		2" KEVLAR PACKING	
3¾" FOLLOWER		1	342-751	21/8" KEVLAR PACKING	
4" FOLLOWER		1		21/4" KEVLAR PACKING	
2¾" KEVLAR PACKING		1		23/4" KEVLAR PACKING	-
3" KEVLAR PACKING		1		21/2" KEVLAR PACKING	5
31/4" KEVLAR PACKING	1 _	1	342-753	25/8" KEVLAR PACKING	
31/2" KEVLAR PACKING	5	1	324-018	23/4" KEVLAR PACKING	
3¾" KEVLAR PACKING		1	L342-168	2" GLAND	
4" KEVLAR PACKING		1	342-121	2 ¹ / ₈ " GLAND	
2¾" GLAND		1	342-005	2 ¹ / ₄ " GLAND	
3" GLAND		1	342-122	23/8" GLAND	┪ .
31/4" GLAND		1	342-006	2/2" GLAND	4
31/2" GLAND	4	1	342-123	25/8" GLAND	1
3¾" GLAND		1	342-022	2¾" GLAND	
4" GLAND	1	1	342-914	2 ¹ / ₈ " & 2" PIN	
PIN	3	1	342-930	$2\frac{7}{8}$ $2\frac{5}{8}$, $2\frac{1}{2}$, $2\frac{3}{8}$ & $2\frac{1}{4}$ PIN	3
3" & 2¾" NUT		1	L342-913	2½" & 2" NUT	
3 ¹ / ₂ " & 3 ¹ / ₄ " NUT	2	1	342-916	$2\frac{1}{2}$ ", $2\frac{3}{8}$ " & $2\frac{1}{4}$ " NUT	
4" & 3¾" NUT		1	342-928	2¾" & 2½" NUT	2
$2\frac{3}{4}$ " PLG'R x $3\frac{3}{4}$ " BORE STUFFING BO		1	L342-908	2" PLG'R x 2¾" BORE STUFFING BOX	
3" PLG'R x 3¾" BORE STUFFING BOX	1	1	342-948	21/8" PLG'R x 27/8" BORE STUFFING BOX	1
$3^{1}/4^{11}$ PLG'R x $4^{1}/4^{11}$ BORE STUFFING BC	,	1	342-915	21/4" PLG'R x 31/4" BORE STUFFING BOX	-
		1	342-915		
$3\frac{1}{2}$ " PLG'R x $4\frac{1}{4}$ " BORE STUFFING BC $3\frac{3}{4}$ " PLG'R x $4\frac{3}{4}$ " BORE STUFFING BC	X I	1	342-915	$2\frac{3}{8}$ " PLG'R x $3\frac{1}{4}$ " BORE STUFFING BOX $2\frac{1}{2}$ " PLG'R x $3\frac{1}{4}$ " BORE STUFFING BOX	1
4" PLG'R x 4¾" BORE STUFFING BOX		1	342-952	25/8" PLG'R x 35/8" BORE STUFFING BOX	-
DESCRIPTION	ITEM NO.	1	342-932		-
LIST OF MATERIAL	TIEW NU.	QTY REQ'D		DESCRIPTION	ITEM NO
		עוו הבעע	PART NU.	LIST OF MATERIAL	THEM NO
00T – 5L PLUNGER KIT					
			20	OT – 5M PLUNGER KIT	
			_		_

1716034 RETAINER, STUFFING BOX

2410031-342 $2\frac{1}{2}$ ", $2\frac{1}{2}$ ", $2\frac{3}{8}$ ", $2\frac{1}{4}$ " & $2\frac{1}{8}$ " SEAL, STF. BOX

2410031-342 2" SEAL, STUFFING BOX

2410031-334 2" SEAL, STUFFING BOX

342-958 ADAPTER

ASSEMBLY, SS PLUNGER KITS WITH KEVLAR PACKING 200T-5L/5M TRIPLEX PUMP SIZE REFERENCE No. DRAWING No.

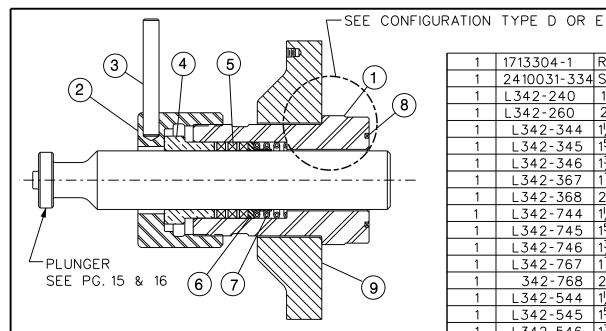
NATIONAL OILWELL VARCO

9

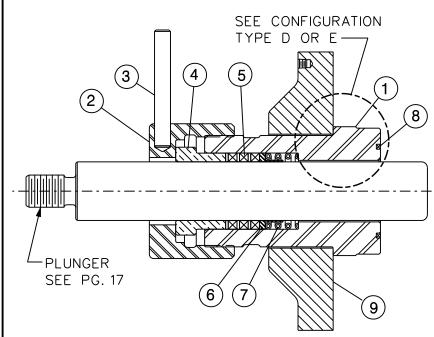
8

717972 В SCALE 1/4 EST WT SHEET 1 OF

TYPE C - 200T - 5M



200T- 5L, 5M & 5H PLUNGER KIT WITH CLAMPED PLUNGER



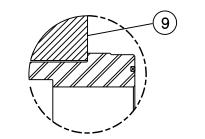
200T- 5L. 5M & 5H PLUNGER KIT WITH THREADED PLUNGER

PLUNGER	RETAINER/ADAPTER CONFIG
SIZE	SEE DETAIL FOR TYPE
11/2"	TYPE E
15/8''	TYPE E
13/4''	TYPE E
17/8''	TYPE E
2"	TYPE E
21/8''	TYPE E
21/4	TYPE D
23/8"	TYPE D
21/2"	TYPE D
25/8''	TYPE D
2¾"	TYPE D
3''	TYPF D

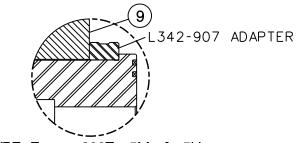
1	1713304-1	RETAINER, STUFFING BOX	9
1	2410031-334	SEAL, STUFFING BOX	8
1	L342-240	$1\frac{3}{4}$ ", $1\frac{5}{8}$ " & $1\frac{1}{2}$ " SPRING	7
1	L342-260	2" & 17/8" SPRING	/
1	L342-344	1½" FOLLOWER	
1	L342-345	15/8'' FOLLOWER	
1	L342-346	1¾" FOLLOWER	6
1	L342-367	1½" FOLLOWER	
1	L342-368	2" FOLLOWER	
1	L342-744	11/2" KEVLAR PACKING	
1	L342-745	15/8" KEVLAR PACKING	
1	L342-746	1¾'' KEVLAR PACKING	5
1	L342-767	1½" KEVLAR PACKING	J
1	342-768	2" KEVLAR PACKING	
1	L342-544	1 ¹ / ₂ " GLAND	
1	L342-545	15/8" GLAND	
1	L342-546	1¾'' GL AND	4
1	L342-167	1½" GLAND	
1	L342-168	2" GLAND	
1	342-914	PIN	3
1	L342-913	NUT	2
1	342-919	$1\frac{1}{2}$ " PLG'R x $2\frac{1}{2}$ " BORE STUFFING BOX	
1	342-919	15/8" PLG'R x 21/2" BORE STUFFING BOX	1
1	342-919	$1\frac{3}{4}$ " PLG'R x $2\frac{1}{2}$ " BORE STUFFING BOX	, I
1	L342-908	1½" PLG'R x 2¾" BORE STUFFING BOX	
1	L342-908	2" PLG'R x 23/4" BORE STUFFING BOX	
	20	00T- 5H PLUNGER KIT	
1	1713304-1	RETAINER, STUFFING BOX	9
1	0.4100.71.74.7	CEAL CILICING DOV	0

1	1713304-1	RETAINER, STUFFING BOX	9
1	2410031-347	SEAL, STUFFING BOX	8
1	342-008	3" & 2¾" SPRING	7
1	342-014	2¾" FOLLOWER	6
1	342-015	3" FOLLOWER	
1	342-018	2¾" KEVLAR PACKING	_
1	342-019	3" KEVLAR PACKING	5
1	342-022	2¾" GLAND	4
1	342-023	3" GLAND	4
1	342-930	PIN	3
1	342-928	NUT	2
1	342-924	$2\frac{3}{4}$ " PLG'R x $3\frac{3}{4}$ " BORE STUFFING BO	Κ ,
1	342-924	3" PLG'R x 3¾" BORE STUFFING BOX	l
QTY REQ'D	PART NO.	DESCRIPTION	ITEM N
		LIST OF MATERIAL	•

200T- 5L PLUNGER KIT



TYPE D - 200T- 5L & M



 $L342-913 | 2\frac{1}{8}$ " & 2" NUT 342-916 $2\frac{1}{2}$ ", $2\frac{3}{8}$ " & $2\frac{1}{4}$ " NUT 2 $342-928 \mid 2\frac{3}{4}$ " & $2\frac{5}{8}$ " NUT L342-908 2" PLG'R x 23/4" BORE STUFFING BOX $342-948 \mid 2\frac{1}{8}$ " PLG'R x $2\frac{7}{8}$ " BORE STUFFING BOX $342-915 \mid 2\frac{1}{4}$ " PLG'R x $3\frac{1}{4}$ " BORE STUFFING BOX 342-915 | $2\frac{3}{8}$ " PLG'R x $3\frac{1}{4}$ " BORE STUFFING BOX 342-915 $2\frac{1}{2}$ " PLG'R x $3\frac{1}{4}$ " BORE STUFFING BOX 342-952 2\(\frac{9}{8}\)" PLG'R x 3\(\frac{9}{8}\)" BORE STUFFING BOX 342-924 $2\frac{3}{4}$ " PLG'R x $3\frac{3}{4}$ " BORE STUFFING BOX QTY REQ'D PART NO. ITEM NO. DESCRIPTION LIST OF MATERIAL 200T - 5M PLUNGER KIT

RETAINER, STUFFING BOX

2410031-347234" SEAL, STUFFING BOX

342-000 $2\frac{1}{2}$ ", $2\frac{3}{8}$ " & $2\frac{1}{4}$ " SPRING

L342-260 $2\frac{1}{8}$ " & 2" SPRING

 $342-014 | 2\frac{3}{4}$ " FOLLOWER

342-768 2" KEVLAR PACKING 342-751 $2\frac{1}{8}$ " KEVLAR PACKING 342-003 21/4" KEVLAR PACKING

342-752 23%" KEVLAR PACKING

342-004 $2\frac{1}{2}$ KEVLAR PACKING 342-753 25%" KEVLAR PACKING

324-018 $2\frac{3}{4}$ " KEVLAR PACKING

342-930 $2\frac{3}{4}$ ", $2\frac{5}{8}$ ", $2\frac{1}{2}$ ", $2\frac{3}{8}$ " & $2\frac{1}{4}$ " PIN

L342-168 2" GLAND 342-121 $2\frac{1}{8}$ " GLAND 342-005 21/4" GLAND 342-122 | 23/8" GLAND 342-006 $2\frac{1}{2}$ " GLAND 342-123 | 25/8" GLAND 342-022 2¾" GLAND $342-914 | 2\frac{1}{8}$ " & 2" PIN

342-270 2⁵/₈" SPRING 342-008 $2\frac{3}{4}$ " SPRING L342-368 2" FOLLOWER $342-353 | 2\frac{1}{8}$ " FOLLOWER 342-001 21/4" FOLLOWER 342-354 23%" FOLLOWER 342-002 21/2" FOLLOWER 342-355 25%" FOLLOWER

2410031-342 25/8", 21/2", 23/8", 21/4", 21/8" & 2" SEAL, STF. BOX



ASSEMBLY. SS PLUNGER KITS WITH KEVLAR PACKING 200T-5L/5M/5H TRIPLEX PUMP

SIZE REFERENCE No. DRAWING No. 717973 В SCALE 1/4 SHEET 1 OF 1

TYPE E - 200T- 5M & 5H

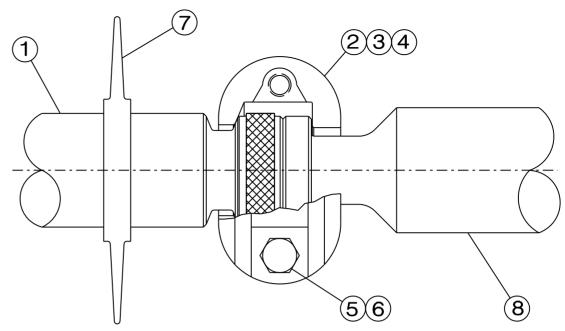
7

5

3

	•
1	5

	BILL OF MATERIAL		
ITEM	PART NO.	DESCRIPTION	
1	340-019	INTERMEDIATE ROD STAINLESS	
2	1716037	CLAMP CPT.	
3	1716035	BOLT HALF	
4	1716036	THREAD HALF	
5	700031211	SCREW, H.H. CAP	
6	7616050	WASHER, SPRING LOCK	
7	1717016	BAFFLE, INTERMEDIATE ROD	




STRAIGHT / TAPER CLAMP

	PLUNGERS FOR STRAIGHT / TAPER CLAMPS			
	200T - 5L			
ITEM	*PART NO.*	PART NO.	DESCRIPTION	
8	1716166	340-204	4" CARBIDE PLUNGER	
	1716165	340-203	3-3/4 " CARBIDE PLUNGER	
	1716164	340-010	3-1/2 " CARBIDE PLUNGER	
	1716163	340-004	3-1/4 " CARBIDE PLUNGER	
	1716162	340-012	3" CARBIDE PLUNGER	
	1716160	340-011	2-3/4 " CARBIDE PLUNGER	
		200	T – 5M	
		200	1 3141	
	1716160	340-011	2-3/4" CARBIDE PLUNGER	
	1716159	340-202	2-5/8 " CARBIDE PLUNGER	
	1716158	340-150	2-1/2 " CARBIDE PLUNGER	
	1716157	340-201	2-3/8 " CARBIDE PLUNGER	
	1716156	340-149	2-1/4" CARBIDE PLUNGER	
	1716155	340-200	2-1/8 " CARBIDE PLUNGER	
	1716154	L340-148	2" CARBIDE PLUNGER	
		200	T – 5H	
		200	1 – 311	
	1716154	L340-148	2" CARBIDE PLUNGER	
	1716153	L340-147	1-7/8 " CARBIDE PLUNGER	
	1716152	L340-146	1-3/4 " CARBIDE PLUNGER	
	1716151	340-145	1-5/8 " CARBIDE PLUNGER	
	1716150	340-144	1-1/2" CARBIDE PLUNGER	

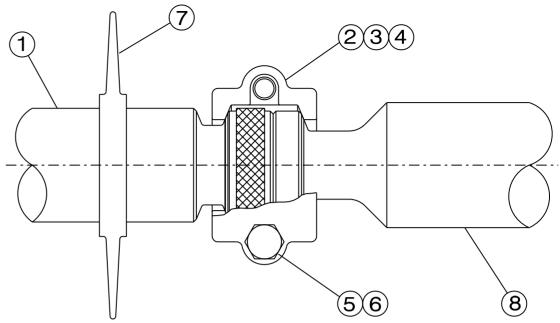
PLUN	PLUNGERS FOR STRAIGHT / TAPER CLAMP		
	200T - 5L		
TEM	PART NO.	DESCRIPTION	
8	1716066	4" CERAMIC PLUNGER	
	1716065	3-3/4 " CERAMIC PLUNGER	
	1716064	3-1/2 " CERAMIC PLUNGER	
	1716063	3-1/4 " CERAMIC PLUNGER	
	1716062	3" CERAMIC PLUNGER	
	1716060	2-3/4 " CERAMIC PLUNGER	
		200T - 5M	
	1716060	2-3/4" CERAMIC PLUNGER	
	1716059	2-5/8 " CERAMIC PLUNGER	
	1716058	2-1/2 " CERAMIC PLUNGER	
	1716057	2-3/8 " CERAMIC PLUNGER	
	1716056	2-1/4" CERAMIC PLUNGER	
	1716055	2-1/8 " CERAMIC PLUNGER	
	1716054	2" CERAMIC PLUNGER	
		200T – 5H	
	1716054	2" CERAMIC PLUNGER	
	1716053	1-7/8 " CERAMIC PLUNGER	
	1716052	1-3/4 " CERAMIC PLUNGER	
	1716051	1-5/8 " CERAMIC PLUNGER	
	1716050	1-1/2" CERAMIC PLUNGER	

* LISTED PART NUMBERS WERE PREVIOUSLY HARD COAT PLUNGERS.



7			•
	1	6	
	•	$\mathbf{\circ}$	

	BILL	OF MATERIAL
ITEM	PART NO.	DESCRIPTION
1	340-019	INTERMEDIATE ROD STAINLESS
2	340-007	CLAMP CPT.
3	340-007-1	BOLT HALF
4	340-007-2	THREAD HALF
5	195-092	SCREW, H.H. CAP
6	195-093	WASHER, SPRING LOCK
7	1717016	BAFFLE, INTERMEDIATE ROD



DOUBLE	TAPFR	$CI \Delta MP$

				ו ר
	PLUNGERS FOR DOUBLE TAPER CLAMPS			
	200T - 5L			
ITEM			DESCRIPTION	
8	1717170	340-270	4" CARBIDE PLUNGER	$\ \ $
	1717168	340-269	3-3/4 " CARBIDE PLUNGER	$\ $
	1717166	340-268	3-1/2 " CARBIDE PLUNGER	
	1717164	340-267	3-1/4 " CARBIDE PLUNGER	
	1717162	340-266	3" CARBIDE PLUNGER	
	1717160	340-265	2-3/4 " CARBIDE PLUNGER	
		200	T – 5M	
	1717160	340-265	2-3/4" CARBIDE PLUNGER	$\ $
	1717159	340-264	2-5/8 " CARBIDE PLUNGER	$\ $
	1717158	340-263	2-1/2 " CARBIDE PLUNGER	
	1717157	340-262	2-3/8 " CARBIDE PLUNGER	
	1717156	340-261	2-1/4" CARBIDE PLUNGER	
	1717155	340-260	2-1/8 " CARBIDE PLUNGER	
	1717154	340-259	2" CARBIDE PLUNGER	
	200T - 5H			
	1717154	340-259	2" CARBIDE PLUNGER	
	1717153	340-258	1-7/8 " CARBIDE PLUNGER	
	1717152	340-257	1-3/4 " CARBIDE PLUNGER	
	1717151	340-256	1-5/8 " CARBIDE PLUNGER	
	1717150	340-255	1-1/2" CARBIDE PLUNGER	

PLI	PLUNGERS FOR DOUBLE TAPER CLAMPS		
	200T - 5L		
ITEM	PART NO.	DESCRIPTION	
8	1717070	4" CERAMIC PLUNGER	
	1717068	3-3/4 " CERAMIC PLUNGER	
	1717066		
	1717064	3-1/4 " CERAMIC PLUNGER	
	1717062	3" CERAMIC PLUNGER	
	1717060	2-3/4 " CERAMIC PLUNGER	
		200T - 5M	
	1717060	2-3/4" CERAMIC PLUNGER	
	1717059	2-5/8 " CERAMIC PLUNGER	
	1717058	2-1/2 " CERAMIC PLUNGER	
	1717057	2-3/8 " CERAMIC PLUNGER	
	1717056	2-1/4" CERAMIC PLUNGER	
	1717055	2-1/8 " CERAMIC PLUNGER	
	1717054	2" CERAMIC PLUNGER	
		200T – 5H	
	1717054	2" CERAMIC PLUNGER	
	1717053	1-7/8 " CERAMIC PLUNGER	
	1717052	1-3/4 " CERAMIC PLUNGER	
	1717051	1-5/8 " CERAMIC PLUNGER	
	1717050	1-1/2" CERAMIC PLUNGER	

CAUTION: FOR REFERENCE ONLY

- OBSOLETE DESIGN-SEE DWG. 1717974 OR 1717976 FOR CURRENT DESIGN



TITLE PLUNGER/INTERMEDIATE ROD ASSY.

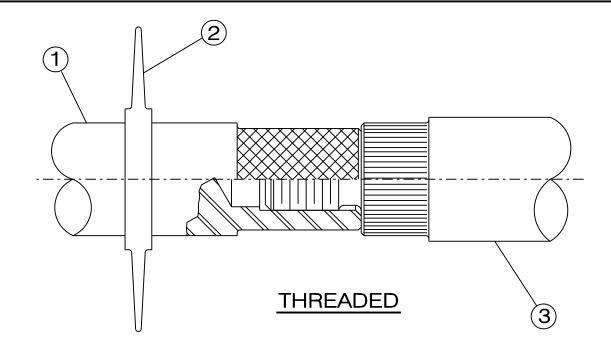
DOUBLE TAPER CLAMP
200T-5 PLUNGER PUMP

SIZE REFERENCE NO. DRAWING NO.

1717975

SCALE 1 / 1 EST WT SHEET 1 OF 1

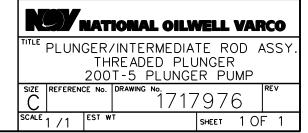
	BILL	OF MATERIAL
ITEM	PART NO.	DESCRIPTION
1	340-023	INTERMEDIATE ROD STAINLESS
2	1717016	BAFFLE, INTERMEDIATE ROD



	THREADED PLUNGERS			
	200T - 5L			
ITEM	*PART NO.*	PART NO.	DESCRIPTION	
3	1712264	340-199	4" CARBIDE PLUNGER	
	1712265	340-198	3-3/4 " CARBIDE PLUNGER	
	1712266	340-197	3-1/2 " CARBIDE PLUNGER	
	1712267	340-196	3-1/4 " CARBIDE PLUNGER	
	1712268	340-195	3" CARBIDE PLUNGER	
	17112269	340-194	2-3/4 " CARBIDE PLUNGER	
		200	T – 5M	
	1712269	340-194	2-3/4" CARBIDE PLUNGER	
	1712589	340-193	2-5/8 " CARBIDE PLUNGER	
	1712270	340-192	2-1/2 " CARBIDE PLUNGER	
	1712376	340-191	2-3/8 " CARBIDE PLUNGER	
	1712271	340-190	2-1/4" CARBIDE PLUNGER	
	1712447		2-1/8 " CARBIDE PLUNGER	
	1712272	L340-188	2" CARBIDE PLUNGER	
		200	T – 5H	
	1712272	L340-188	2" CARBIDE PLUNGER	
	1712445	L340-187	1-7/8 " CARBIDE PLUNGER	
	1712273	340-186	1-3/4 " CARBIDE PLUNGER	
	1712274	340-185	1-5/8 " CARBIDE PLUNGER	
	1712275	340-184	1-1/2" CARBIDE PLUNGER	

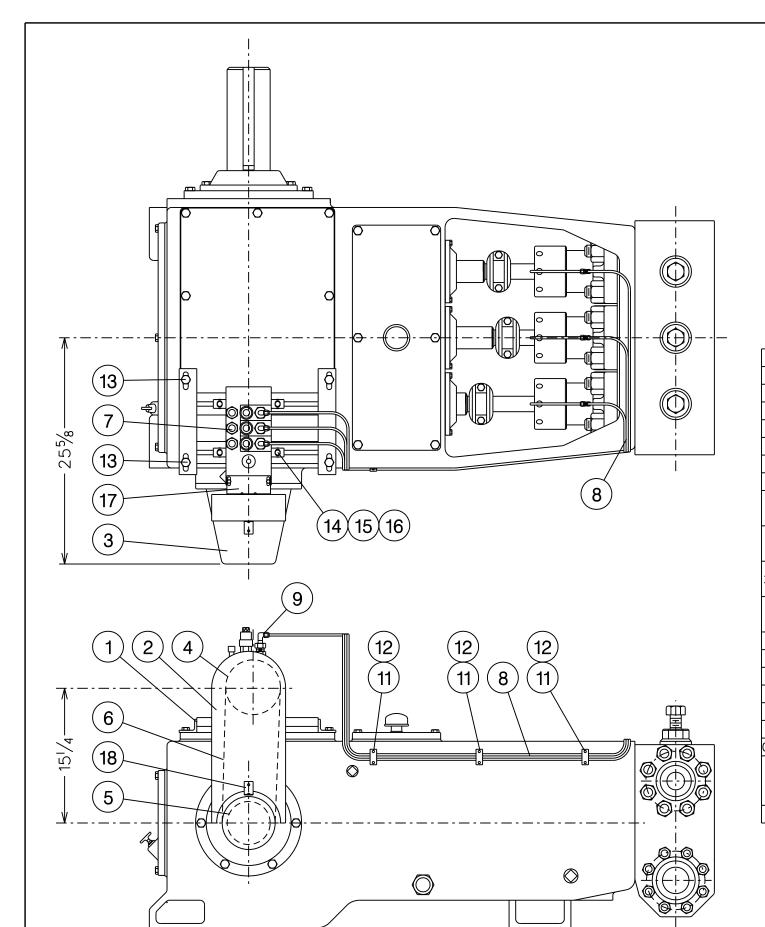
	THREADED PLUNGERS		
	200T – 5L		
ITEM	PART NO.	DESCRIPTION	
3	1712082	4" CERAMIC PLUNGER	
	1712081	3-3/4 " CERAMIC PLUNGER	
	1712080	3-1/2 " CERAMIC PLUNGER	
	1712079	3-1/4 " CERAMIC PLUNGER	
	1712078		
	1712042	2-3/4 " CERAMIC PLUNGER	
		200T – 5M	
	1712042	2-3/4" CERAMIC PLUNGER	
	1712588	2-5/8 " CERAMIC PLUNGER	
	1712041		
	1712377	2-3/8 " CERAMIC PLUNGER	
	1712040	2-1/4" CERAMIC PLUNGER	
	1712331	2-1/8 " CERAMIC PLUNGER	
	1712039	2" CERAMIC PLUNGER	
		200T – 5H	
	1712039	2" CERAMIC PLUNGER	
	1712459		
	1712038		
	1712150	1-5/8 " CERAMIC PLUNGER	
	1712037	1-1/2" CERAMIC PLUNGER	

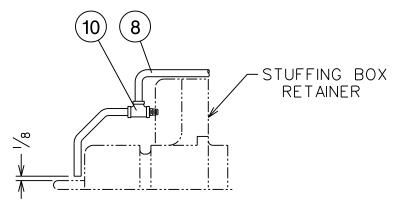
* LISTED PART NUMBERS WERE PREVIOUSLY HARD COAT PLUNGERS



17







DETAIL OF DRIP LUBE PIPING

SCALE : NONE

1	1790074	1790074	BRACKET, LUBRICATOR GUARD - BOTTOM	18
1	1790051	1790051	BRACKET, LUBRICATOR GUARD - TOP	17
4	6300070	6300070	NUT, HEX 7/6"	16
20	7600032	7600032	WASHER, 1/2" N TYPE A 1.062 O.D.	15
4	7000260-11	7000260-11	SCREW, HEX HEAD CAP 7/6x 2" LG.	14
4	7000306-11	7000306-11	SCREW, HEX HEAD CAP 1/2" x 13/4" LG.	13
6	7168073	7168073	SCREW, HEX HEAD #8-32 x 1/4" TYPE F SELF TAPPING	12
3	7802200	7802200	CLIP, MULTI-LINE TUBING	11
	25854704		TEE, $\frac{1}{4}$ " TUBE x $\frac{1}{4}$ " TUBE x $\frac{1}{4}$ " N.P.T S.S.	10
3		G7819165	TEE, 1/4" TUBE x 1/4" TUBE x 1/4" N.P.T.	10
	64226988		ELBOW, 90° x 1/4" TUBE x 1/8" N.P.T S.S.	
3		7804080	ELBOW, 90° $\times \frac{1}{4}$ " TUBE $\times \frac{1}{8}$ " N.P.T.	9
	64699402		TUBING, STAINLESS STEEL 1/4" O.D. x .035 WALL	
25 FT		7400420	TUBING, COPPER 1/4" O.D. x .032 WALL	8
1	7811072	7811072	LUBRICATOR, 3 FEED (LH)	7
1	7811071	7811071	LUBRICATOR, 3 FEED (RH)	1 ′
1	4712530	4712530	BELT, V - 2530	6
1	1713021	1713021	SHEAVE, DRIVER 6" PD	5
1	7200020	7200020	SHEAVE, LUBRICATOR 6.2" PD	4
1	1713112	1713112	COVER, CRANKSHAFT EXTENSION	3
1	1717216	1717216	GUARD, LUBRICATOR BELT (INCL. ITEMS 17 & 18)	2
1	G1717615	G1717615	BRACKET, LUBRICATOR	1
QTY REQ'I	PART No.		DESCRIPTION / MATERIAL / SPECIFICATION	ITEM NO.
	LUBRICATOR ASSY. COMPLETE WITH STAINLESS STEEL LINES			
	P/N 1717422RSS	P/N 1717422R	LICT OF MATERIAL	

LIST OF MATERIAL

NATIONAL OILWELL VARCO

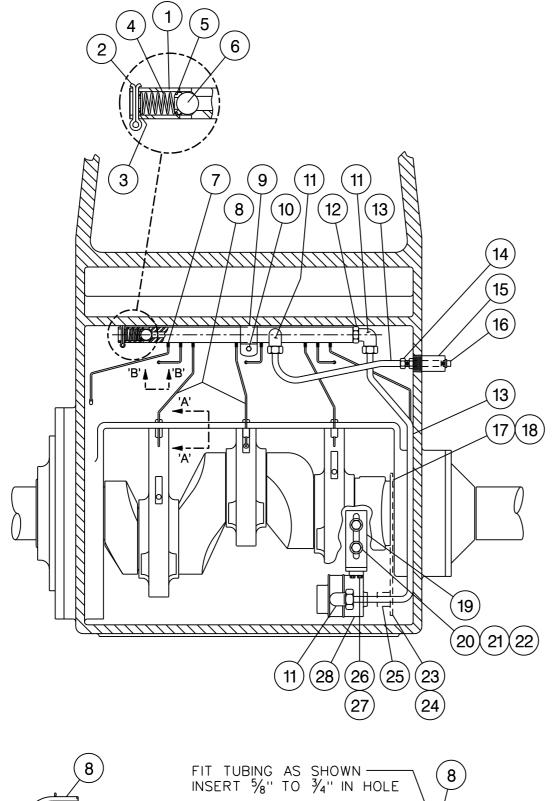
UBRICATOR ASSEMBLY PIPING
3-FEED LUBRICATOR (R.H. OR L.H.)
200T-5 TRIPLEX PLUNGER PUMP

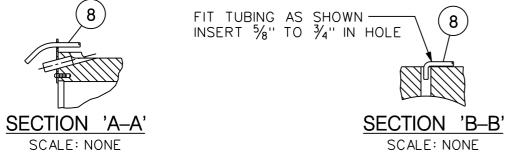
NOTE:

R.H. LUBRICATOR SHOWN SCALE NONE EST WT

SIZE REFERENCE No. DRAWING No. 1717977 A







1	7815073	PUMP, #1S-B & S#713-10-2	28
4	7619041	WASHER, 3/8" SPRING LOCK	27
4	7000208-11	SCREW, 3/8" X 1" HEX HD CAP	26
1	2404083	KEY, 1/8" X 1/8" X 5%" RD. ONE DEN	25
1	7027088	SCREW, #10 - 24 X 3/8" CUP POINT SET	24
1	G-7818143	SPROCKET, 13T - 1/2" PITCH - SINGLE	23
2	7600034	WASHER, 1/2" W TYPE A-1.375" OD	22
2	7619050	WASHER, 1/2" SPRING LOCK	21
2	7000304-11	SCREW, 1/2" X 11/4" HEX HD CAP	20
1	1717021	SUPPORT, PUMP MOUNTING	19
1	5802101	LINK, CONNECTING 1/2" SINGLE RC40	18
1	G5700021076	CHAIN, 3/8" SINGLE - 76 PITCHES - RC40	17
1	6874003	PLUG, 3/8" SQ. HD. SOLID PIPE	16
1	G-1717032	ADAPTER, GAUGE CONNECTION	15
1	G-7802483	CONNECTOR, #1468 X 8K (3/8" PIPE X"/JUBE)	14
1	G-7819150	TUBING, 1/2" SYNFLEX (4'-0")	13
1	6800042	BUSHING, 1/2" X 3/8" STD. PIPE	12
3	G-7804234	ELBOW, #1469 X 8K (3/8" PIPE X1/6UBE)	11
1	7000104-11	SCREW, 1/4" X 1/2" HEX HEAD CAP	10
1	7802065	CLAMP, 1" STD. PIPE	9
1	G-7400320	TUBING, 3/6" COPPER (6'-0")	8
8	G-7802484	CONNECTOR, #68 X 3 (1/8" X3/6" TUBE	7
1	1012093	BALL, VALVE	6
1	1709105	RETAINER, SPRING	5
1	1709103	SPRING, BALL VALVE	4
1	7600026	WASHER, 3/8W TYPE A-1" OD STL	3
1	6501612	PIN, 1/4" X 1 1/2" COTTER	2
1	G-1717031	PIPE, POWER END LUBRICATION	1
QTY REQ'	PART NO.	DESCIPTION /MATERIAL /SPECIFICATION	ITEM NO.
		LIST OF MATERIAL	

NATIONAL OILWELL VARCO

TITLE

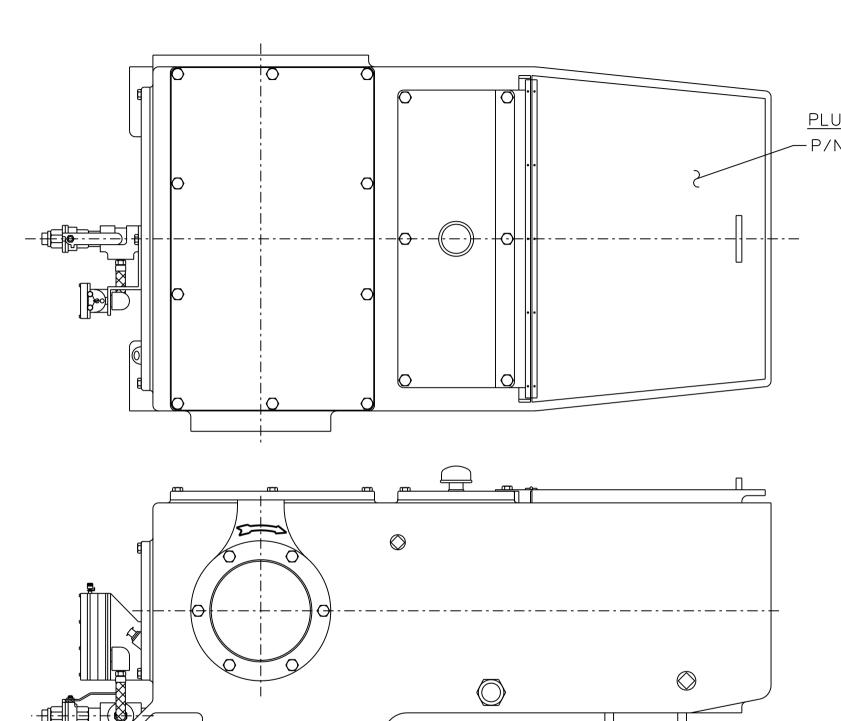
LOW SPEED LUBRICATION

200T-5/JWS-300/340 PLUNGER PUMP

SIZE REFERENCE No. DRAWING No.

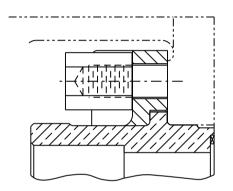
1717983

SCALE 1/8 EST WT SHEET 1 OF 1



PLUNGER CHAMBER COVER -P/N 1717344 (14 GA.STL.) 🖪

> STUFFING BOX RETAINER 13/8" ACORN NUT OPTION P/N 1712024 (ALUM. BRZ.)



200T- 5L, 5M or 5H

(STUFFING BOX & RETAINER SHOWN ARE REPRESENTATIVE ONLY)

MURPHY L-129 SHOWN

SWITCH MODEL, LOCATION & PIPING ARRANGEMENT WILL VARY DEPENDING ON APPLICATION



200T-5 TRIPLEX PLUNGER PUMP SIZE REFERENCE No. DRAWING No. 1717978 SHEET 1 OF 1

NOY NATIONAL OILWELL VARCO

OPTIONAL ACCESSORIES

Α	RPQ	10-27-97
REV.	BY	DATE



(FOR 6", 8" & 10") 6(8) (FOR 4")

14	7600020	WASHER, $\frac{5}{16}$ " (FOR 4")	14	
18	7600032	WASHER, $\frac{1}{2}$ " (FOR 6", 8" & 10")	13	
14	7000157-11	CAPSCREW, $\frac{5}{16}$ -18 x 1" LG. (FOR 4")	12	
18	7000304-11	CAPSCREW, $\frac{1}{2}$ -13 x $\frac{1}{4}$ " LG. (FOR 6", 8" & 10") 11	
1	1712218	GASKET, BLANKING PLATE (FOR 6", 8" & 10")	10	
1	6000004	GASKET, BLANKING PLATE (FOR 4")	10	
1	1712217	PLATE, BLANKING (FOR 6", 8" & 10"))	9	
1	X17-1569	PLATE, BLANKING (FOR 4")	9	
14	7600020	WASHER, $\frac{5}{16}$ " (FOR 4")	8	
18	7600032	WASHER, $\frac{5}{16}$ " (FOR 4") WASHER, $\frac{1}{2}$ " (FOR 6", 8" & 10")	7	
14	7000168-11	CAPSCREW, $\frac{5}{16}$ -18 x $3\frac{3}{4}$ " LG. (FOR 4")	6	
18	7000316-11	CAPSCREW, $\frac{1}{2}$ -13 x 4" LG. (FOR 6", 8" & 10")	5	
1	7500021	CHECK VALVE, $\frac{1}{8}$ " (FOR 4", 6", 8" & 10")	4	
1	1713201	10" PIPE BODY		
1	1712501	8" PIPE BODY	7	
1	1712251	6" PIPE BODY	3	
1	1712250	4" PIPE BODY		
1	1712327	10" DIAPHRAGM		
1	1712327	8" DIAPHRAGM	2	
1	1712327	6" DIAPHRAGM	2	
1	1712262	4" DIAPHRAGM		
1	1712329	10" DAMPENER		
1	1712329	8" DAMPENER	1	
1	1712329	6" DAMPENER	I	
1	1712290	4" DAMPENER		
	1713200	DAMPENER COMPLETE - 10" (29" LG.)		
	1712502	DAMPENER COMPLETE - 8" (29" LG.)		
	1712253	DAMPENER COMPLETE - 6" (28" LG.)		
	1712252	DAMPENER COMPLETE - 4" $(25\frac{1}{2}$ " LG.)		
QTY REQ'D	PART NO.	DESCRIPTION	ITEM NO.	
LIST OF MATERIAL				

NATIONAL OILWELL VARCO

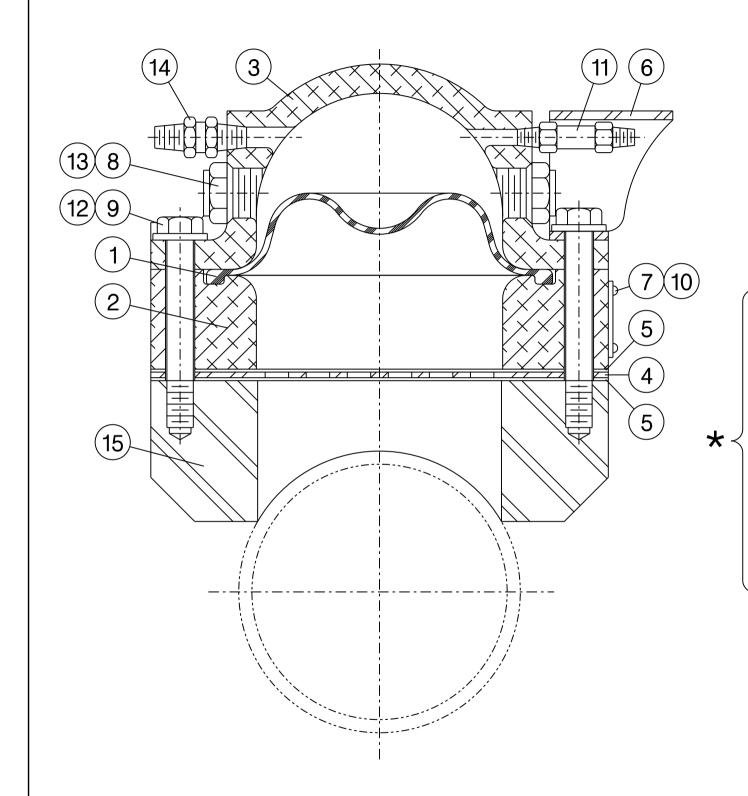
LE LOW PRESSURE PLASTIC BODY IN-LINE SUCTION DAMPENER (WELD-ON) PLUNGER PUMPS

SHEET 1 OF

**L/M FOR BLANKING PLATE ASSEMBLY B SIZE REFERENCE NO. DRAWING NO. 1717979

ITEMS #9 THRU #14 ARE NOT SHOWN FOALE 1/2 EST WT SHEET 1





1	1292234	PLATE, MOUNTING (FOR 12")	
1	1290209	PLATE, MOUNTING (FOR 10")	15
1	1290211	PLATE, MOUNTING (FOR 8")	
1	1291271	PLATE, MOUNTING (FOR 6")	
1	7500396	VALVE, RELIEF 1/4" NPT #559B-2M-70	14
1	7815106	PLUG, SIGHT TEDECO #W-54	13
32	7600036	WASHER, 16 N TYPE "A" 1.159 O.D.	12
1	7500021	VALVE, CHECK - DILL #02500-100AA-643VC	11
8	7178025	DRIVESCREW, #2 x 1/4" LG. ROUND HD.	10
32	7000361-11	CAPSCREW, $\frac{9}{16}$ -12UNC x 4" LG. HEX HD.	9
2	2410031-024	PACKING, SIGHT PLUG	8
1	2407136	PLATE, INSTRUCTION	7
1	1290228	GUARD, AIR VALVE	6
2	1290199	GASKET	5
1	1290198	RETAINER	4
1	1290197	COVER	3
1	1290196	SPACER	2
1	1290195	DIAPHRAGM	1
	1292233	DAMPENER COMPLETE - 12" (34 $\frac{1}{2}$ " LG.)	
	1290208	DAMPENER COMPLETE - 10" (34 $\frac{1}{2}$ " LG.)	
	1290210	DAMPENER COMPLETE - 8" (341/2" LG.)	
	1291270	DAMPENER COMPLETE - 6" (34 1/2" LG.)	
QTY REQ'D	PART NO.	DESCRIPTION	ITEM NO.
LIST OF MATERIAL			

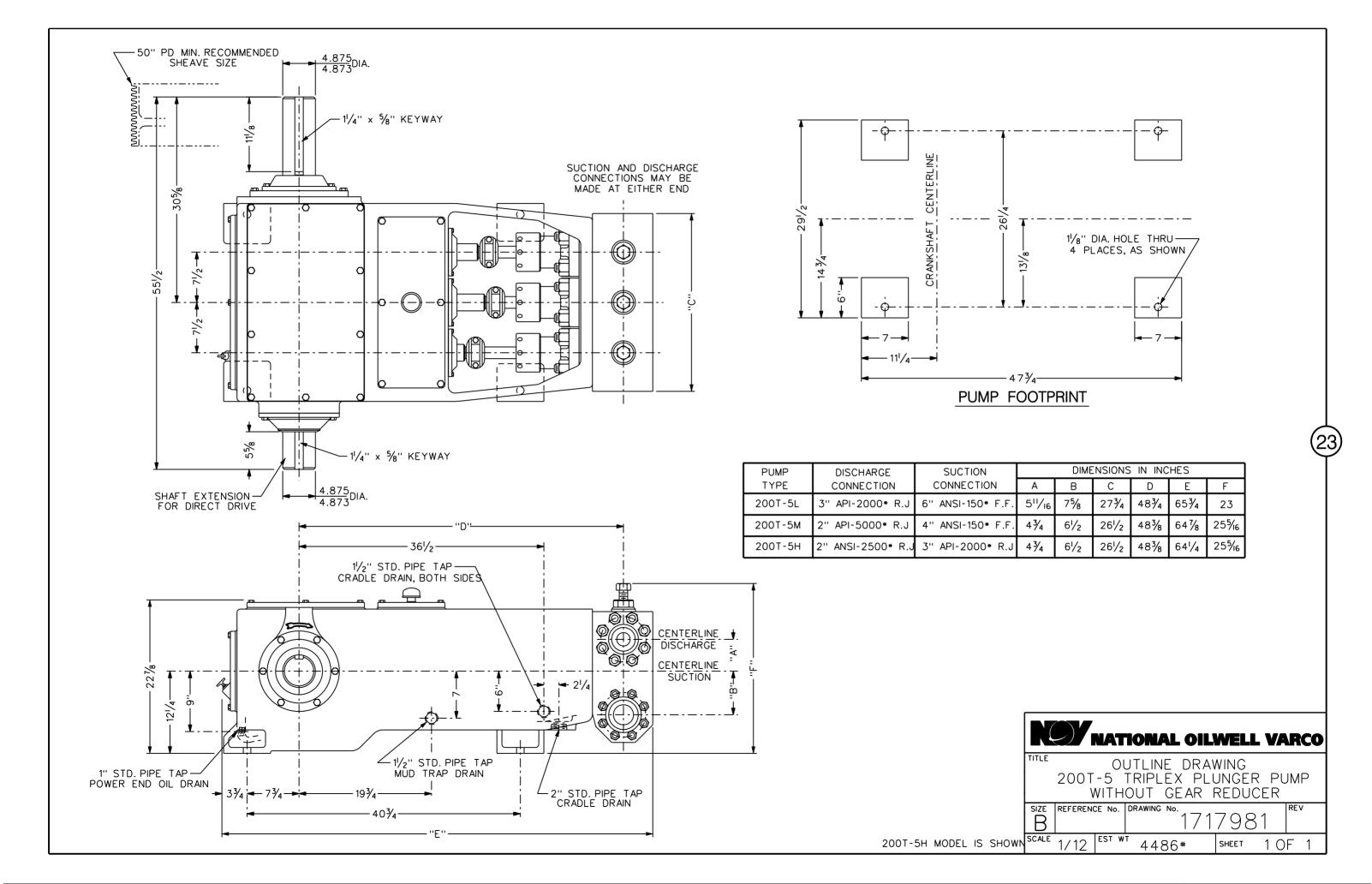
NATIONAL OILWELL VARCO

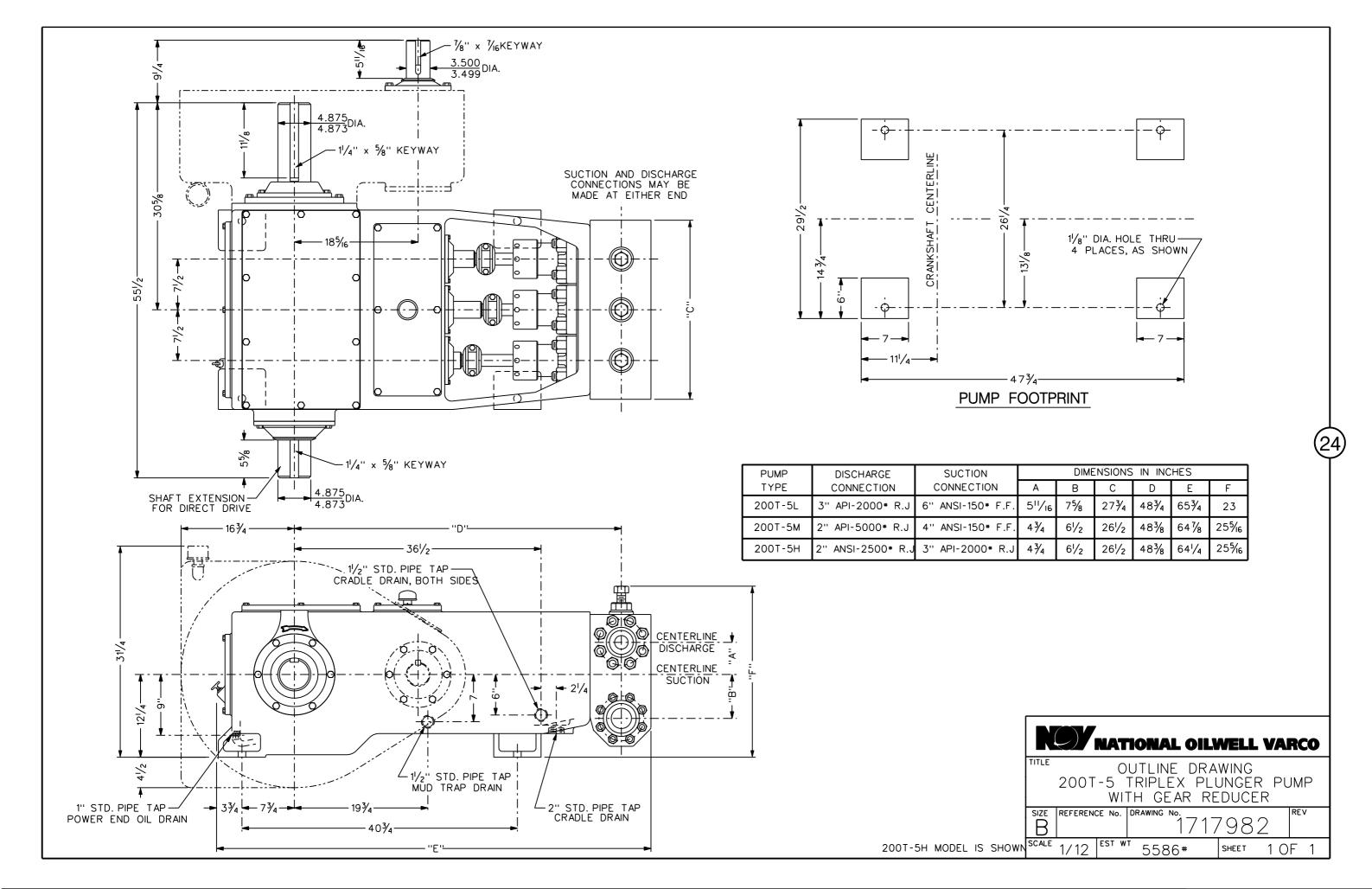
TLE HIGH PRESSURE ALUMINUM BODY
IN-LINE SUCTION DAMPENER (WELD-ON)
PLUNGER PUMPS

SIZE REFERENCE No. DRAWING No. 1717980


SCALE 1 / 2 EST WT SHEET 1 OF 1

★ FOR 6", 8", 10" & 12" DIA. DAMPENERS









With over 120 locations worldwide, National Oilwell Varco is located near you. To find the nearest Distribution Service Center, machinery center or repair facility, please give us a call at our main office listed below.

Or you can access our website at the URL listed below, where you may search by location or country.

http://www.nov.com/contactus/

Sales/Technical Information: USA Tollfree: 1 (800) 324-4706

Internet: http://www.nov.com

National Oilwell Varco is a leading manufacturer of reciprocating plunger pumps, Mission Fluid King centrifugal pumps, and fluid end replacement parts. We also offer a complete set of solutions to your fluid transfer challenges. For more Information, contact National Oilwell Varco directly at the Headquarters in Houston, Texas. All National Oilwell Varco products are available throughout the U.S. and around the world from service centers, authorized distributors, and representatives.

© Copyright 1999 by National Oilwell, L.P. All Rights Reserved. NATIONAL OILWELL, NATIONAL, and OILWELL are registered trademarks of NATIONAL OILWELL, L.P. Houston, Texas, USA. All other trademarks used are registered to their respective companies. The information and data in this brochure, including but not limited to pictures, photographs, charts, diagrams, drawings, lists, written comments, and specifications, are accurate to the best of our knowledge and belief, but are intended for general information only. Applications suggested for the materials and other information are described only to help readers make their own evaluations and decisions, and are neither guarantees nor are they to be construed as express or implied warranties of suitability for these or other applications. National Oilwell makes no warranty, either express or implied, beyond that stipulated in National Oilwell's Standard Terms and Conditions of Sale which are available upon request.