
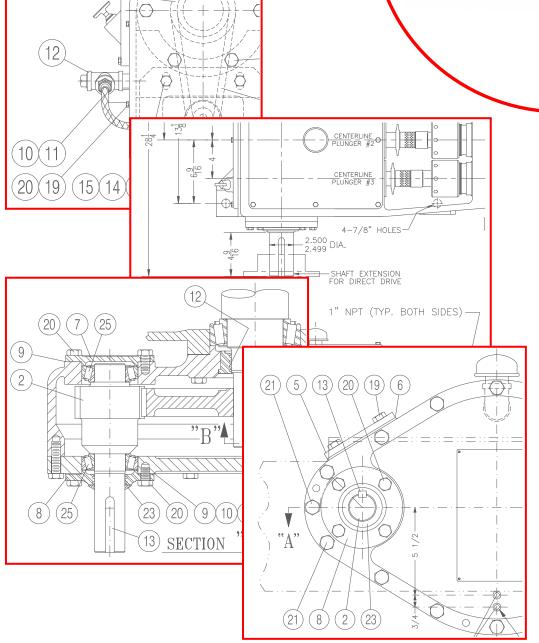


165T-5 Triplex **Plunger Pump Parts List**





Types: 165T-5L 165T-5M 165T-5H

Sales / Technical Information

USA Tollfree: 1 (800) 324-4706 Phone: 1 (918) 447-4600 Fax: 1 (918) 447-4677 Internet: http://www.nov.com

REVISED: FEBRUARY 22, 2008 REVISED: AUGUST 21, 2007 REVISED: FEBRUARY 9, 2005 ISSUE: MARCH 1, 2000



Parts List Triplex Plunger Pump 165T-5.



Rated input horsepower

"T" Triplex

Stroke Length (in.)

Fluid end pressure ranges

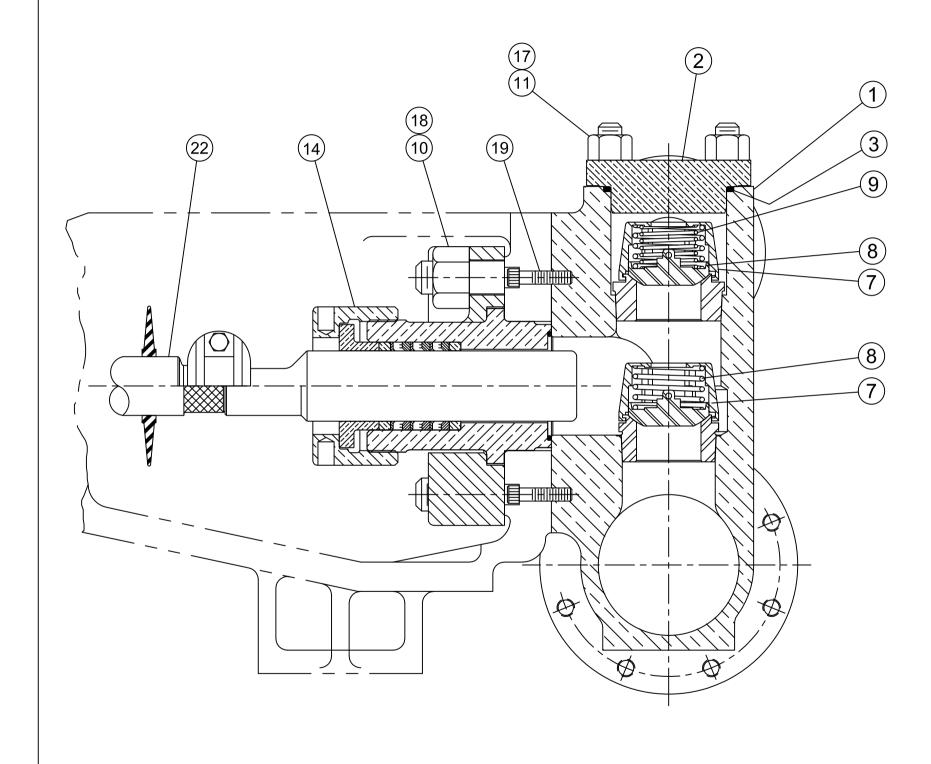
"L" Low, "M" Medium, "H" High

Index and Check List:

PAGE	DWG.	DESCRIPTION	SERIES OF	DATE OF
	NUMBER	DESCINI TION	ISSUE	ISSUE
1	1717138	ASSEMBLY, FLUID END, 165T-5L – ALUM. BRZ.	THIRD	8-21-07
2	1717139	ASSEMBLY, FLUID END, 165T-5M – ALUM. BRZ.	THIRD	8-21-07
3	1717140	ASSEMBLY, FLUID END, 165T-5H – ALUM. BRZ.	THIRD	8-21-07
4	1717135	POWER END ASSEMBLY	THIRD	7-20-07
5	1717136	CRANKSHAFT ASSEMBLY	FOURTH	2-28-07
6	1717131	SEVERE DUTY VALVE ASSEMBLY	SECOND	9-24-07
7	1717132	CAGE VALVE SERVICE - S.S. PLATE, BOTTOM GUIDED AND	FIRST	06-15-95
		BALL AND SEAT		
8	1717127	VALVE SERVICE KITS – SPHERICAL SEAT	SECOND	8-21-07
9	1717137	VALVE SERVICE KITS – NOV TAPERED SEAT AND CAGE TYPE	FIRST	06-15-95
10	1717141	GEAR REDUCER ASSEMBLY (ALL RATIOS)	SECOND	10-09-01
11	1717120	PLUNGER KIT ASSEMBLY – 165T-5L AND 5M	FIRST	06-15-95
12	1717121	PLUNGER KIT ASSEMBLY – 165T-5H	FIRST	06-15-95
13	1717125	S.S. PLUNGER KITS W/ KEVLAR PACKING – 165T-5L AND 5M	SECOND	06-15-95
14	1717126	S.S. PLUNGER KITS W/ KEVLAR PACKING – 165T-5L, 5M AND 5H	FIRST	06-15-95
15	1717122	PLUNGER W/ INTERM. ROD ASSY. STRAIGHT / TAPERED CLAMP	FIRST	06-15-95
16	1717123	PLUNGER W/INTERM. ROD ASSY. – DOUBLE TAPERED CLAMP (OBSOLETE)	FIRST	06-15-95
17	1717124	PLUNGER W/ INTERM. ROD ASSY. – THREADED PLUNGER	FIRST	06-15-95
18	1712225	LUBRICATOR PIPING ASSY.	FIRST	06-15-95
19	1717129	OPTIONAL ACCESSORIES	FIRST	06-15-95
20	1717133	LOW PRESSURE IN-LINE SUCTION DAMPENER (WELD-ON)	FIRST	06-15-95
21	1717134	HIGH PRESSURE IN-LINE SUCTION DAMPENER (WELD-ON)	FIRST	06-15-95
22	1717005	165T-5 OUTLINE DRAWING WITHOUT GEAR REDUCER	FIRST	06-15-95
23	1717007	165T-5 OUTLINE DRAWING WITH GEAR REDUCER	FIRST	06-15-95

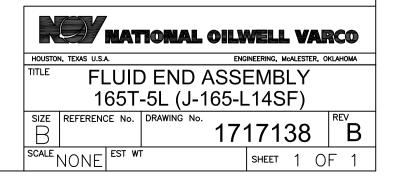
Revisions effective February 22, 2008 - revised page 6.

LTR	DESCRIPTION OF CHANGE	MADE CHKD	DATE	APPROVED	M NO
Α	REVISED	DCP RPQ	8.22.05	JCA	
В	REMOVED INDIVIDUAL VALVE AND SEAT PART NUMBERS	MTH RPQ	8.21.07		

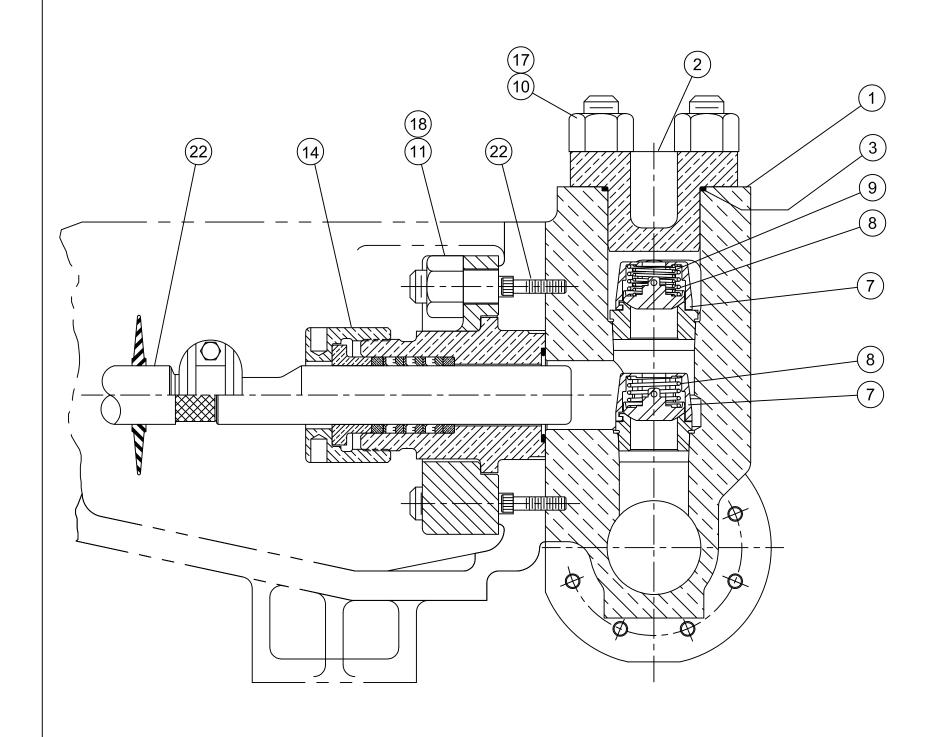


	3	SEE Pgs. 15-17	INTERMEDIATE ROD (SCREW OR CLAMP TYPE)	22
\triangle	16	7000444-11	SCREW, 3/4" x 3 HEX HD CAP (DISCH.)	21
\triangle	16	7000440-11	SCREW, 3/4" x 2 HEX HD CAP (SUCT.)	20
	4	7006309	SCREW, $\frac{1}{2}$ "-13 x $\frac{2}{4}$ " HEX SOC HD CAP	19
	12	6300220	NUT, 13/8"-6 HVY HEX	18
	12	6300160	NUT, 1"-8 HVY HEX	17
\triangle	2	6908025	RING, OVAL JOINT R-31	16
\triangle	2	6010007	GASKET, 6" 150# FLAT RING	15
	3	SEE Pgs. 11-17	STD. PLUNGER KIT SELECTION	14
\otimes	2	*45-A	CAPLUG - DISCH. FLG.	13
\otimes	2	* 1097	CAPLUG - SUCT. FLG.	12
	12	10000185	STUD, 1" x 3¾" LG	11
	12	10032367	STUD, $1\frac{3}{8}$ " x $7\frac{1}{2}$ " LG.	10
	1	1794026	SPRING, INNER	9
	1	1794025	SPRING, OUTER	8
	1	1794024-6	RETAINER, SPRING	7
	3	1794022-25	VALVE CPT., SPHERICAL DISCHARGE	6
	3	1794020-25	VALVE CPT., SPHERICAL SUCTION	5
*	1	1712326	BAR, STUFF. BOX ADJ. NUT	4
	3	2410031429	PACKING, TOP CYL. COVER	3
	3	1712073	COVER, CYLINDER TOP	2
	1	171296414	CYLINDER ONLY, FLUID (NI-ALUM. BRONZE)	1
	QTY REQ'D		DESCRIPTION	ITEM No.
		171296614-S	★ ITEM NOT SHOWN FOR CLARITY	
		STANDARD ASSY. w/ SPHER. TAPERED		
		SEAT VALVES		
			LIST OF MATERIAL	

SEE PAGE 6 FOR SEVERE DUTY VALVE ASSEMBLY

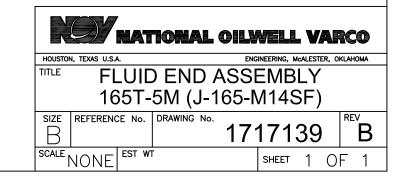


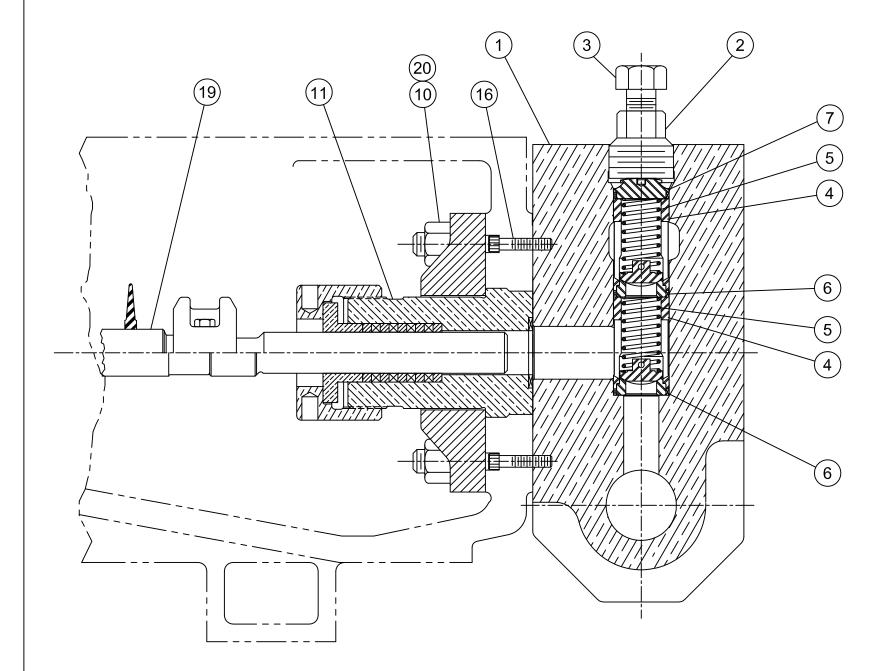
LTR	DESCRIPTION OF CHANGE	MADE CHKD	DATE	APPROVED	M NO
Α	REVISED	DCP RPQ	8.22.05	JCA	
В	REMOVED INDIVIDUAL VALVE AND SEAT PART NUMBERS	MTH RPQ	8.21.07		



		w/ SPHER. TAPERED SEAT VALVES	SHIPPED SEPERATELY LIST OF MATERIAL	
		171297114-S STANDARD ASSY.	★ ITEM NOT SHOWN FOR CLARITY ⊗ FOR SHIPPING PURPOSES ONLY	
	QTY REQ'D		DESCRIPTION	ITEM No
	1	171297314	CYLINDER ONLY, FLUID (NI-ALUM. BRONZE)	1
Ī	3	171203314	COVER, CYLINDER TOP	2
	3	2410031345	PACKING, TOP CYL. COVER	3
•	1	1712326	BAR, STUFF. BOX ADJ. NUT	4
Ī	3	1793020-25	VALVE CPT., SPHERICAL SUCTION	5
Ī	3	1793022-25	VALVE CPT., SPHERICAL DISCHARGE	6
Ī	1	1793024-6	RETAINER, SPRING	7
İ	1	1793025	SPRING, OUTER	8
İ	1	1793026	SPRING, INNER	9
İ	12	49-010-359	STUD, 1 1/2"-6 x 5 1/2" LG.	10
İ	12	10032367	STUD, 1 3/8"-6 x 7 1/2" LG	11
0	2	* 1063	CAPLUG - SUCT. FLG.	12
<u>ا</u> و	2	* 21	CAPLUG - DISCH. FLG.	13
_	3	SEE Pgs. 11-14	STD. PLUNGER KIT SELECTION	14
7	2	6010006	GASKET, 4" 150# FLAT RING	15
7	2	6908015	RING, OVAL JOINT R-24	16
İ	12	6300240	NUT, 1 1/2" HVY HEX	17
Ì	12	6300220	NUT, 1 3/8" HVY HEX	18
٦	4	7006309	SCREW, 1/2"-13 x 2 1/4" HEX SOC HD CAP	19
7	16	7000397-11	SCREW, 5/8" x 2 HEX HD CAP (SUCT.)	20
7	16	7000485-11	SCREW, 7/8" x 3 HEX HD CAP (DISCH.)	21
	3	SEE Pas. 15-16	INTERMEDIATE ROD (SCREW OR CLAMP TYPE)	22

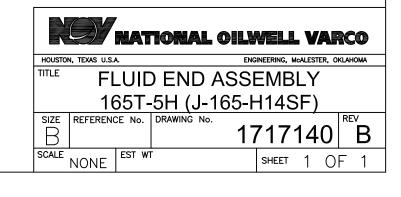
SEE PAGE 6 FOR SEVERE DUTY VALVE ASSEMBLY





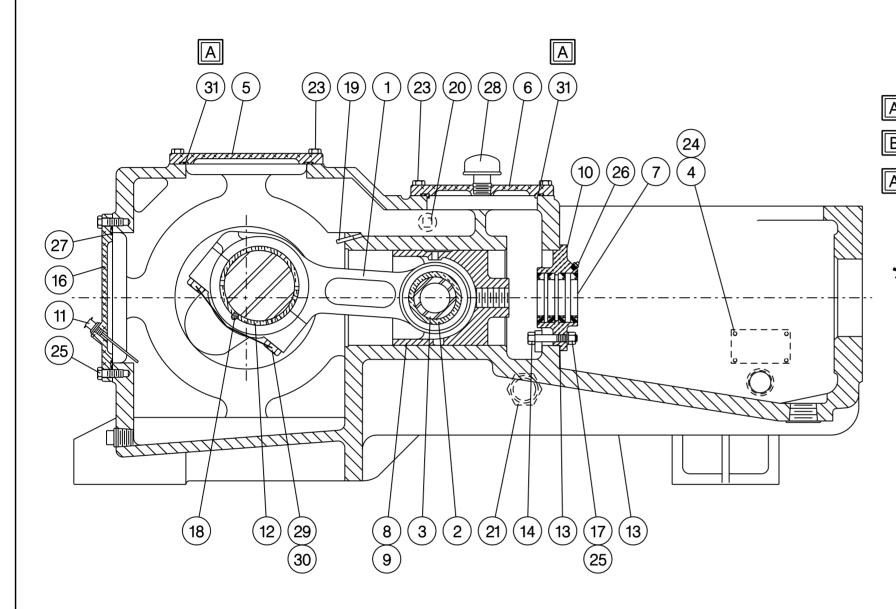
	40	670000	AULT 4.7/OU C. LIVVY LIEV	00
	12	6300220	NUT, 1 3/8" x -6 HVY HEX	20
	3		ROD, INTERMEDIATE (CLAMP OR THREADED TYPE)	19
Ŵ	16	700053011	SCREW, 1" x 4" LG. HEX HD CAP (DISCH.)	18
\triangle	16	700044411	SCREW, 3/4" x 3" LG. HEX HD (SUCTION)	17
	4	7006309	SCREW, 1/2" x 2 1/4" LG. HEX SOC HD CAP	16
\triangle	2	6908025	RING, OVAL JOINT R-31 (SUCTION)	15
\triangle	2	6908019	RING, OVAL JOINT R-26 (DISCH.)	14
\otimes	2	* 250	CAPLUG, DISCHARGE FLANGE	13
⊗	2	* 501	CAPLUG, SUCTION FLANGE	12
	3	SEE Pgs. 11-14	STANDARD PLUNGER KIT OPTIONS	11
	12	10032367	STUD, 1 3/8' x 7 1/2" LG.	10
*	1	1712326	BAR, STUFFING BOX ADJUSTING NUT	9
	6	1717090-25	VALVE CPT, SPHERICAL (INCL. 9 & 10)	8
	3	17134172	RETAINER, VALVE CAGE	7
	9	1712373	SEAL, VALVE CAGE	6
	6	1712486	SPRING, BALL VALVE	5
	6	17125854	CAGE, VALVE	4
	3	1713410	SCREW, CAGE LOADING	3
	3	17094842	COVER, CYLINDER TOP	2
	1	171247914	CYLINDER ONLY, FLUID (NI-ALUM. BRONZE)	1
	QTY REQ'D	PART No.	DESCRIPTION	ITEM No.
		171247714-S	★ ITEM NOT SHOWN FOR CLARITY	
		STANDARD ASSY w/ SPHER_TAPERED		
		SEAT VALVES		
			LIST OF MATERIAL	

SEE PAGE 6 FOR SEVERE DUTY VALVE ASSEMBLY



3

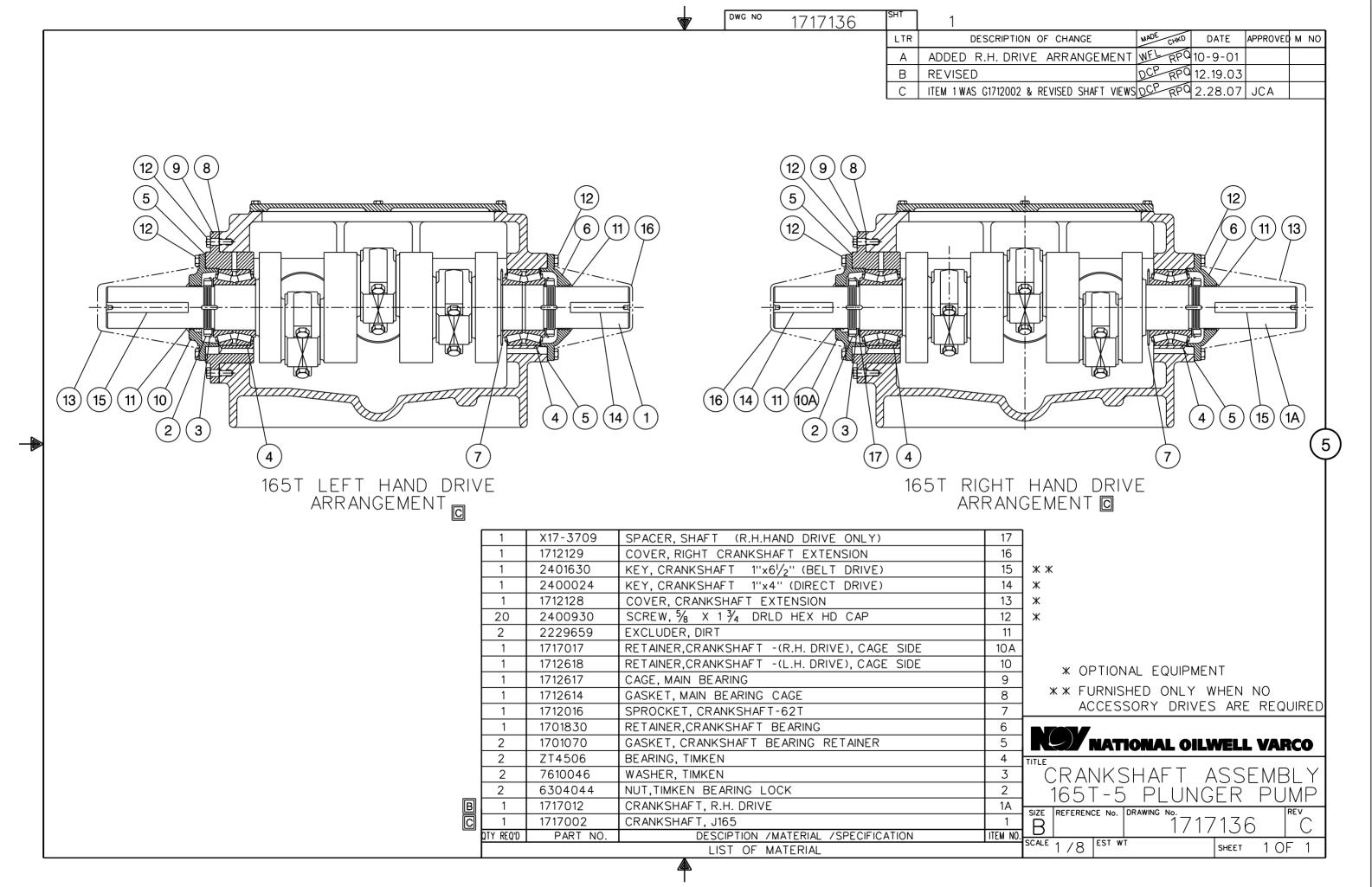
LTR	DESCRIPTION OF CHANGE	MADE CHKD	DATE	APPROVED	М	NO
Α	REVISED COVER GASKETS	DCP RPQ	10-17-00			
В	WAS P/N 1716016	MTH RPO	7.20.07			

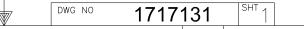



.		14747444	0.10457 700 00450	7.4	ı
A B		1717111	GASKET, TOP COVER	31	
\equiv		59-800-016	WIRE, 16 GA. ANNEALED	30	
B		21032044	BOLT, CONN. ROD - DRILLED HD	29	
		7802020	CAP, 1" BREATHER	28	
A		1717110	GASKET, REAR COVER	27	
		7805052	FITTING, LUBE 1/8	26	
		7618018	WASHER, 1/2 PARKER	25	
		7178025	DRIVESCREW, #2-1/4" ROUND HEAD	24	
		700030511	CAPSCREW, $\frac{1}{2}$ " x $\frac{1}{2}$ " LG. HEX HD	23	
*	2	7026299	SETSCREW, 1/2" x 1/2" LG. HEX SOCKET	22	
	1	6874012	PLUG, 11/2" STD SOLID SQ. HD.	21	
		6874008	PLUG, 1" STD SOLID SQ. HD.	20	
	3	6572420	PIN, $\frac{3}{8}$ " x $\frac{1}{4}$ " SPRING SLOT	19	
	1	6510604	PIN, $\frac{3}{8}$ " x $\frac{1}{2}$ " DOWEL	18	
	6	6308080	NUT, 1/2" ESNA	17	١,
	1	1717015	PLATE, POWER END REAR COVER	16	(
	1	1717001	FRAME, MAIN	15	١ ١
	6	1716031	BOLT, HOOK INT ROD	14	
	3	1716017	GASKET, INT ROD	13	
	6	1716012	BUSHING, CONN ROD	12	
	1	2400054	GAUGE, DIPSTICK OIL	11	
	3	1716009	RETAINER, WIPER	10	
	1	H7028104	SETSCREW, 1/4" x 1/2" LG. HEX SOC CONE	9	
	3	1716005	CROSSHEAD	8	
	12	1713297	WIPER, OIL JM 16203	7	
	1	1712014	PLATE, CROSSHEAD COVER	6	
		1712013	PLATE, POWER END TOP	5	
	1	G2407274	PLATE, WARNING	4	
	3	1716008	PIN, CROSSHEAD	3	
		1716010	BUSHING, CROSSHEAD PIN	2	
		G1716004	ROD CPT, CONNECTING (INCL. ITEM No. 2, 18 & 29		
		PART NO.	DESCIPTION /MATERIAL /SPECIFICATION	ITEM NO.	
			LIST OF MATERIAL		
					_

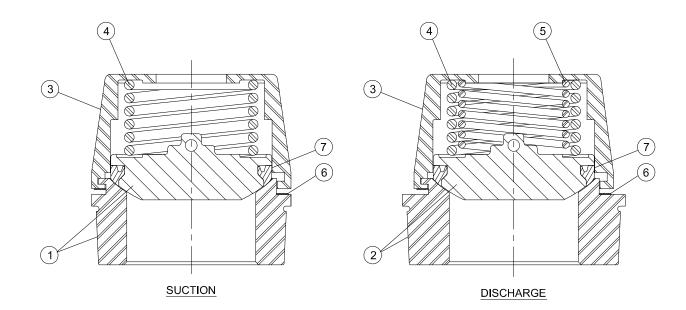
* ITEM NOT SHOWN FOR CLARITY

7		ATI	ONAL O	LW	ELL V	ARC	. O
HOUST	ON, TEXAS	U.S.A.	EN	IGINEERI	NG, McALE	STER, O	KLAHOMA
TITLE			MBLY, P 5 PLUN				
SIZE			DRAWING No.	17	171	35	REV
SCALE	NONE	EST W	Т		SHEET	10	F 1



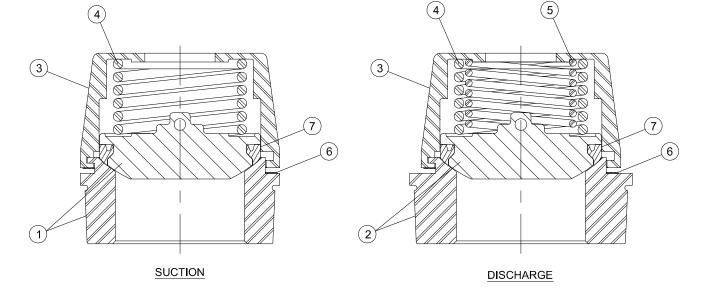






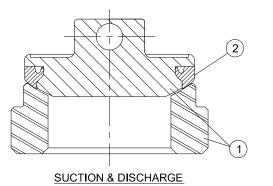
1	9707084	SEAL / INSERT	7
1	9707080	WAVE RING	6
1	1794026	SPRING, INNER	5
1	1794025	SPRING, OUTER	4
1	1794024-6W	RETAINER, SPRING	3
1	1794022-25SD	VALVE CPT., DISCHARGE - SEVERE DUTY	2
1	1794020-25SD	VALVE CPT., SUCTION - SEVERE DUTY	1
QTY REQ'D	PART No.	DESCRIPTION	ITEM No.

165T-5L
TAPERED SEAT
SPHERICAL SD TYPE



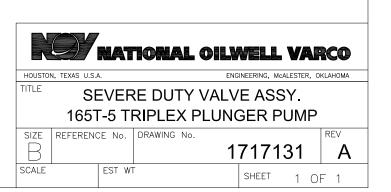
1	9707086	SEAL / INSERT	7
1	9707082	WAVE RING	6
1	1793026	SPRING, INNER	5
1	1793025	SPRING, OUTER	4
1	1793024-6W	RETAINER, SPRING	3
1	1793022-25SD	VALVE CPT., DISCHARGE - SEVERE DUTY	2
1	1793020-25SD	VALVE CPT., SUCTION - SEVERE DUTY	1
QTY REQ'D	PART No.	DESCRIPTION	ITEM No.

165T-5M TAPERED SEAT SPHERICAL SD TYPE



1	9707094	SEAL / INSERT	2
1	1717090-25SD	VALVE CPT., SUCTION & DISCHARGE - SEVERE DUTY	1
QTY REQ'D	PART No.	DESCRIPTION	ITEM No.

165T-5H CAGE TYPE SPHERICAL SD TYPE

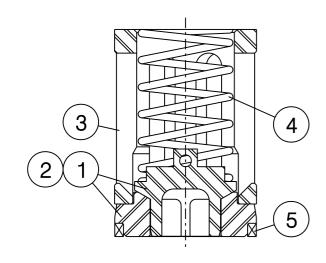




1	1712373	SEAL	6			
1	1712372	RETAINER, SPRING	5			
1	1712371	SPRING	4			
1	1712370-4	CAGE	3			
1	1712367	VALVE & SEAT (DISCHARGE)	2			
1	1712367	VALVE & SEAT (SUCTION)	1			
QTY REQ'D	PART NO.	DESCRIPTION	ITEM NO.			
LIST OF MATERIAL						

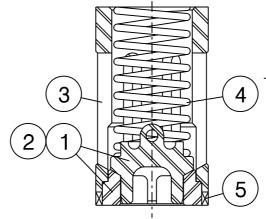
165T – 5H & 5PO CAGE TYPE BALL VALVE

1	1716112	SEAL	5				
1	1716336	SPRING	4				
1	1716335-4	CAGE	3				
1	1716330-25	VALVE & SEAT (DISCHARGE)	2				
1	1716330-25	VALVE & SEAT (SUCTION)	1				
QTY REQ'D	PART NO.	DESCRIPTION	ITEM NO.				
	LIST OF MATERIAL						



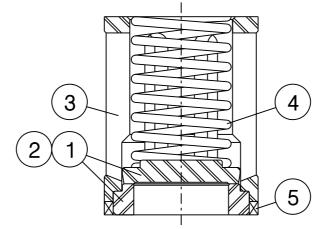
<u>165T – 5HCB</u> BOTTOM GUIDED CAGE TYPE VALVE

1	1713038	1712373	SEAL	5			
1	1713036	1712486	SPRING	4			
1	1713065-4	1712585-4	CAGE	3			
1	1713500-25	1717080-25	VALVE & SEAT (DISCHARGE)	2			
1	1713500-25	1717080-25	VALVE & SEAT (SUCTION)	1			
QTY REQ'D PART NO. PART NO. DESCRIPTION							
	LIST OF MATERIAL						



165T - 5MCA & 5HCA BOTTOM GUIDED CAGE TYPE VALVE

1	1713038	1712373	SEAL	5			
1	1713036	1712486	SPRING	4			
1	1713065-4	1712585-4	CAGE	3			
1	1713062	1712582	VALVE & SEAT (DISCHARGE)	2			
1	1713060	1712580	VALVE & SEAT (SUCTION)	1			
QTY REQ'D PART NO. PART NO. DESCRIPTION							
	LIST OF MATERIAL						



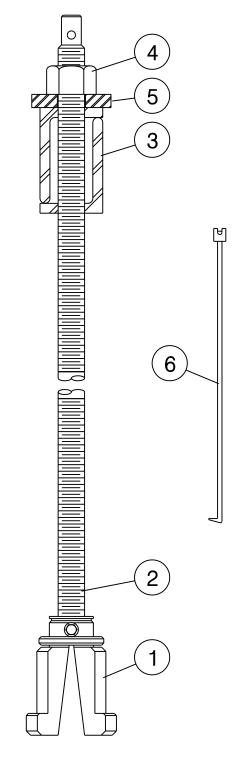
165T - 5MCA & 5HCA CAGE TYPE DISC VALVE



CAGE TYPE VALVE ASSEMBLY
165T-5 TRIPLEX PLUNGER PUMP

SIZE B	REFERENC	CE No.	DRAWING	No. 1717	7132	2	REV	/
CALE,	1 / 2	EST W	T		CHEET	1 (1

LTR	DESCRIPTION OF CHANGE	MADE CHKD	DATE	APPROVED	М	NO
Α	REMOVED DURABLA VALVE	MTH RPO	8.21.07			



SPHERICAL TAPERED SEAT VALVE KIT

165T-5L					
ITEM NO.	PART No.	DESCRIPTION	QTY. REQD.		
	180104135	VALVE KIT COMPLETE	1		
1	181259409	HE AD	1		
2	20220159 STEM		1		
3	181205709	SPACER	1		
4	75518308	NUT, 1''-8	1		
5	20220194	WASHER	1		
6	1790034	RETRIEVER	1		

165T-5M					
ITEM NO.	PART No. DESCRIPTION		QTY. REQD.		
	180104127	VALVE KIT COMPLETE	1		
1	181259300	HE AD	1		
2	20220159	STEM	1		
3	181205709	SPACER	1		
4	75518308	NUT, 1''-8	1		
5	20220194	WASHER	1		
6	1790034	RETRIEVER	1		

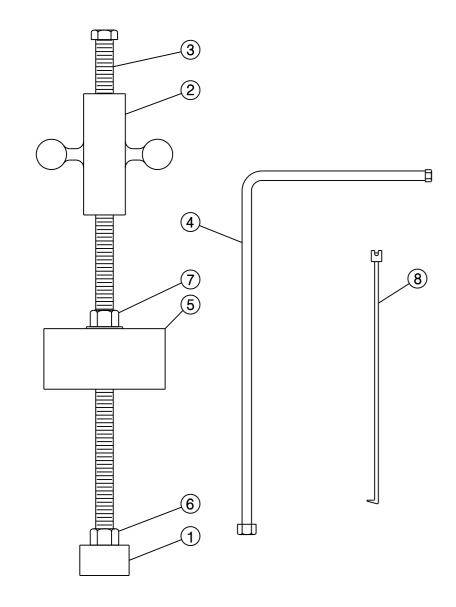


8

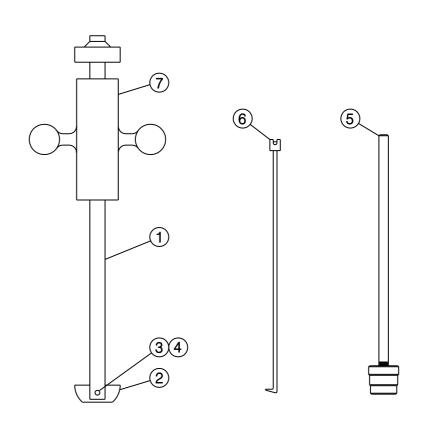
165T – 5L							
ITEM NO.	PART NO.	DESCRIPTION	QTY. REQ'D				
	1794007	VALVE KIT CPT.	1				
1	1794006	HEAD	1				
2	1790080	BUMPER	1				
3	1790081	BAR	1				
4	1790082	WRENCH	1				
5	1713109	SUPPORT	1				
6	6300160	NUT	1				
7	6314002	NUT	1				
8	1790034	RETRIEVER	1				

	165T – 5M								
ITEM NO.	PART NO.	DESCRIPTION	QTY. REQ'D						
	1793007	VALVE KIT CPT.	1						
1	1793006	HEAD	1						
2	1790080	BUMPER	1						
3	1790081	BAR	1						
4	1790082	WRENCH	1						
5	1713109	SUPPORT	1						
6	6300160	NUT	1						
7	6314002	NUT	1						
8	1790034	RETRIEVER	1						
	NO. 1 2 3 4 5 6 7	TTEM NO. 1793007 1 1793006 2 1790080 3 1790081 4 1790082 5 1713109 6 6300160 7 6314002	ITEM NO. DESCRIPTION 1793007 VALVE KIT CPT. 1 1793006 HEAD 2 1790080 BUMPER 3 1790081 BAR 4 1790082 WRENCH 5 1713109 SUPPORT 6 6300160 NUT 7 6314002 NUT						

	165T – 5M (MCA)				165T – 5H (HCB)			165T - 5PO / 5HCA			
ITEM NO.	PART NO.	DESCRIPTION	QTY. REQ'D	ITEM NO.	PART NO.	DESCRIPTION	QTY. REQ'D	ITEM NO.	PART NO.	DESCRIPTION	QTY. REQ'D
	1713068	VALVE KIT CPT.	1		1713351	VALVE KIT CPT.	1		1712342	VALVE KIT CPT.	1
	1713069	BAR CPT., INCL.	1		1713352	BAR CPT., INCL.	1		1712242	BAR CPT., INCL.	1
1	1713070	BAR	1	1	1713070	BAR	1	1	1710250	BAR	1
2	1713072	PLATE	1	2	1713353	PLATE	1	2	1712263	PLATE	1
3	6572018	PIN	1	3	6572018	PIN	1	3	6572016	PIN	1
4	6571218	PIN	1	4	6571218	PIN	1	4	6571216	PIN	1
5	1790043	DRIVER	1	5	G-1790064	DRIVER	1	5	1790042	DRIVER	1
6	1790034	RETRIEVER	1	6	1790034	RETRIEVER	1	6	1790034	RETRIEVER	1
7	1790080	BUMPER	1	7	1790080	BUMPER	1	7	1790080	BUMPER	1



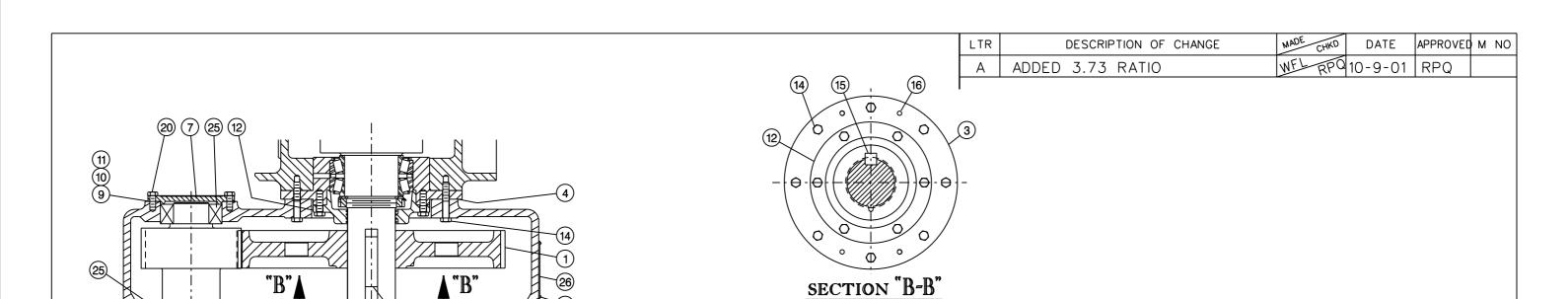




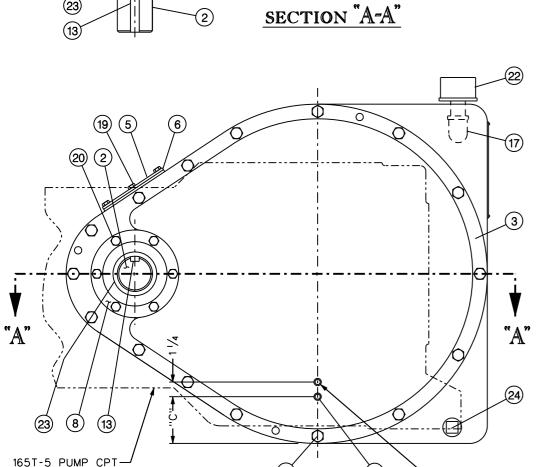
CAGE TYPE VALVE KIT (SPHERICAL, BOTTOM GUIDED, DISC, OR BALL)



SHEET 1 OF 1



ITEM *1 REMOVED FOR CLARITY



(8) (9)(10)(11)

1	1			7179	3025					SCREW, RD HD DRIVE *2 x 1/4"	27
1				1711						PLATE, NAME & INSTRUCTION	26
2				ZT-3						BEARING, PINION SHAFT	25
1				7815						PLUG, MAGNETIC DRAIN 11/4	24
1				7804							
<u> </u>										EXCLUDER, BRG	23
10				7802						CAP, BREATHER *S-183	22
16				70004						SCREW, HEX HD CAP 58" x 234"	21
12				70003						SCREW, HEX HD CAP 1/2" x 11/4"	20
4				70002						SCREW, HEX HD CAP 3/8" x 3/4"	19
2					1003					PLUG, STD PIPE 3/8"	18
1					8008					ELBOW, STD 1" x 90° STREET	17
2				6581						PIN, TAPER *10 x 3¾"	16
1	2404047								KEY, GEAR 1" x 1" x 31/4"	15	
8	2403190								SCREW, HEX HD DRLD 1/8" x 31/2"	14	
1	2401710								KEY, PINION 3/4" x 3/4" x 4"	13	
1	1712639								RETAINER, CRANKSHAFT BRG	12	
6	1712627								SHIM, BEARING RETAINER .007	11	
6				1712	625					SHIM, BEARING RETAINER .005	10
2				1712	620					SHIM, BEARING RETAINER .020	9
1				1712	605					CAP, H.S. PINION BRG OPEN	8
1				1712	604					CAP, H.S. PINION BRG BLIND	7
1				17116	519					GASKET, INSPECTION COVER	6
1				1105	609					COVER, INSPECTION	5
1				78172	200-68					GASKET, LOCTITE PLASTIC	4
1	1712628	1712607	1712602	1712602	1712607	1712602	1712602	1712602	1712602	HOUSING CPT, GEAR REDUCER	3
1	1712626	1712619	1712616	1712615	1712638	1712697	1712613	1712659	1712612	PINION	2
1	1712621	1712608	1712608	1712609	1712637	1712696	1712610	1712658	1712611	GEAR	1
TY REQ	PART NO.	PART NO.	PART NO.	PART NO.	PART NO	. PART NO.	PART NO.	PART NO.	PART NO.	DESCRIPTION /MAT'L./SPEC.	ITEM NO.
	1712635	1712634	1712633	1712632	1712636		1712631	1712657	1712630		
	5.74 RATIO		l .	<u> </u>	l	0 3.73 RATIO		<u> </u>	2.80 RATIO		
		GEAR	REDUCER	ASSY. C	OMPLET	E BILL OF	MATERIA	AL No.'s			
						LIST OF	MATERIAL				

OIL LEVEL LOCATION

GEAR RED. CPT. / RATIO "C"

1712630 / 2.80 4"

1712657 / 3.22 4"

1712631 / 3.46 3¹/₄

1712695 / 3.73 2¹/₂

1712636 / 4.00 3"

1712632 / 4.38 2¹/₂

1712633 / 4.78 2¹/₂

1712634 / 4.96 2¹/₂

1712635 / 5.74 2¹/₂

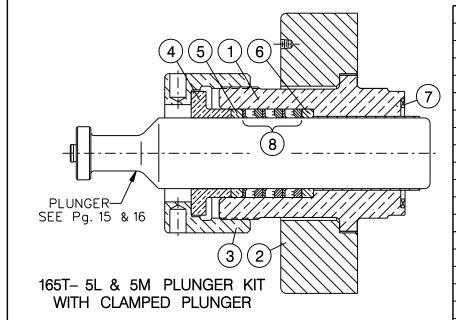
NOT NATIONAL OILWELL VARCO

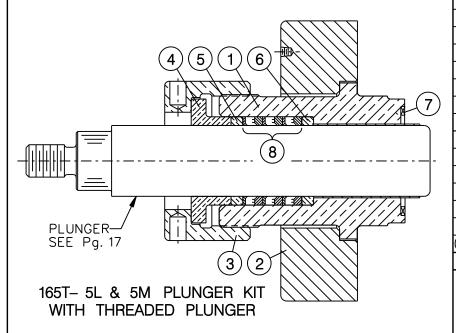
GEAR REDUCER ASSEMBLY
165-T, JWS-165 & JWS-185 PUMPS

SIZE REFERENCE No. DRAWING No. 1717111

B 1717141 A

SCALE 1/8 EST WT SHEET 1 OF 1





1	6422338	$2\frac{3}{4}$ " - 850-n universal packing			
1	6422340	3" - 850-N UNIVERSAL PACKING			
1	6422342	31/4" - 850-N UNIVERSAL PACKING	8		
1	6422343	$3\frac{1}{2}$ " - 850-N UNIVERSAL PACKING			
1	6422345	$3\frac{3}{4}$ " - 850-N UNIVERSAL PACKING]		
1	6422346	4" - 850-N UNIVERSAL PACKING			
1	2410031-347	SEAL, STUFFING BOX	7		
1	1712513	2¾" SLEEVE WASHER			
1	1712514	3" SLEEVE WASHER			
1	1712515	31/4" SLEEVE WASHER			
1	1712516	31/2" SLEEVE WASHER	<u> </u>		
1	1712517	3¾" SLEEVE WASHER			
1	1712518	4" SLEEVE WASHER			
2	1712095	2¾" WASHER			
2	1712096	3" WASHER			
2	1712097	31/4" WASHER	5		
2	1712098	$3\frac{1}{2}$ " WASHER			
2	1712099	3¾" WASHER			
2	1712100	4" WASHER			
1	1712089	2¾" GLAND			
1	1712090	3" GLAND			
1	1712091	31/4" GL AND	4		
1	1712092	$3\frac{1}{2}$ " GLAND	4		
1	1712093	3¾" GLAND			
1	1712094	4" GLAND			
1	1712065	NUT, ADJUSTING	3		
1	1716034	RETAINER, STUFFING BOX	2		
1	1716078-2	2¾" PLG'R x 3¾" BORE STUFFING BO	X		
1	1716078-2	3" PLG'R x 33/4" BORE STUFFING BOX			
1	1716079-2	$3\frac{1}{4}$ " PLG'R x $4\frac{1}{4}$ " BORE STUFFING BO	X ,		
1	1716079-2	$3\frac{1}{2}$ " PLG'R x $4\frac{1}{4}$ " BORE STUFFING BO	x '		
1	1716080-2	$3\frac{3}{4}$ " PLG'R x $4\frac{3}{4}$ " BORE STUFFING BO	<u>o</u> k ∣		
1	1716080-2	4" PLG'R x 43/4" BORE STUFFING BOX			
QTY REQ'D	PART NO.	DESCRIPTION	ITEM NO.		
		LIST OF MATERIAL			

165T- 5L PLUNGER KIT

	2" - 850-N UNIVERSAL PACKING	6422324	1
	21/8" - 850-N UNIVERSAL PACKING	6422326	1
	$2^{1}/_{4}$ " - 850-N UNIVERSAL PACKING	6422329	1
8	23/8" - 850-N UNIVERSAL PACKING	6422359	1
	$2\frac{1}{2}$ " - 850-N UNIVERSAL PACKING	6422333	1
	$2\frac{5}{8}$ " - 850-N UNIVERSAL PACKING	6422335	1
	$2\frac{3}{4}$ " - 850-N UNIVERSAL PACKING	6422337	1
7	SEAL, STUFFING BOX	2410031-342	1
	2" SLEEVE WASHER	1712506	1
	21/8" SLEEVE WASHER	1712503	1
Λ	2 / ₄ '' SLEEVE WASHER	1712507	1
/6\	23/8" SLEEVE WASHER	1716092-2	1
	21/2" SLEEVE WASHER	1716095-2	1
	2%" SLEEVE WASHER	1713058	1
	2¾" SLEEVE WASHER	1712509	1
	2" WASHER	1712057	2
	21/8" WASHER	1712333	2
	21/4" WASHER	1712058	2
5	2¾" WASHER	1716091-2	2
	2½" WASHER	1716094-2	2
	25/8" WASHER	1713057	2
	$2\frac{3}{4}$ " WASHER	1712060	2
	2" GLAND	1712051	1
	$2\frac{1}{8}$ " GLAND	1712332	1
	2 ¹ / ₄ " GLAND	1712052	1
4	2¾" GLAND	1716090-2	1
	2 ¹ / ₂ '' GLAND	1716093-2	1
	25/8" GLAND	1713056	1
	$2\frac{3}{4}$ " GLAND	1712054	1
3	NUT, ADJUSTING	1712025	1
2	RETAINER, STUFFING BOX	1716034	1
	2" PLG'R x 3" BORE STUFFING BOX	1716075-2	1
	$2\frac{1}{8}$ " PLG'R x 3" BORE STUFFING BOX	1716075-2	1
	$2^{1}/4$ " PLG'R x 3" BORE STUFFING BOX	1716075-2	1
1	$2\frac{3}{8}$ " PLG'R x $3\frac{1}{4}$ " BORE STUFFING BO	1716076-2	1
	$2\frac{1}{2}$ " PLG'R x $3\frac{1}{4}$ " BORE STUFFING BO	1716076-2	1
	$2\frac{5}{8}$ " PLG'R x $3\frac{1}{2}$ " BORE STUFFING BO	1716077-2	1
	$2\frac{3}{4}$ " PLG'R x $3\frac{1}{2}$ " BORE STUFFING BO	1716077-2	1
TEM NO.	DESCRIPTION	PART NO.	QTY REQ'D
	LIST OF MATERIAL		

165T- 5M PLUNGER KIT

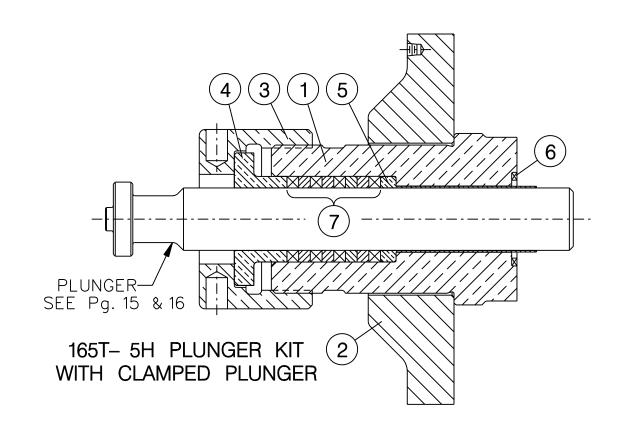
NATIONAL OILWELL VARCO

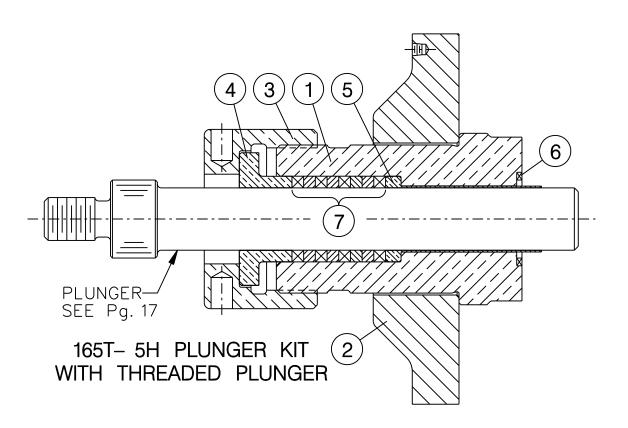
ASSEMBLY, PLUNGER KIT 165T-5L & 5M TRIPLEX PUMP

SIZE REFERENCE No. DRAWING No. 1

SHEET 1 OF 1

6 USE ONLY WITH CERAMIC PLUNGER.
REPLACE ONE OF ITEM *5 WITH ITEM





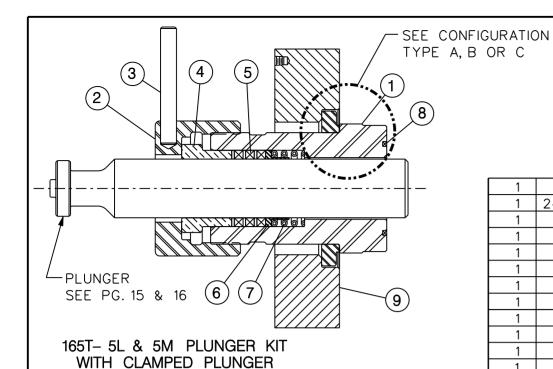
				_
1	6420459	$1\frac{1}{2}$ " - 1045 UNIVERSAL PACKING		
1	6420460	15/8" - 1045 UNIVERSAL PACKING		
1	6420461	1¾'' - 1045 UNIVERSAL PACKING	7	
1	6420462	1½" - 1045 UNIVERSAL PACKING		
1	6420463	2" - 1045 UNIVERSAL PACKING		
1	2410031-334	SEAL, STUFFING BOX	6	
1	1712498	11/2" SLEEVE WASHER		
1	1712499	15/8" SLEEVE WASHER	\wedge	
1	1712552	1¾'' SLEEVE WASHER	/5\	l
1	1713101-2	17/8" SLEEVE WASHER		
1	1712554	2" SLEEVE WASHER		l
1	1712049	$1\frac{1}{2}$ " GLAND		l
1	1712159	15/8" GLAND		l
1	1712050	13/4" GLAND	4	ĺ
1	1713100-2	$1\frac{7}{8}$ " GLAND		ĺ
1	1712527	2" GLAND		
1	1712025	NUT, ADJUSTING	3	
1	1713304-1	RETAINER, STUFFING BOX	2	
1	1716070-2	$1\frac{1}{2}$ " PLG'R x $2\frac{1}{2}$ " BORE STUFFING BOX	•	l
1	1716070-2	$1\frac{5}{8}$ " PLG'R × $2\frac{1}{2}$ " BORE STUFFING BOX	•	ĺ
1	1716070-2	$1\frac{3}{4}$ " PLG'R x $2\frac{1}{2}$ " BORE STUFFING BOX	1	ĺ
1	1716071-2	1½" PLG'R x 2¾" BORE STUFFING BOX		
1	1716071-2	2" PLG'R x 2¾" BORE STUFFING BOX		
QTY REQ'D	PART NO.	DESCRIPTION	ITEM NO.	
		LIST OF MATERIAL		
		i		

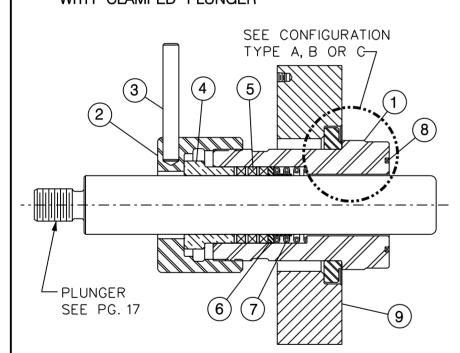
NATIONAL OILWELL VARCO

LASSEMBLY, PLUNGER KIT 165T-5H TRIPLEX PUMP

USE ONLY WITH CERAMIC PLUNGER SCALE 1/3 EST WT

SHEET 1 OF 1

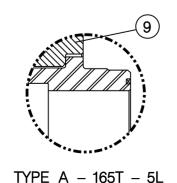




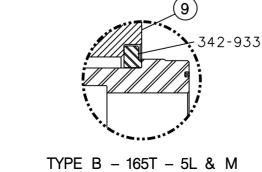
PLUNGER	RETAINER/ADAPTER CONFIG
SIZE	SEE DETAIL FOR TYPE
2''	TYPE C
21/8''	TYPE C
21/4''	TYPE B
2¾"	TYPE B
21/2"	TYPE B
25/8''	TYPE B
23/4	TYPE B
3"	TYPE B
31/4''	TYPE A
31/2''	TYPE A
3¾''	TYPE A
4''	TYPE A

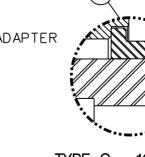
165T- 5L & 5M PLUNGER KIT

WITH THREADED PLUNGER



QTY REQ'D PART NO.





-342-958 ADAPTER

LITEM NO.

ADAPTER	
	`.

TYPE C - 165T - 5M

	1	2" STUFFING BOX P/N L $342-908$ IS AN EXTRA SEAL GROOVE. USE BOTH	
1	1716034	RETAINER, STUFFING BOX	9
1	2410031-347	SEAL, STUFFING BOX	8
1	342-008	3" & 2¾" SPRING	
1	342-007	$3\frac{1}{2}$ " & $3\frac{1}{4}$ " SPRING] 7
1	342-269	4" & 3¾" SPRING	
1	342-014	2¾" FOLLOWER	
1	342-015	3" FOLLOWER]
1	342-009	3 ¹ / ₄ " FOLLOWER	6
1	342-028	3½" FOLLOWER]
1	342-359	3¾" FOLLOWER]
1	342-360	4" FOLLOWER]]
1	7.4.2 - ∩19	23/." KEVI AD DACKING	

342-018 | 21/4" KEVLAR PACKING 342-019 3" KEVLAR PACKING 342-016 31/4" KEVLAR PACKING 5 342-017 31/2" KEVLAR PACKING 342-757 334" KEVLAR PACKING 342-758 4" KEVLAR PACKING 342-022 2¾" GLAND 342-023 3" GLAND 342-020 31/4" GLAND 4 342-021 31/2" GLAND 342-127 3¾" GLAND 342-128 4" GLAND 342-930 PIN 3 342-928 3" & 2¾" NUT 342-927 $3\frac{1}{2}$ " & $3\frac{1}{4}$ " NUT 2 342-962 4" & 3¾" NUT 342-924 234" PLG'R x 334" BORE STUFFING BO 342-924 3" PLG'R x 3\%" BORE STUFFING BOX

165T - 5L PLUNGER KIT

342-923 $3\frac{1}{4}$ " PLG'R x $4\frac{1}{4}$ " BORE STUFFING BOK

342-923 $3\frac{1}{2}$ " PLG'R x $4\frac{1}{4}$ " BORE STUFFING BO

342-953 334" PLG'R x 434" BORE STUFFING BO

DESCRIPTION

342-953 4" PLG'R x 43/4" BORE STUFFING BOX

LIST OF MATERIAL

 $L342-260 | 2\frac{1}{8}$ " & 2" SPRING 342-000 $2\frac{1}{2}$ ", $2\frac{3}{8}$ " & $2\frac{1}{4}$ " SPRING 7 342-270 | 25/4" SPRING 342-008 2¾" SPRING L342-368 2" FOLLOWER 342-353 21/8" FOLLOWER 342-001 21/4" FOLLOWER 6 342-354 23%" FOLLOWER 342-002 21/2" FOLLOWER 342-355 25/8" FOLLOWER 342-014 2¾" FOLLOWER 342-768 2" KEVLAR PACKING 342-751 21/8" KEVLAR PACKING 342-003 21/4" KEVLAR PACKING 342-752 23/8" KEVLAR PACKING 5 342-004 21/2" KEVLAR PACKING 342-753 25%" KEVLAR PACKING 324-018 | 23/4" KEVLAR PACKING L342-168 2" GLAND 342-121 21/8" GLAND 342-005 21/4" GLAND 342-122 23/8" GLAND 342-006 21/2" GLAND 342-123 25%" GLAND 342-022 23/4" GLAND 342-914 2¹/₈" & 2" PIN 3 342-930 $2\frac{3}{4}$ ", $2\frac{5}{8}$ ", $2\frac{1}{2}$ ", $2\frac{3}{8}$ " & $2\frac{1}{4}$ " PIN L342-913 21/8" & 2" NUT 342-916 | $2\frac{1}{2}$ ", $2\frac{3}{8}$ " & $2\frac{1}{4}$ " NUT 2 342-928 | 2¾" & 2¾" NUT L342-908 2" PLG'R x 23/4" BORE STUFFING BOX 342-948 | $2\frac{1}{8}$ " PLG'R x $2\frac{7}{8}$ " BORE STUFFING BOX 342-915 $2\frac{1}{4}$ " PLG'R x $3\frac{1}{4}$ " BORE STUFFING BOX 1 342-915 | $2\frac{3}{8}$ " PLG'R x $3\frac{1}{4}$ " BORE STUFFING BOX 342-915 | $2\frac{1}{2}$ " PLG'R x $3\frac{1}{4}$ " BORE STUFFING BOX 342-952 | 25/4" PLG'R x 35/4" BORE STUFFING BOX 1 $342-924 \mid 2\frac{3}{4}$ " PLG'R x $3\frac{3}{4}$ " BORE STUFFING BOX QTY REQ'D PART NO. ITEM NO. DESCRIPTION LIST OF MATERIAL

2410031-342 25/8", 21/2", 23/8", 21/4" & 21/8" SEAL, STF. BOX

1716034 RETAINER, STUFFING BOX

2410031-347 23/4" SEAL, STUFFING BOX

2410031-342 2" SEAL, STUFFING BOX 2410031-334 2" SEAL, STUFFING BOX

165T – 5M PLUNGER KIT

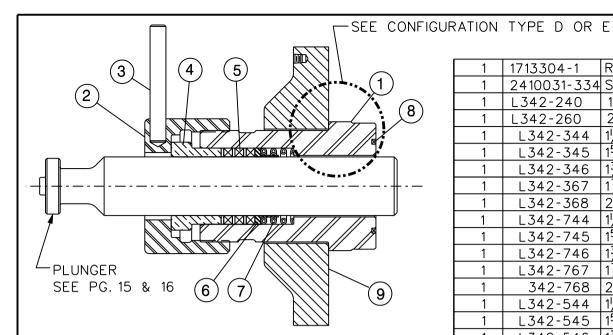
NATIONAL OILWELL VARCO

9

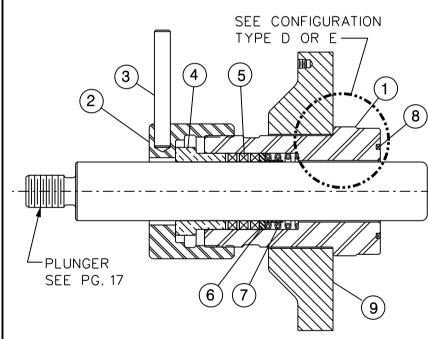
8

ASSEMBLY, SS PLUNGER KITS WITH KEVLAR PACKING 165T-5L/5M TRIPLEX PUMP

SIZE REFERENCE No. DRAWING No. В SCALE 1 /4 EST WT SHEET 1 OF 1



165T- 5L, 5M & 5H PLUNGER KIT WITH CLAMPED PLUNGER



165T- 5L, 5M & 5H PLUNGER KIT WITH THREADED PLUNGER

PLUNGER	RETAINER/ADAPTER CONFIG.
SIZE	SEE DETAIL FOR TYPE
11/2''	TYPE E
15/8''	TYPE E
13/4''	TYPE E
17/8''	TYPE E
2"	TYPE E
21/8''	TYPE E
21/4	TYPE D
2¾''	TYPE D
21/2"	TYPE D
25/8''	TYPE D
2¾"	TYPE D
3''	TYPE D

1		RETAINER, STUFFING BOX	9
1	2410031-334	SEAL, STUFFING BOX	8
1	L342-240	$1\frac{3}{4}$ ", $1\frac{5}{8}$ " & $1\frac{1}{2}$ " SPRING	7
1	L342-260	2" & 17/8" SPRING	
1	L342-344	1½" FOLLOWER 1½" FOLLOWER 1¾" FOLLOWER 1¾" FOLLOWER	
1	L342-345	15/8" FOLLOWER	
1	L342-346	1¾'' FOLLOWER	6
1	L342-367	1½" FOLLOWER	
1	L342-368	2" FOLLOWER 11/2" KEVLAR PACKING	
1	L342-744	11/2" KEVLAR PACKING	
1	L342-745	15/8" KEVLAR PACKING 13/4" KEVLAR PACKING	
1	L342-746	1¾'' KEVLAR PACKING	5
1	L342-767	1%" KEVLAR PACKING	9
1	342-768	2" KEVLAR PACKING	
1	L342-544	1 ¹ / ₂ " GLAND	
1		15/8" GL AND	
1	L342-546	1¾ ' GL AND	4
1	L342-167	11/8" GLAND	
1	L342-168	2" GLAND	
1	342-914	PIN	3
1		NUT	2
1	342-919	$1\frac{1}{2}$ " PLG'R x $2\frac{1}{2}$ " BORE STUFFING BOX	
1	342-919	$1\frac{5}{8}$ " PLG'R x $2\frac{1}{2}$ " BORE STUFFING BOX	1
1	342-919	$1\frac{3}{4}$ " PLG'R x $2\frac{1}{2}$ " BORE STUFFING BOX	I
1	L342-908	$1\frac{7}{8}$ " PLG'R × $2\frac{3}{4}$ " BORE STUFFING BOX	
1	L342-908	2" PLG'R x 2¾" BORE STUFFING BOX	
	16	5T- 5H PLUNGER KIT	
1	1713304-1	RETAINER, STUFFING BOX	9
1		SEAL, STUFFING BOX	8
1		3" & 23/4" SPRING	7
1	342-014	2¾" FOLLOWER	
1	342-015	3" FOLLOWER	6
1	342-018	2¾" KEVLAR PACKING	_
1	342-019	3" KEVLAR PACKING	5
1		2¾" GLAND	4
1	342-023	3" GLAND	4
		8111	

LIST OF MATERIAL 165T- 5L PLUNGER KIT

342-924 $2\frac{3}{4}$ " PLG'R x $3\frac{3}{4}$ " BORE STUFFING BOX

DESCRIPTION

342-924 3" PLG'R x 3%" BORE STUFFING BOX

342-930 | PIN

342-928 NUT

QTY REQ'D PART NO.

2

ITEM NO.

QTY REQ'D

PART NO.

L342-907 ADAPTER NATIONAL OILWELL VARCO

ASSEMBLY, SS PLUNGER KITS WITH KEVLAR PACKING 165T-5L/5M/5H TRIPLEX PUMP

SIZE REFERENCE No. DRAWING No. 717126 B SCALE 1/4 SHEET 1 OF 1

TYPE E - 165T- 5M & 5H

L342-908 | 2" PLG'R x $2\frac{\pi}{4}$ " BORE STUFFING BOX 342-948 $2\frac{1}{8}$ " PLG'R x $2\frac{7}{8}$ " BORE STUFFING BOX 342-915 | 21/4" PLG'R x 31/4" BORE STUFFING BOX 342-915 | $2\frac{3}{8}$ " PLG'R x $3\frac{1}{4}$ " BORE STUFFING BOX 342-915 | $2\frac{1}{2}$ " PLG'R x $3\frac{1}{4}$ " BORE STUFFING BOX

7

6

5

3

2

342-952 25%" PLG'R x 35%" BORE STUFFING BOX 342-924 $2\frac{3}{4}$ " PLG'R x $3\frac{3}{4}$ " BORE STUFFING BOX DESCRIPTION LITEM NO. LIST OF MATERIAL

165T - 5M PLUNGER KIT

342-930 $2\frac{3}{4}$ ", $2\frac{5}{8}$ ", $2\frac{1}{2}$ ", $2\frac{3}{8}$ " & $2\frac{1}{4}$ " PIN

1713304-1 RETAINER, STUFFING BOX

2410031-347234" SEAL, STUFFING BOX

342-000 $2\frac{1}{2}$ ", $2\frac{3}{8}$ " & $2\frac{1}{4}$ " SPRING

L342-260 2¹/₈" & 2" SPRING

 $342-354 \mid 2\frac{3}{8}$ " FOLLOWER 342-002 $2\frac{1}{2}$ " FOLLOWER 342-355 $2\frac{5}{8}$ " FOLLOWER

 $342-014 | 2\frac{3}{4}$ " FOLLOWER 342-768 2" KEVLAR PACKING 342-751 21/8" KEVLAR PACKING 342-003 21/4" KEVLAR PACKING

342-752 23/4" KEVLAR PACKING

342-004 $2\frac{1}{2}$ KEVLAR PACKING 342-753 25%" KEVLAR PACKING

324-018 23/4" KEVLAR PACKING

L342-168 2" GLAND $342-121 | 2\frac{1}{8}$ GLAND

 $342-005 | 2\frac{1}{4}$ " GLAND 342-122 | 23/8" GLAND 342-006 $2\frac{1}{2}$ " GLAND 342-123 | 25/4" GLAND 342-022 2¾" GLAND 342-914 $2\frac{1}{8}$ " & 2" PIN

 $1342-913 | 2\frac{1}{8}$ " & 2" NUT

342-928 2¾" & 2½" NUT

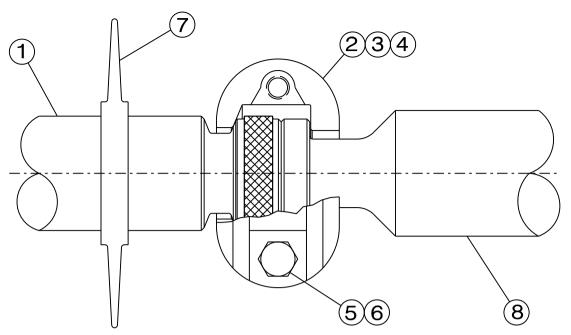
342-916 $2\frac{1}{2}$ ", $2\frac{3}{8}$ " & $2\frac{1}{4}$ " NUT

342-270 2\%" SPRING 342-008 $2\frac{3}{4}$ " SPRING L342-368 2" FOLLOWER 342-353 21/a" FOLLOWER $342-001 | 2 \frac{1}{4}$ " FOLLOWER

2410031-342 25/8", 21/2", 23/8", 21/4", 21/8" & 2" SEAL, STF. BOX

TYPE D - 165T- 5L & M

	BILL	OF MATERIAL		
ITEM	PART NO.	DESCRIPTION		
1	340-019	INTERMEDIATE ROD STAINLESS		
2	1716037	CLAMP CPT.		
3	1716035	BOLT HALF		
4	1716036	THREAD HALF		
5	700031211	SCREW, H.H. CAP		
6	7616050	WASHER, SPRING LOCK		
7	1717016	BAFFLE, INTERMEDIATE ROD		

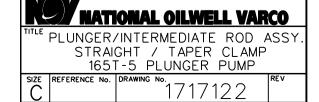


STRAIGHT / TAPER CLAMP

	PLUNGERS FOR STRAIGHT / TAPER CLAMPS				
	165T – 5L				
			_		
ITEM	*PART NO.*	PART NO.	DESCRIPTION		
8	1716166	340-204	4" CARBIDE PLUNGER		
	1716165	340-203	3-3/4 " CARBIDE PLUNGER		
	1716164	340-010	3-1/2 " CARBIDE PLUNGER		
	1716163	340-004	3-1/4 " CARBIDE PLUNGER		
	1716162	340-012	3" CARBIDE PLUNGER		
	1716160	340-011	2-3/4 " CARBIDE PLUNGER		
		1657	Γ – 5M		
		1001	I — SIVI		
	1716160		2-3/4" CARBIDE PLUNGER		
	1716159	340-202	2-5/8 " CARBIDE PLUNGER		
	1716158	340-150	2-1/2 " CARBIDE PLUNGER		
	1716157	340-201	2-3/8 " CARBIDE PLUNGER		
	1716156	340-149	2-1/4" CARBIDE PLUNGER		
	1716155	340-200	2-1/8 " CARBIDE PLUNGER		
	1716154	L340-148	2" CARBIDE PLUNGER		
		1657	Г – 5H		
		1651	I – 5H		
	1716154	L340-148	2" CARBIDE PLUNGER		
	1716153	L340-147	1-7/8 " CARBIDE PLUNGER		
	1716152	L340-146	1-3/4 " CARBIDE PLUNGER		
	1716151	340-145	1-5/8 " CARBIDE PLUNGER		
	1716150	340-144	1-1/2" CARBIDE PLUNGER		

PLUN	IGERS FOR	STRAIGHT / TAPER CLAMPS
		165T – 5L
ITEM	PART NO.	DESCRIPTION
8	1716066	4" CERAMIC PLUNGER
	1716065	3-3/4 " CERAMIC PLUNGER
	1716064	3-1/2 " CERAMIC PLUNGER
	1716063	3-1/4 " CERAMIC PLUNGER
	1716062	3" CERAMIC PLUNGER
	1716060	2-3/4 " CERAMIC PLUNGER
		165T – 5M
	1716060	2-3/4" CERAMIC PLUNGER
	1716059	2-5/8 " CERAMIC PLUNGER
	1716058	2-1/2 " CERAMIC PLUNGER
	1716057	2-3/8 " CERAMIC PLUNGER
	1716056	2-1/4" CERAMIC PLUNGER
	1716055	2-1/8 " CERAMIC PLUNGER
	1716054	2" CERAMIC PLUNGER
		165T – 5H
	1716054	2" CERAMIC PLUNGER
	1716053	1-7/8 " CERAMIC PLUNGER
	1716052	1-3/4 " CERAMIC PLUNGER
	1716051	1-5/8 " CERAMIC PLUNGER
	1716050	1-1/2" CERAMIC PLUNGER

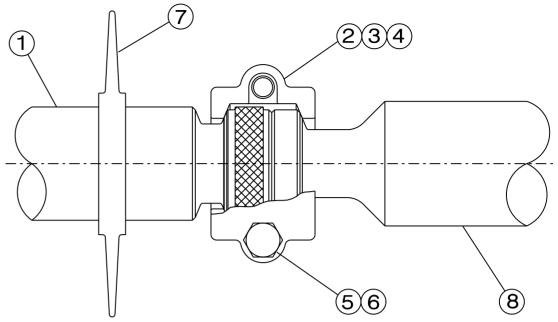
* LISTED PART NUMBERS WERE PREVIOUSLY HARD COAT PLUNGERS.



SHEET 1 OF 1

,			,
	1	6	

	BILL	OF MATERIAL
ITEM	PART NO.	DESCRIPTION
1	340-019	INTERMEDIATE ROD STAINLESS
2	340-007	CLAMP CPT.
3	340-007-1	BOLT HALF
4	340-007-2	THREAD HALF
5	195-092	SCREW, H.H. CAP
6	195-093	WASHER, SPRING LOCK
7	1717016	BAFFLE, INTERMEDIATE ROD



DOUBLE	TAPER	CLAMP
DOODLL		

	PLUNGERS FOR DOUBLE TAPER CLAMPS					
	165T – 5L					
ITEM	PART NO.	PART NO.	DESCRIPTION	Ī		
8	1717170	340-270	4" CARBIDE PLUNGER			
	1717168	340-269	3-3/4 " CARBIDE PLUNGER			
	1717166	340-268	3-1/2 " CARBIDE PLUNGER			
	1717164	340-267	3-1/4 " CARBIDE PLUNGER			
	1717162	340-266	3" CARBIDE PLUNGER			
	1717160	340-265	2-3/4 " CARBIDE PLUNGER			
		165	Γ – 5M			
	1717160	340-265	2-3/4" CARBIDE PLUNGER			
	1717159	340-264	2-5/8 " CARBIDE PLUNGER			
	1717158	340-263	2-1/2 " CARBIDE PLUNGER			
	1717157	340-262	2-3/8 " CARBIDE PLUNGER			
	1717156	340-261	2-1/4" CARBIDE PLUNGER			
	1717155	340-260	2-1/8 " CARBIDE PLUNGER			
	1717154	340-259	2" CARBIDE PLUNGER			
	165T – 5H					
	1717154	340-259	2" CARBIDE PLUNGER			
	1717153	340-258	1-7/8 " CARBIDE PLUNGER			
	1717152	340-257	1-3/4 " CARBIDE PLUNGER			
	1717151	340-256	1-5/8 " CARBIDE PLUNGER			
	1717150	340-255	1-1/2" CARBIDE PLUNGER			

PLUNGERS FOR DOUBLE TAPER CLAMPS					
165T – 5L					
ITEM	PART NO.	DESCRIPTION			
8	1717070	4" CERAMIC PLUNGER			
	1717068	3-3/4 " CERAMIC PLUNGER			
	1717066	3-1/2 " CERAMIC PLUNGER			
	1717064	3-1/4 " CERAMIC PLUNGER			
	1717062	3" CERAMIC PLUNGER			
	1717060	2-3/4 " CERAMIC PLUNGER			
		165T – 5M			
	1717060	2-3/4" CERAMIC PLUNGER			
	1717059	2-5/8 " CERAMIC PLUNGER			
	1717058	2-1/2 " CERAMIC PLUNGER			
	1717057	2-3/8 " CERAMIC PLUNGER			
	1717056	2-1/4" CERAMIC PLUNGER			
	1717055	2-1/8 " CERAMIC PLUNGER			
	1717054	2" CERAMIC PLUNGER			
	165T – 5H				
	1717054	2" CERAMIC PLUNGER			
	1717053	1-7/8 " CERAMIC PLUNGER			
	1717052	1-3/4 " CERAMIC PLUNGER			
	1717051	1-5/8 " CERAMIC PLUNGER			
	1717050	1-1/2" CERAMIC PLUNGER			

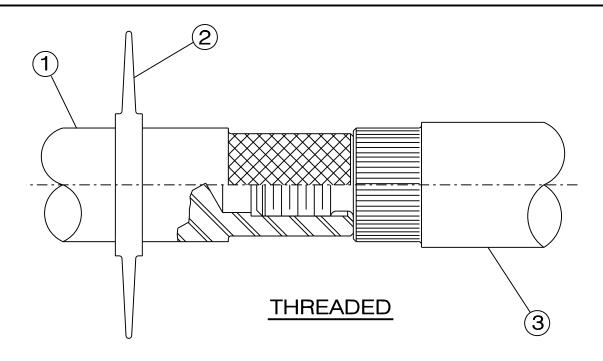
CAUTION: FOR REFERENCE ONLY

- OBSOLETE DESIGN-SEE DWG. 1717122 OR 1717124 FOR CURRENT DESIGN



SIZE REFERENCE NO. DRAWING NO. 1717123

	BILL	OF MATERIAL
ITEM	PART NO.	DESCRIPTION
1	340-023	INTERMEDIATE ROD STAINLES\$
2	1717016	BAFFLE, INTERMEDIATE ROD



	THREADED PLUNGERS					
	165T – 5L					
ITEM	*PART NO.*	PART NO.	DESCRIPTION			
3	1712264	340-199	4" CARBIDE PLUNGER			
	1712265	340-198	3-3/4 " CARBIDE PLUNGER			
	1712266	340-197	3-1/2 " CARBIDE PLUNGER			
	1712267	340-196	3-1/4 " CARBIDE PLUNGER			
	1712268	340-195	3" CARBIDE PLUNGER			
	17112269	340-194	2-3/4 " CARBIDE PLUNGER			
		1657	Г — 5M			
	1712269	340-194	2-3/4" CARBIDE PLUNGER			
	1712589	340-193	2-5/8 " CARBIDE PLUNGER			
	1712270	340-192	2-1/2 " CARBIDE PLUNGER			
	1712376	340-191	2-3/8 " CARBIDE PLUNGER			
	1712271	340-190	2-1/4" CARBIDE PLUNGER			
	1712447	340-189	2-1/8 " CARBIDE PLUNGER			
	1712272	L340-188	2" CARBIDE PLUNGER			
	165T – 5H					
	1712272	L340-188	2" CARBIDE PLUNGER			
	1712445	L340-187	1-7/8 " CARBIDE PLUNGER			
	1712273	340-186	1-3/4 " CARBIDE PLUNGER			
	1712274	340-185	1-5/8 " CARBIDE PLUNGER			
	1712275	340-184	1-1/2" CARBIDE PLUNGER			

THREADED PLUNGERS					
165T – 5L					
ITEM	PART NO.	DESCRIPTION			
3	1712082	4" CERAMIC PLUNGER			
	1712081	3-3/4 " CERAMIC PLUNGER			
		3-1/2 " CERAMIC PLUNGER			
	1712079	3-1/4 " CERAMIC PLUNGER			
	1712078	3" CERAMIC PLUNGER			
	1712042	2-3/4 " CERAMIC PLUNGER			
		165T – 5M			
	1712042	2-3/4" CERAMIC PLUNGER			
	1712588	2-5/8 " CERAMIC PLUNGER			
	1712041	2-1/2 " CERAMIC PLUNGER			
	1712377	2-3/8 " CERAMIC PLUNGER			
	1712040	2-1/4" CERAMIC PLUNGER			
	1712331	2-1/8 " CERAMIC PLUNGER			
	1712039	2" CERAMIC PLUNGER			
		165T – 5H			
	1712039	2" CERAMIC PLUNGER			
	1712459	1-7/8 " CERAMIC PLUNGER			
	1712038	1-3/4 " CERAMIC PLUNGER			
	1712150	1-5/8 " CERAMIC PLUNGER			
	1712037	1-1/2" CERAMIC PLUNGER			

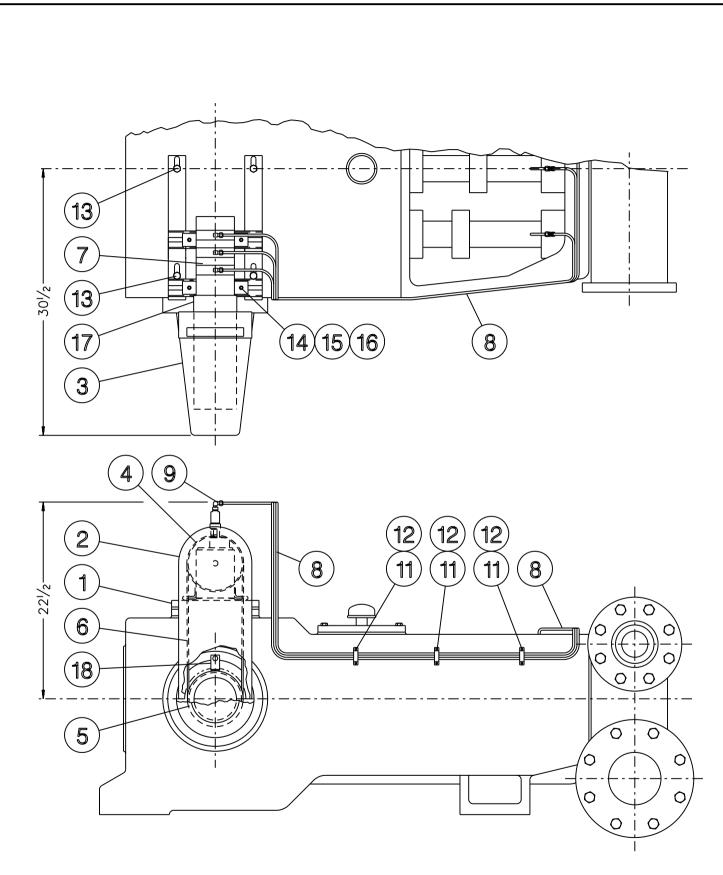
* LISTED PART NUMBERS WERE PREVIOUSLY HARD COAT PLUNGERS

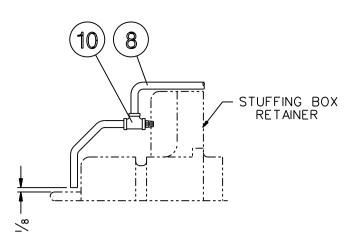


SIZE REFERENCE No. DRAWING No.

1717124

SCALE 1 / 1 EST WT SHEET 1 OF 1





DETAIL OF DRIP LUBE PIPING

SCALE : NONE

	<u>-</u>			
1	1790074	1790074	BRACKET, LUBRICATOR GUARD - BOTTOM	18
1	1790051	1790051	BRACKET, LUBRICATOR GUARD - TOP	17
4	6300070	6300070	NUT, HEX 7/16"	16
20	7600032	7600032	WASHER, $\frac{1}{2}$ " N TYPE A 1.062 O.D.	15
4	7000258-11	7000258-11	SCREW, HEX HEAD CAP 7/16x 11/2" LG.	14
4	7000306-11	7000306-11	SCREW, HEX HEAD CAP 1/2" x 1 1/4" LG.	13
6	7168073	7168073	SCREW, HEX HEAD #8-32 x 1/4" TYPE F SELF TAPPING	12
3	7802200	7802200	CLIP, MULTI-LINE TUBING	11
3	25854704		TEE, $\frac{1}{4}$ " TUBE x $\frac{1}{4}$ " TUBE x $\frac{1}{4}$ " N.P.T S.S.	10
3		G7819165	TEE, $\frac{1}{4}$ " TUBE x $\frac{1}{4}$ " TUBE x $\frac{1}{4}$ " N.P.T.	10
7	64226988		ELBOW, 90° x 1/4" TUBE x 1/8" N.P.T S.S.	
3		7804080	ELBOW, 90° x 1/4" TUBE x 1/8" N.P.T.	9
05 53	64699402		TUBING, STAINLESS STEEL 1/4" O.D. x .035 WALL	
25 F1		7400420	TUBING, COPPER 1/4" O.D. x .032 WALL	8
1	7811072	7811072	LUBRICATOR, 3 FEED (LH)	7
ı	7811071	7811071	LUBRICATOR, 3 FEED (RH)	1 ′
1	4712510	4712510	BELT, V - 2510	6
1	1712201	1712201	SHEAVE, DRIVER 6" PD	5
1	7200020	7200020	SHEAVE, LUBRICATOR 6.2" PD	4
1	1712202	1712202	COVER, CRANKSHAFT EXTENSION	3
1	1710125	1710125	GUARD, LUBRICATOR BELT (INCL. ITEMS 17 & 18)	2
1	1712315	1712315	BRACKET, LUBRICATOR	1
QTY REQ'(PART	No.	DESCRIPTION / MATERIAL / SPECIFICATION	ITEM NO.
	LUBRICATOR ASSY. COMPLETE WITH STAINLESS STEEL LINES P/N 1712225RSS			
			LIST OF MATERIAL	•

L. H. P/N 1712225LSS

LY / MATHOMAL OILWELL WARCO

LUBRICATOR ASSEMBLY PIPING 3-FEED LUBRICATOR (R.H. OR L.H.) 165T-5 TRIPLEX PLUNGER PUMP

NOTE:

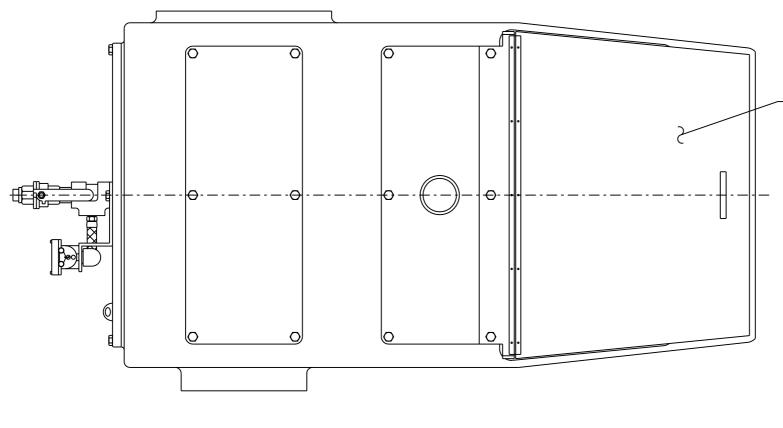
R.H. LUBRICATOR SHOWN SCALE NONE EST WT

SIZE REFERENCE No. DRAWING No. 1712225 REV

SCALE NONE EST WT SHEET 1 OF 1

18



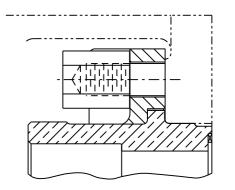


PLUNGER CHAMBER COVER
-P/N 1717344 (14 GA. STL.)

STUFFING BOX RETAINER

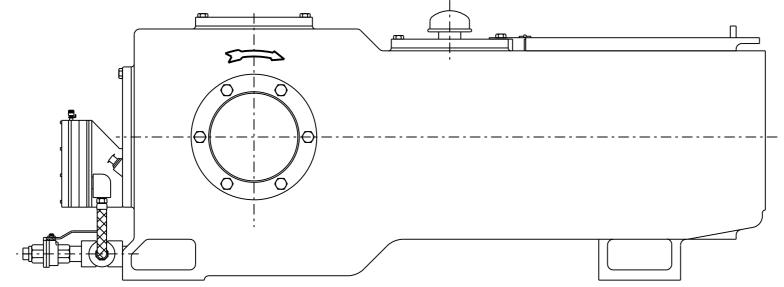
13/8" ACORN NUT OPTION

P/N 1712024 (ALUM. BRZ.)



165T- 5L, 5M or 5H

(STUFFING BOX & RETAINER SHOWN ARE REPRESENTATIVE ONLY)



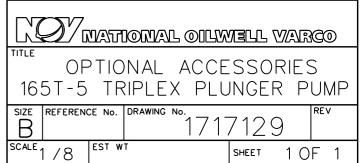
OIL LEVEL SWITCH ASSY.

(TYPICAL ARRANGEMENT)

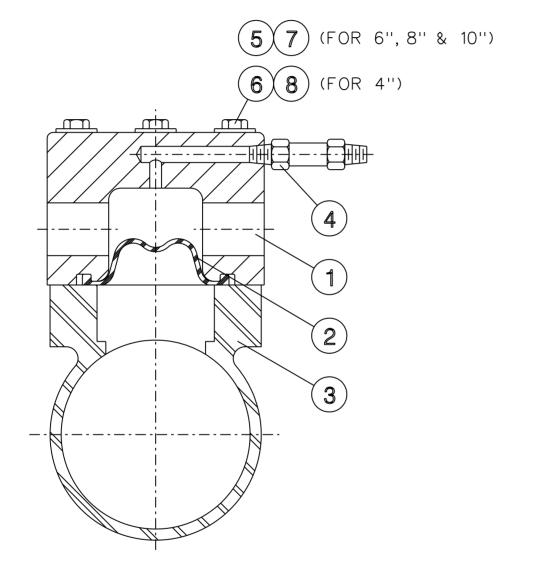
MURPHY L-129 SHOWN

SWITCH MODEL LOCATION

SWITCH MODEL, LOCATION & PIPING ARRANGEMENT WILL VARY DEPENDING ON APPLICATION







-[14	7600020	WASHER, 5/16" (FOR 4")	14
Γ	18	7600032	WASHER, $\frac{1}{2}$ " (FOR 6", 8" & 10")	13
	14	7000157-11	CAPSCREW, $\frac{5}{16}$ -18 x 1" LG. (FOR 4")	12
ſ	18	7000304-11	CAPSCREW, $\frac{1}{2}$ -13 x $\frac{1}{4}$ " LG. (FOR 6", 8" & 10"	') 11
	1	1712218	GASKET, BLANKING PLATE (FOR 6", 8" & 10")	10
	1	6000004	GASKET, BLANKING PLATE (FOR 4")	10
	1	1712217	PLATE, BLANKING (FOR 6", 8" & 10"))	
_[1	X17-1569	PLATE, BLANKING (FOR 4")	9
	14	7600020	WASHER, $\frac{5}{16}$ " (FOR 4")	8
	18	7600032	WASHER, $\frac{1}{2}$ " (FOR 6", 8" & 10")	7
	14	7000168-11	CAPSCREW, $\frac{5}{16}$ -18 x $3\frac{3}{4}$ " LG. (FOR 4")	6
L	18	7000316-11	CAPSCREW, $\frac{1}{2}$ -13 x 4" LG. (FOR 6", 8" & 10")	5
	1	7500021	CHECK VALVE, $\frac{1}{8}$ " (FOR 4", 6", 8" & 10")	4
	1	1713201	10" PIPE BODY	
	1	1712501	8" PIPE BODY	3
	1	1712251	6" PIPE BODY	
	1	1712250	4" PIPE BODY	
L	1	1712327	10" DIAPHRAGM	
	1	1712327	8" DIAPHRAGM	2
	1	1712327	6" DIAPHRAGM	
	1	1712262	4" DIAPHRAGM	
	1	1712329	10" DAMPENER	
	1	1712329	8" DAMPENER	1
	1	1712329	6" DAMPENER] '
	1	1712290	4" DAMPENER	
		1713200	DAMPENER COMPLETE - 10" (29" LG.)	
		1712502	DAMPENER COMPLETE - 8" (29" LG.)	
		1712253	DAMPENER COMPLETE - 6" (28" LG.)	
		1712252	DAMPENER COMPLETE - 4" (251/2" LG.)	
()TY REQ'D	PART NO.	DESCRIPTION	ITEM NO.
LIST OF MATERIAL				

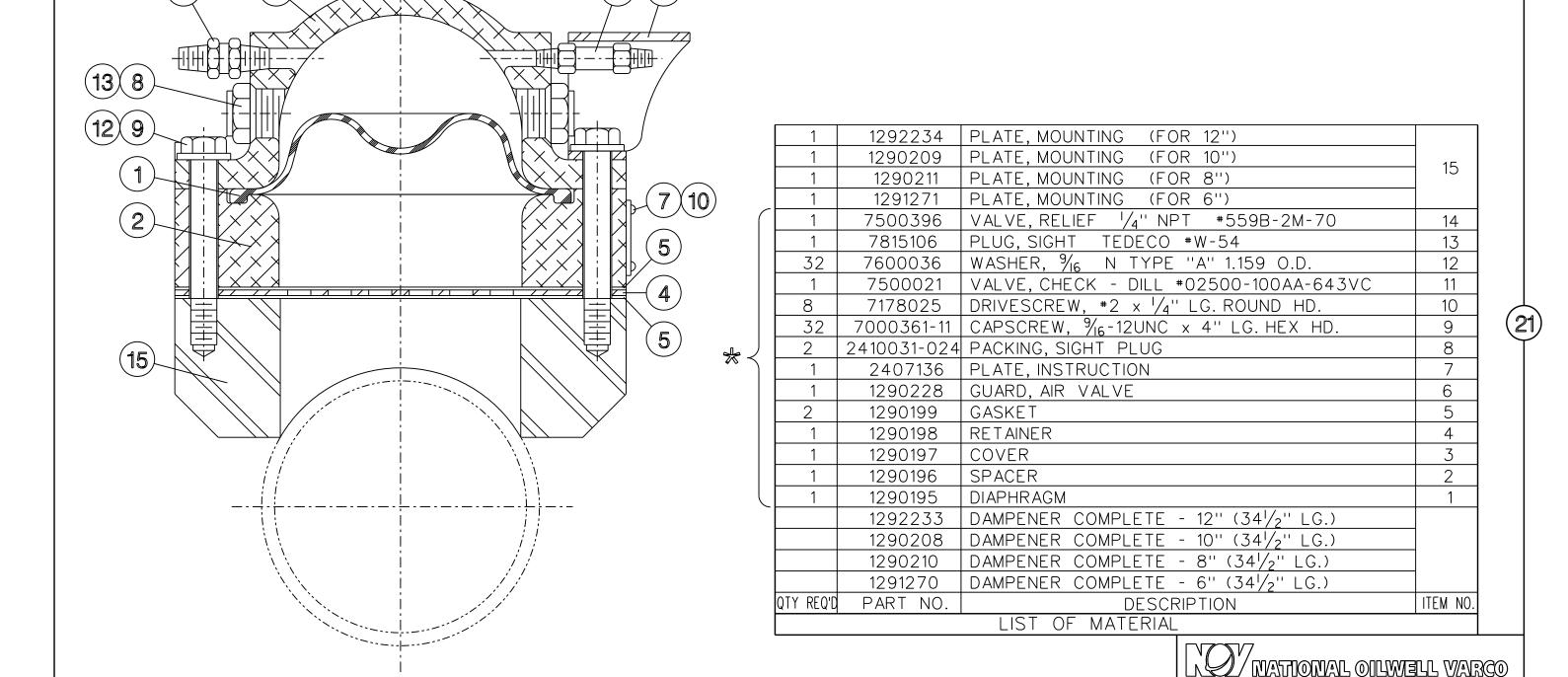
[/] NYATTIONYAL OILWELL WARGO TITLE LOW PRESSURE PLASTIC BODY IN-LINE SUCTION DAMPENER (WELD-ON)
PLUNGER PUMPS

L/M FOR BLANKING PLATE ASSEMBLY

ITEMS #9 THRU #14 ARE NOT SHOWN

| SIZE | REFERENCE No. | DRAWING No. | 1717133

SHEET 1 OF 1



IITLE HIGH PRESSURE ALUMINUM BODY IN-LINE SUCTION DAMPENER (WELD-ON) PLUNGER PUMPS

1717134

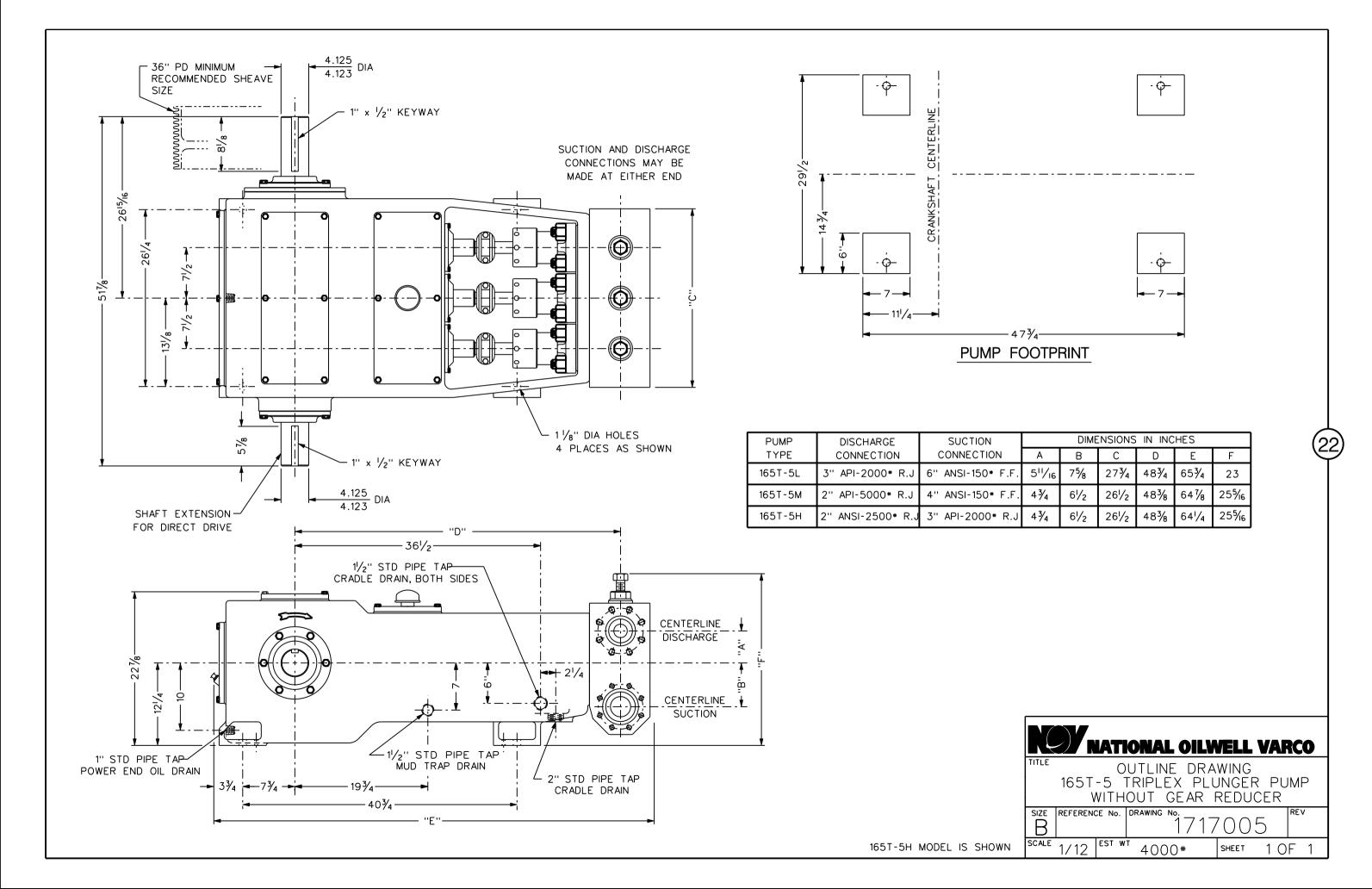
SHEET 1 OF 1

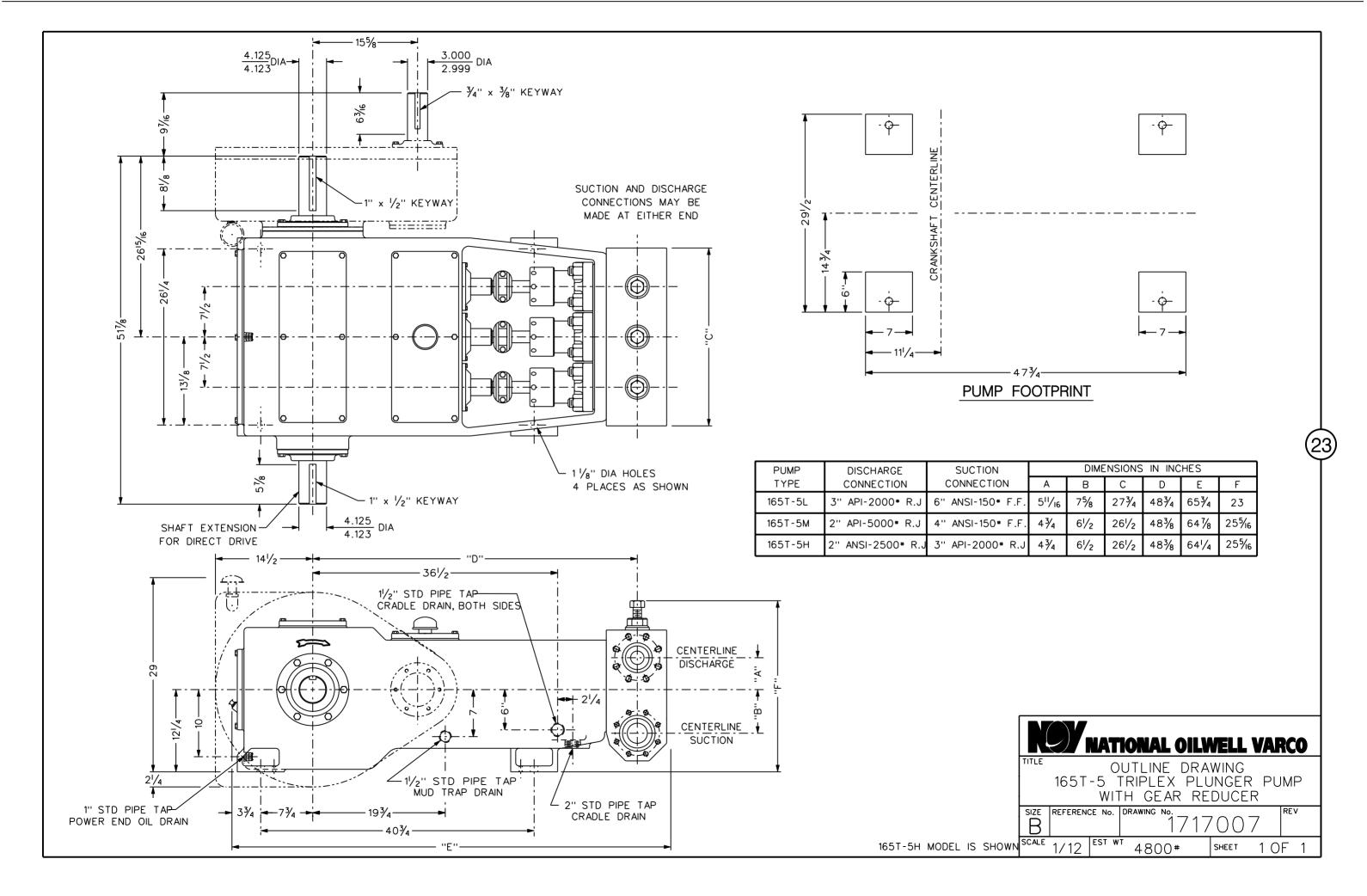
SIZE REFERENCE NO. DRAWING NO.

FOR 6", 8", 10" & 12" DIA. DAMPENERS SCALE 1 /2


6

3









With over 120 locations worldwide, National Oilwell Varco is located near you. To find the nearest Distribution Service Center, machinery center or repair facility, please give us a call at our main office listed below.

Or you can access our website at the URL listed below, where you may search by location or country.

http://www.nov.com/contactus/

Sales/Technical Information: USA Tollfree: 1 (800) 324-4706

Internet: http://www.nov.com

National Oilwell Varco is a leading manufacturer of reciprocating plunger pumps, Mission Fluid King centrifugal pumps, and fluid end replacement parts. We also offer a complete set of solutions to your fluid transfer challenges. For more Information, contact National Oilwell Varco directly at the Headquarters in Houston, Texas. All National Oilwell Varco products are available throughout the U.S. and around the world from service centers, authorized distributors, and representatives.

© Copyright 1999 by National Oilwell, L.P. All Rights Reserved. NATIONAL OILWELL, NATIONAL, and OILWELL are registered trademarks of NATIONAL OILWELL, L.P. Houston, Texas, USA. All other trademarks used are registered to their respective companies. The information and data in this brochure, including but not limited to pictures, photographs, charts, diagrams, drawings, lists, written comments, and specifications, are accurate to the best of our knowledge and belief, but are intended for general information only. Applications suggested for the materials and other information are described only to help readers make their own evaluations and decisions, and are neither guarantees nor are they to be construed as express or implied warranties of suitability for these or other applications. National Oilwell makes no warranty, either express or implied, beyond that stipulated in National Oilwell's Standard Terms and Conditions of Sale which are available upon request.