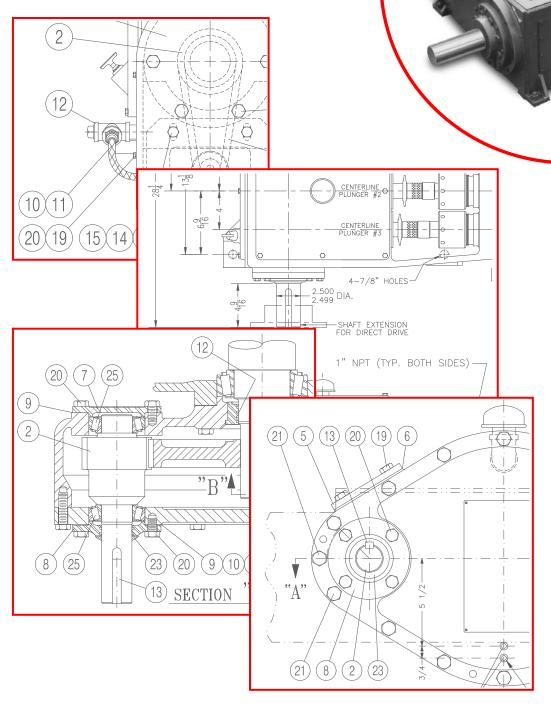


625Q-7 Quintuplex Plunger Pump

**Parts List** 



**Types:** 625Q-7L 625Q-7M

625Q-7H

625Q-7

Sales / Technical Information

USA Tollfree: 1 (800) 324-4706 Phone: 1 (918) 447-4600 Fax: 1 (918) 447-4677 Internet: http://www.nov.com

REVISED: SEPTEMBER 4, 2007 REVISED: FEBRUARY 17, 2005 ISSUE: MARCH 1, 2000



# Parts List Quintuplex Plunger Pump





Rated input horsepower

"T" Triplex

Stroke Length (in.)

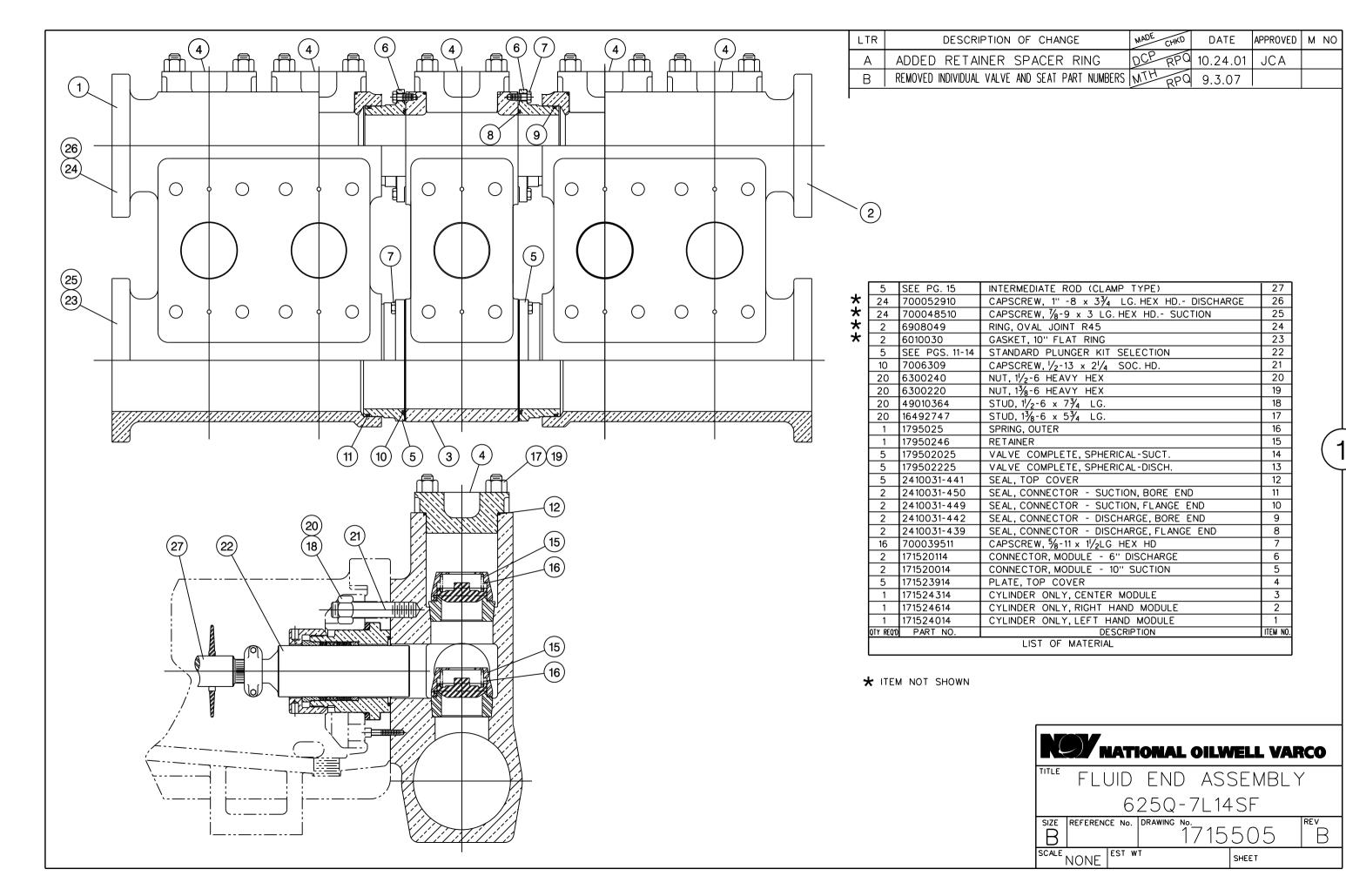
Fluid End Pressure Ranges

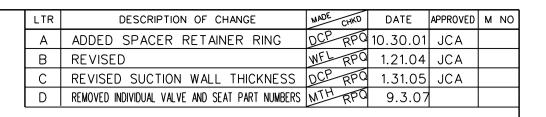
"L" Low, "M" Medium, "H" High

## **Index and Check List:**

PAGE	DWG.	DESCRIPTION	SERIES OF	DATE OF
	NUMBER		ISSUE	ISSUE
1	1715505	ASSEMBLY, FLUID END, 625T-7L – ALUM. BRZ.	THIRD	9-3-07
2	1715506	ASSEMBLY, FLUID END, 625T-7M – ALUM. BRZ.	FIFTH	9-3-07
3	1715507	ASSEMBLY, FLUID END, 625T-7HCB – ALUM. BRZ.	THIRD	9-3-07
4	1715508	ASSEMBLY, FLUID END, 625T-7H – ALUM. BRZ.	THIRD	9-3-07
5	1715509	POWER END ASSEMBLY	SECOND	1-24-05
6	1715510	CRANKSHAFT ASSEMBLY	FIRST	05-15-00
7	1715511	SEVERE DUTY VALVE ASSEMBLY	SECOND	9-3-07
8	1715512	CAGE VALVE SERVICE - BOTTOM GUIDED	FIRST	05-15-00
9	1715513	VALVE SERVICE KITS – SPHERICAL TAPERED SEATS	SECOND	9-3-07
10	1715514	VALVE SERVICE KITS – CAGE TYPE	FIRST	05-15-00
11	1715515	PLUNGER KIT ASSEMBLY – 625T-7L AND 625T-7M	SECOND	10-30-01
12	1715516	PLUNGER KIT ASSEMBLY – 625T-7H	SECOND	10-30-01
13	1715517	S.S. PLUNGER KITS W/ KEVLAR PACKING – 625T-7L AND 625T-7M	SECOND	10-30-01
14	1715518	S.S. PLUNGER KITS W/ KEVLAR PACKING – 625T-7H	SECOND	10-30-01
15	1715519	PLUNGER W/ INTERM. ROD ASSY. – CLAMP	FIRST	05-15-00
16	1715520	LUBRICATOR PIPING ASSY.	FIRST	05-15-00
17	1715521	PIPING, INTERNAL OIL LUBRICATION	FOURTH	01-27-04
18	1715522	OPTIONAL ACCESSORIES	FIRST	05-15-00
19	1715523	HIGH PRESSURE IN-LINE SUCTION DAMPENER	FIRST	05-15-00
20	1715524	625T-7 OUTLINE DRAWING	FIRST	05-15-00

Revisions effective September 3, 2007 – updated logo and phone numbers; corrected series of issue and dates on this index; drawing number 1715511 was Durabla Tapered Seat; revised pages 1 thru 4 and 9.



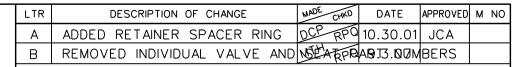


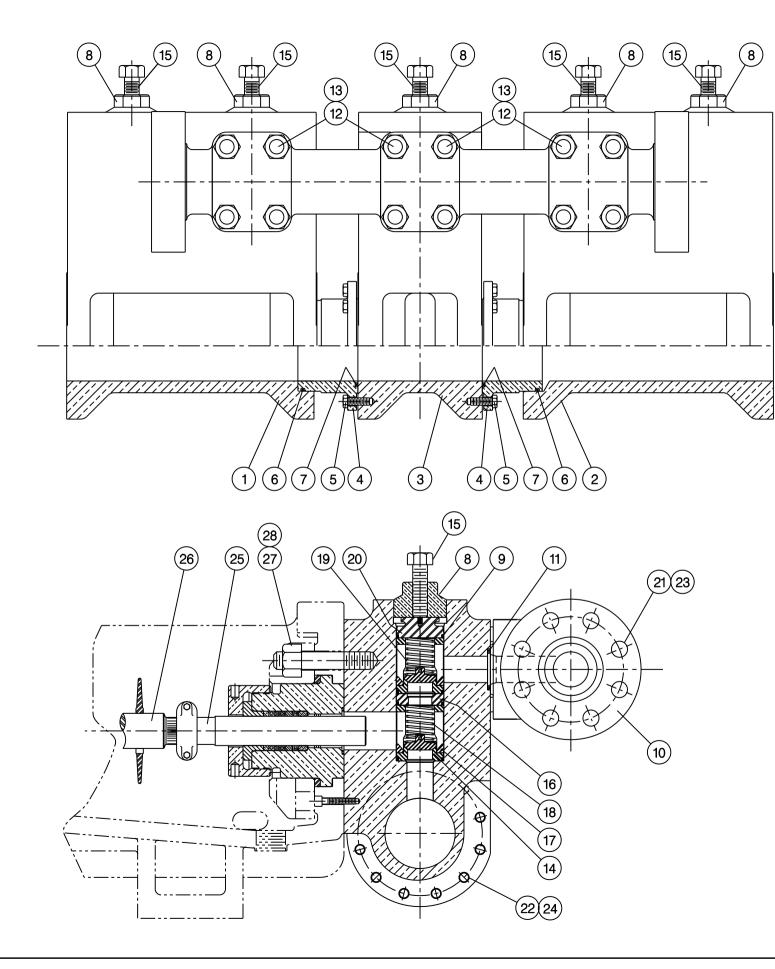
12	12 10 11 7 5	12 5 7 11 10 12	12
			——————————————————————————————————————
	(2)(9)(8)(6)(4)	(3) (4) (6) (8) (9) (1)	
	(15)	18	

15 18 19 20
22 21 18 18 19
13

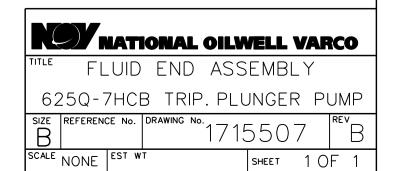
5	SEE PG. 15	ROD, INTERMEDIATE	22			
5	SEE PG'S 11-14	PLUNGER KIT SELECTION	21			
1	1794026	SPRING, INNER	20			
1	1794025	SPRING, OUTER	19			
1	17940246	RETAINER	18			
5	179402225	VALVE, CPT 4" DISCH.	17			
5	179402025	VALVE, CPT 4" SUCT.	16			
20	6300240	NUT, $1\frac{1}{2}$ -6 HEAVY HEX	15			
20	49-010-364	STUD, $1\frac{1}{2}$ -6 x $7\frac{3}{4}$ " LG.	14			
10	7006309	CAPSCREW, $\frac{1}{2}$ -13 x $2\frac{1}{4}$ " LG. SOC. HEAD	13			
5	171522914	COVER, CYLINDER TOP	12			
7	2410031425	PACKING, TOP COVER - $5.005 \times 4.475 \times .26$	11			
2	2410031431	PACKING, CONNECTOR - 5.755 x 5.225 x .26	10			
2	2410031442	PACKING, CONNECTOR - 7.775 x 7.225 x .26	9			
2	2410031439	PACKING, CONNECTOR - 7.005 x 6.475 x .26	8			
12	700030611	CAPSCREW, $\frac{1}{2}$ -13 x $1\frac{3}{4}$ " LG. HEX HEAD	7			
12	700039611	CAPSCREW, 5/8-11 x 13/4" LG. HEX HEAD	6			
2	171520214	CONNECTOR, MODULE - 4" DISCHARGE	5			
2	171520114	CONNECTOR, MODULE - 6" SUCTION	4			
1	171522314	CYLINDER ONLY, CENTER MODULE	3			
1	171522614	CYLINDER ONLY, RIGHT HAND MODULE	2			
1	171522014	CYLINDER ONLY, LEFT HAND MODULE	1			
QTY REQ'D	PART NO.	DESCRIPTION	ITEM NO.			
	LIST OF MATERIAL					

# FLUID END ASSEMBLY 625Q-7M TRIP. PLUNGER PUMP SIZE REFERENCE No. DRAWING No. B 1715506 D SCALE NONE EST WT SHEET

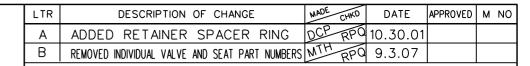




20	6300240	NUT, 11/2-6 HVY HEX	28
20	49010364	STUD, $1\frac{1}{2}$ -6 x $7\frac{3}{4}$ LG.	27
3	SEE PG. 15		26
3	SEE PGS. 11-14	PLUNGER KIT SELECTION	25
24	700044411	CAPSCREW, 3/4-10 x 3 HEX HD	24
2	6908050	RING, OVAL JOINT R32	23
2	6010029	GASKET, FLAT RING	22
16	700062410	CAPSCREW, 11/4x 71/2HEX HD	21
5	1715272-14	RETAINER, CAGE	20
5	G1715346	SPRING DISCHARGE	19
5	1715336	SPRING SUCTION	18
10		CAGE, VALVE	17
5	1715337-6	·	16
5	1713410	SCREW. CAGE LOADING	15
10	1715500-25	VALVE, COMPLETE - 3"	14
12	6300200	NUT, 11/4-7UNC HEAVY HEX	13
12	49-010-363	STUD, 11/4-7UNC × 13" LG.	12
3	1715145	SEAL, MANIFOLD TO FLUID END	11
1	1715258-14	MANIFOLD, DISCHARGE	10
20	1715143	SEAL, VALVE CAGE	9
5	1715278-14	COVER, CYLINDER TOP	8
2	2410031439	PACKING, CONNECTOR - 6.475 x 7.005 x .26	7
2	2410031442	PACKING, CONNECTOR - 7.225 x 7.755 x .26	6
12	700039611	CAPSCREW, 5/8-11 x 13/4" LG.	5
2	1715252-14	CONNECTOR, MODULE - 6" SUCTION	4
1	171527314	CYLINDER ONLY, CENTER	3
1	171527014	CYLINDER ONLY, L.H.	2
1	171527614	CYLINDER ONLY, R.H.	1
O'D3A YTC		DESCRIPTION	ITEM NO
		LIST OF MATERIAL	




 $\widehat{(3)}$ 



27 26 8 27 26 8	27 26 8	8 26 27 8 26 27
	(12) (11) (11)	
——————————————————————————————————————		·
(1)(6)(	7)(5)(4) (3) (4)(5)(	7 6 2

24 23 25 8 17 (24) (23) (25) (22) (16) (15) (10) (18) (20)	
9	
15 16	
19 21	

20	49010362	STUD, 1/2-6x6 LG.	27
40	6300240	NUT, 11/2-6 HVY HEX	26
20	49010364	STUD, $1\frac{1}{2}$ -6 x $7\frac{3}{4}$ LG.	25
5	SEE PG. 15	INTERMEDIATE ROD, CLAMP TYPE	24
5	SEE PGS. 11-14	PLUNGER KIT SELECTION	23
5	2410031345	SEAL, TOP COVER PLATE	22
24	700044411	CAPSCREW, 3 - 10 x 3 HEX HD	21
2	6908050	RING, OVAL JOINT R32	20
2	6010029	GASKET, FLAT RING	19
16	700062410	CAPSCREW, 11/4× 71/2HEX HD	18
1	1793026	SPRING, INNER	17
1	1793025	SPRING, OUTER	16
1	1793024-6	RETAINER, SPRING	15
5	1793022-25	VALVE, COMPLETE - SPHERICAL DISCHARGE	14
5	1793020-25	VALVE, COMPLETE - SPHERICAL SUCTION	13
12	6300200	NUT, 11/4-7UNC HEAVY HEX	12
12	49-010-363	STUD, 11/4-7UNC x 13" LG.	11
3	1715145	SEAL, MANIFOLD TO FLUID END	10
1	1715258-14	MANIFOLD, DISCHARGE	9
5	1715249-14	COVER, CYLINDER TOP	8
2	2410031439	PACKING, CONNECTOR - 6.475 x 7.005 x .26	7
2	2410031442	PACKING, CONNECTOR - 7.225 x 7.755 x .26	6
12	700039611	CAPSCREW, 5/8-11 x 13/4" LG.	5
2	1715252-14	CONNECTOR, MODULE - 6" SUCTION	4
1	171525314	CYLINDER ONLY, CENTER	3
1	171525014	CYLINDER ONLY, L.H.	2
1	171525614	CYLINDER ONLY, R.H.	1
QTY.	PART NO.	DESCRIPTION	ITEM NO
REQ'D		LIST OF MATERIAL	



625Q-7HC TRIP. PLUNGER PUMP

SIZE REFERENCE No. DRAWING No. 1715508 B

SCALE NONE EST WT SHEET 1 OF 1

Â

34 15 26 11 23 8 10 24 30 7 23 5 18 4 12 2
2423
21 3 14 29 13 22 17 25 25 27 27 27 27 27 27 28 20 6 20 6 20 6 20 6 20 6 20 6 20 6 2

2	1715046	GASKET, POWER END TOP	34
2	1715027	GASKET, POWER END REAR	33
2	1715025	COVER, POWER END REAR	32
1	2400029	GAGE, DIPSTICK OIL	31
1	7802020	CAP, BREATHER	30
5	1715010	BUSHING, CROSSHEAD PIN	29
20	1714008	BOLT, CONN. ROD	28
10	7618018	WASHER, 1/2"	27
4	7600032	WASHER, $\frac{1}{2}$ "N TYPE A 1.062 O.D.	26
4	7178025	SCREW, ROUND HD DRIVE TYPE U	25
16	700030311	SCREW, HEX HD CAP 1/2"x 1"	24
100	700030111	SCREW, HEX HD CAP 1/2"x 3/4"	23
3	6874012	PLUG, STD. SOLID SQ. HD. 11/2"	22
1	6874008	PLUG, STD. SOLID SQ. HD. 1"	21
4	6570816	PIN, SPRING SLOT STEEL STD.	20
10	6308080	NUT, ESNA 1/2"-13UNC-3B	19
5	2410031274	SEAL, INT. ROD RETAINER	18
10	1716031	BOLT, HOOK INT. ROD RET.	17
1	1715028	GASKET, REAR CENTER COVER	16
2	1715045	COVER, POWER END TOP	15
5	1715008	PIN, CROSSHEAD	14
5	1715005	CROSSHEAD, ONLY	13
15	1714297	WIPER, OIL	12
1	1714027	GASKET, TOP COVER CTR.	11
2	1714019	OIL TROUGH	10
1	1715015	COVER, CENTER REAR	9
1	1714014	COVER, POWER END CTR.	8
3	1715013	COVER, POWER END CROSSHEAD	7
10	1714012	BUSHING, CONN. ROD CRANK END	6
3	1715011	GASKET, CROSSHEAD COVER	5
5	1714009	RETAINER, INT. ROD WIPER	4
5	1714004	ROD, CONNECTING CPT.	3
1	1715193	FRAME, MAIN	2
1	G2407274	PLATE, WARNING	1
QTY REQ'D	PART NO.	DESCRIPTION	ITEM NO.
	LIS	T OF MATERIAL	

NOY NATIONAL OILWELL VARCO

ASSEMBLY, POWER END
LESS CRANKSHAFT ASSEMBLY
625Q-7 PLUNGER PUMP

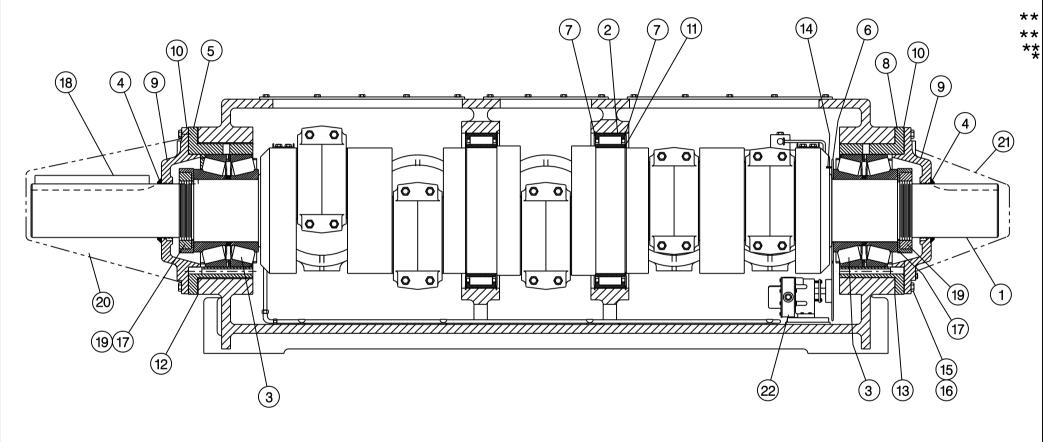
SIZE REFERENCE No. DRAWING No.

B

SCALE NONE EST WT SHEET 1 OF 1

REV.A.- 1.24.05

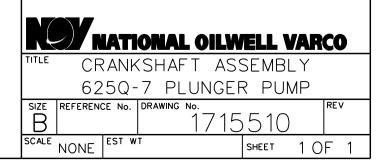


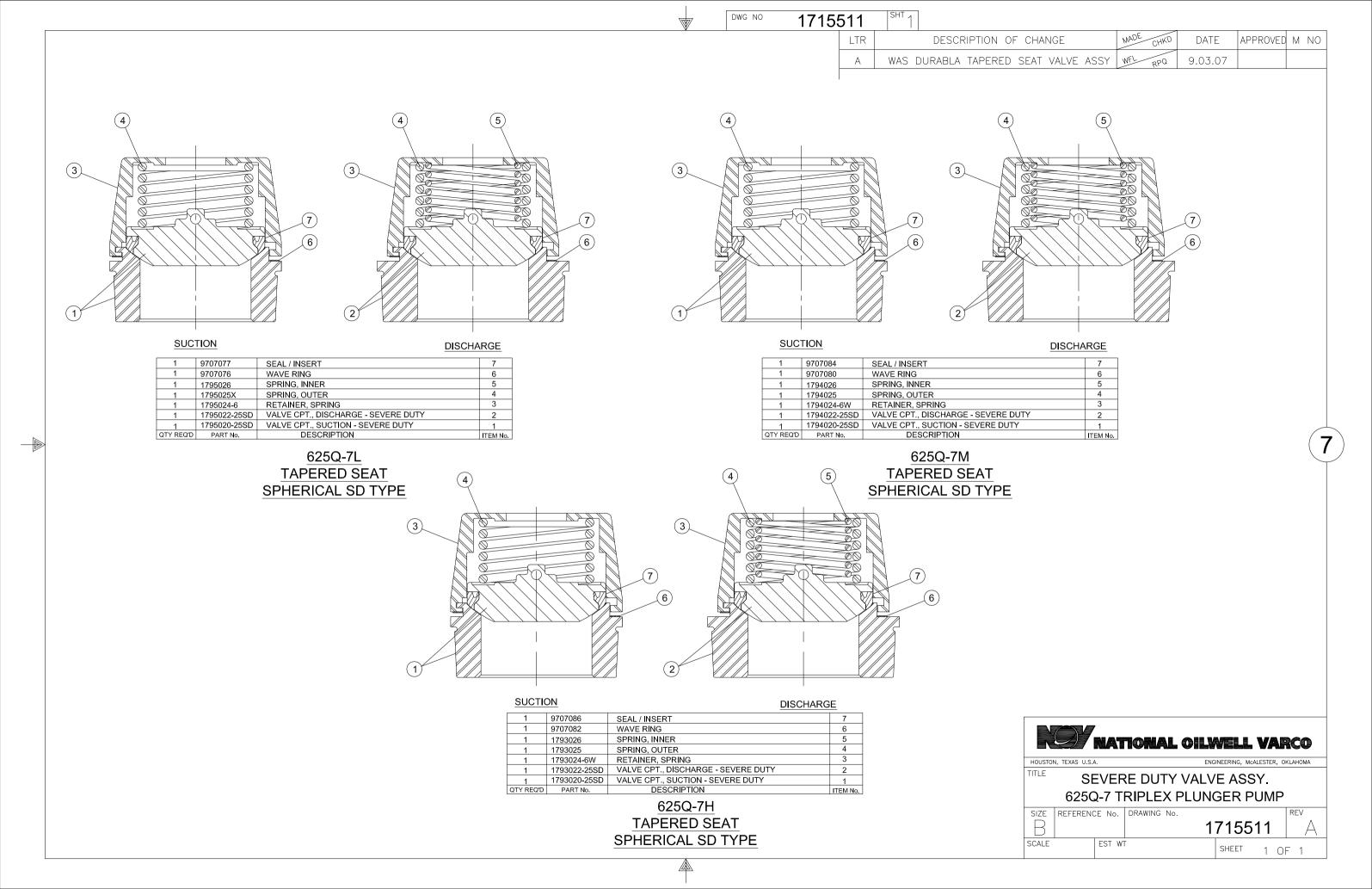


1	1715023	PIPING, LUBRICATION	22	
1	1715039	COVER, CRANKSHAFT (SOLID) R.H.	21	
1	1715212	COVER, CRANKSHAFT (SLOTTED) R.H.	۷۱	
1	1714530	COVER, CRANKSHAFT (SOLID) L.H.	20	
1	1715215	COVER, CRANKSHAFT (SLOTTED) L.H.	20	
1	6304058	NUT, TIMKEN BEARING LOCK	19	
1	2400048	KEY, CRANKSHAFT	18	
2	7610058	WASHER, TIMKEN BEARING LOCK	17	
16	700040111	SCREW, HEX HD CAP 5/8"x3"	16	
4	700039511	SCREW, HEX HD CAP 5/8"x11/2"	15	
1	6571212	PIN, SPRING SLOT STEEL STD 3/1	14	
1	1715031	GASKET, MAIN BEARING CAGE RH	13	
1	1715030	GASKET, MAIN BEARING CAGE LH	12	
2	1715020	RING, MAIN BEARING SNAP	11	
2	1715032	GASKET, BEARING RETAINER	10	
2	1715022	RETAINER, CRANKSHAFT BRG.	9	
1	1715018	CAGE, MAIN BEARING RH	8	
4	1714017	RING, SNAP	7	
1	1715016	SPROCKET, 96T	6	
1	1715007	CAGE, MAIN BEARING LH	5	
2	1121800	SLINGER, CRANKSHAFT	4	
2	ZT7007	BEARING, MAIN	3	
2	49012081	BEARING, CRANKSHAFT	2	
1	X173692	CRANKSHAFT	1	
QTY REQ'D	PART NO.	DESCRIPTION	ITEM NO.	
LIST OF MATERIAL				

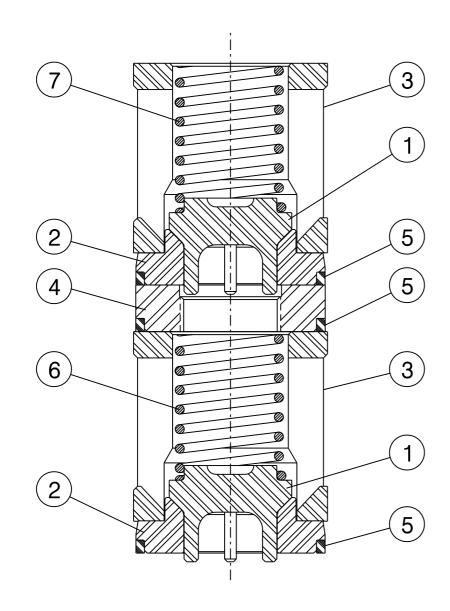
\* FURNISHED ONLY WHEN NO ACCESSORY DRIVES ARE REQUIRED.

\*\*OPTIONAL EQUIPMENT.









1	G1715346	SPRING, DISCHARGE	7	
1	1715336	SPRING, SUCTION	6	
4	1715143	SEAL	5	
1	17153376	SPACER	4	
2	17153356	CAGE	3	
2	171533325	SEAT	2	
2	171534425	VALVE	1	
QTY REQ'D	PART NO.	DESCRIPTION	ITEM NO.	
	LIST OF MATERIAL			

TITLE
VALVE, CAGE TYPE, BOTTOM GUIDED
625Q-7HCB

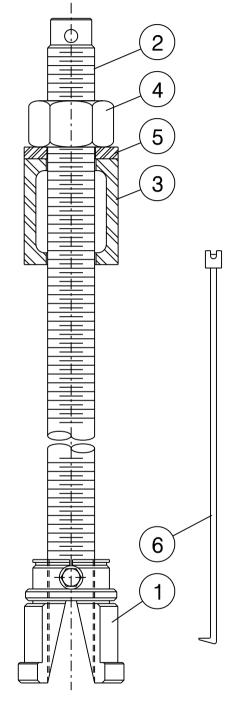
SIZE REFERENCE NO. DRAWING NO.
B 1715512 REV
SCALE NONE EST WT SHEET 1 OF 1

LTR	DESCRIPTION OF CHANGE	MADE CHKO	DATE	APPROVED M NO
Α	REMOVED DURABLA SEAT	MTH RPO	9.3.07	

	625Q - 7L						
ITEM No.	PART NO.	DESCRIPTION	QTY. REQ'D				
	180104151	VALVE KIT CPT.	1				
1	181259410	HE AD	1				
2	20220328	STEM	1				
3	181205710	SPACER	1				
4	75510330	NUT, 2"	1				
5	20220327	WASHER	1				
6	1790034	RETRIEVER	1				

	625Q - 7M						
ITEM No.	PART NO.	DESCRIPTION	QTY. REQ'D				
	180104143	VALVE KIT CPT.	1				
1	181259409	HE AD	1				
2	20220159	STEM	1				
3	181205709	SPACER	1				
4	75518308	NUT, 1''	1				
5	20220194	WASHER	1				
6	1790034	RETRIEVER	1				

	625Q - 7H							
ITEM No. PART NO.		DESCRIPTION	QTY. REQ'D					
	180104127	VALVE KIT CPT.	1					
1	181259300	HEAD	1					
2	20220159	STEM	1					
3	181205709	SPACER	1					
4	75518308	NUT, 1''	1					
5	20220194	WASHER	1					
6	1790034	RETRIEVER	1					



SPHERICAL TAPERED SEAT VALVE KIT



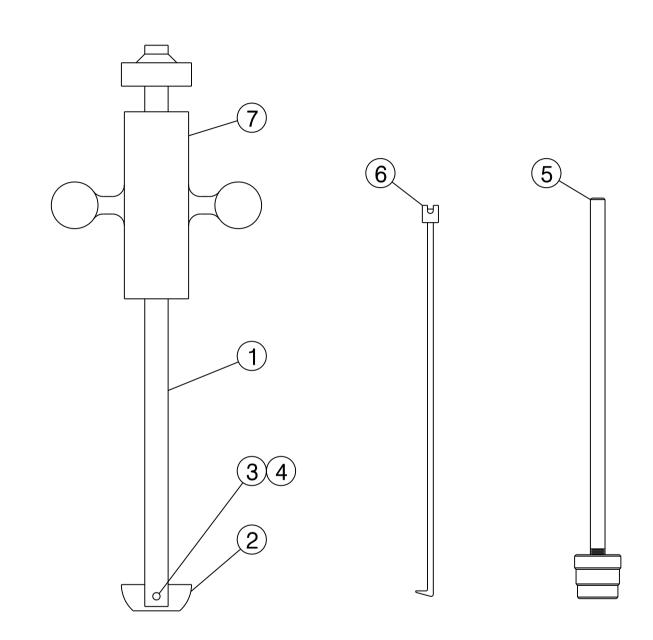
VALVE SERVICE KITS 625Q-7 TRIP. PLUNGER PUMP

SIZE REFERENCE No. DRAWING No. 1715513

SCALE NONE EST WT SHEET 1


SHEET 1 OF 1



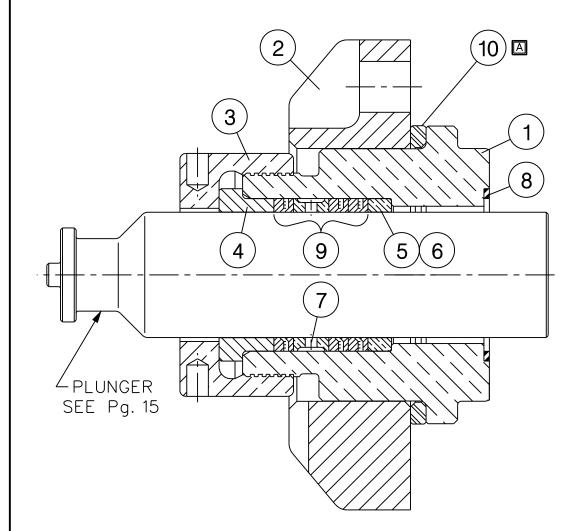


	<u>CAGE TYF</u>	<u>PE VALVE</u>	KIT		
(SPHERICAL,	, BOTTOM	GUIDED,	DISC,	OR	BALL)

625Q-7H						
ITEM No.	PART NO.	DESCRIPTION	QTY. REQ'D			
	1712342	VALVE KIT CPT.	1			
	1712242	BAR CPT., INCL.	1			
1	1710250	BAR	1			
2	1712263	PLATE	1			
3	6572016	PIN	1			
4	6571216	PIN	1			
5	1790042	DRIVER	1			
6	1790034	RETRIEVER	1			
7	1790080	BUMPER	1			



LTR	DESCRIPTION OF CHANGE	MADE CHKD	DATE	APPROVED	M NO
Α	ADDED SPACER RETAINER RING	DCP RPO	10.30.01	JCA	



1	17150994	RING, RETAINER SPACER	10				
1	6422340	3" - 850-N UNIVERSAL PACKING					
1	6422342	$3\frac{1}{4}$ " - 850-N UNIVERSAL PACKING	1				
1	6422343	$3\frac{1}{2}$ " - 850-N UNIVERSAL PACKING	9				
1	6422345	3 <sup>3</sup> / <sub>4</sub> " - 850-N UNIVERSAL PACKING	1				
1	6422346	4" - 850-N UNIVERSAL PACKING	1				
1	2410031-429	SEAL, STUFFING BOX	8				
1	17151242	3" LUBE RING		1	17150994	RING, RETAINER SPACER	10
1	17151252	31/4" LUBE RING	1	1	6422347	41/4" - 850-N UNIVERSAL PACKING	
1	17151262	31/2" LUBE RING	7	1	6422348	41/2" - 850-N UNIVERSAL PACKING	1 , [
1	17151272	3¾" LUBE RING	1	1	6422349		9
1	17151282	4" LUBE RING	1	1	6422350	5" - 850-N UNIVERSAL PACKING	1
1	17151042	3" SLEEVE WASHER		1	1715146	SEAL, STUFFING BOX	8
1	17151052	31/4" SLEEVE WASHER	1 🗼	1	17151292	41/4" LUBE RING	
1	17151062	31/2" SLEEVE WASHER		1	17151302	41/2" LUBE RING	1 ,
1	17151072	3¾" SLEEVE WASHER	1	1	17151312	4¾" LUBE RING	7
1	17151082	4" SLEEVE WASHER	1	1	17151322	5" LUBE RING	1
1	17151742	3" WASHER		1	17151092	41/4" SLEEVE WASHER	
1	17151752	31/4" WASHER	1	1	17151102	41/2" SLEEVE WASHER	1 A I
1	17151762	31/2" WASHER	5	1	17151112	4¾" SLEEVE WASHER	6
1	17151772	3¾" WASHER	1	1	17151122	5" SLEEVE WASHER	1
1	17151782	4" WASHER	1	1	17151792	41/4" WASHER	
1	17150842	3" GLAND		1	17151802	41/2" WASHER	1 _
1	17150852	31/4" GLAND	1	1	17151812	4¾" WASHER	5
1	17150862	31/2" GL AND	4	1	17151822	5" WASHER	1
1	17150872	3¾" GLAND	1	1	17150892	41/4" GLAND	
1	17150882	4" GLAND	1	1	17150902	41/2" GLAND	1 , 1
1	17150412	4" - $3\frac{3}{4}$ " NUT, ADJUSTING	١,	1	17150912	43/4" GLAND	4
1	17150402	3" NUT, ADJUSTING	3	1	17150922	5" GLAND	1
1	1715034	RETAINER, STUFFING BOX	2	1	17150422	NUT, ADJUSTING	3
1	17150732	3" PLG'R x 3¾" DIA. BORE ST. BOX		1	1715034	RETAINER, STUFFING BOX	2
1	17150742	$3\frac{1}{4}$ " PLG'R x $4\frac{1}{4}$ " DIA. BORE ST. BOX	1	1	17150762	41/4" PLG'R x 51/4" DIA. BORE ST. BOX	
1	17150742	$3\frac{1}{2}$ " PLG'R x $4\frac{1}{4}$ " DIA. BORE ST. BOX	1	1	17150762	$4\frac{1}{2}$ " PLG'R x $5\frac{1}{4}$ " DIA. BORE ST. BOX	1 ,
1	17150752	$3\frac{3}{4}$ " PLG'R x $4\frac{3}{4}$ " DIA. BORE ST. BOX	1	1	17150772	4¾" PLG'R x 5¾" DIA. BORE ST. BOX	1 1
1	17150752	4" PLG'R x 4¾" DIA. BORE ST. BOX	1	1	17150772	5" PLG'R x 5¾" DIA. BORE ST. BOX	1
QTY	PART NO.	DESCRIPTION	ITEM	QTY	PART NO.	DESCRIPTION	ITEM
		LIST OF MATERIAL				LIST OF MATERIAL	
	6250	Q – 7M PLUNGER KIT			62	5Q – 7L PLUNGER KIT	

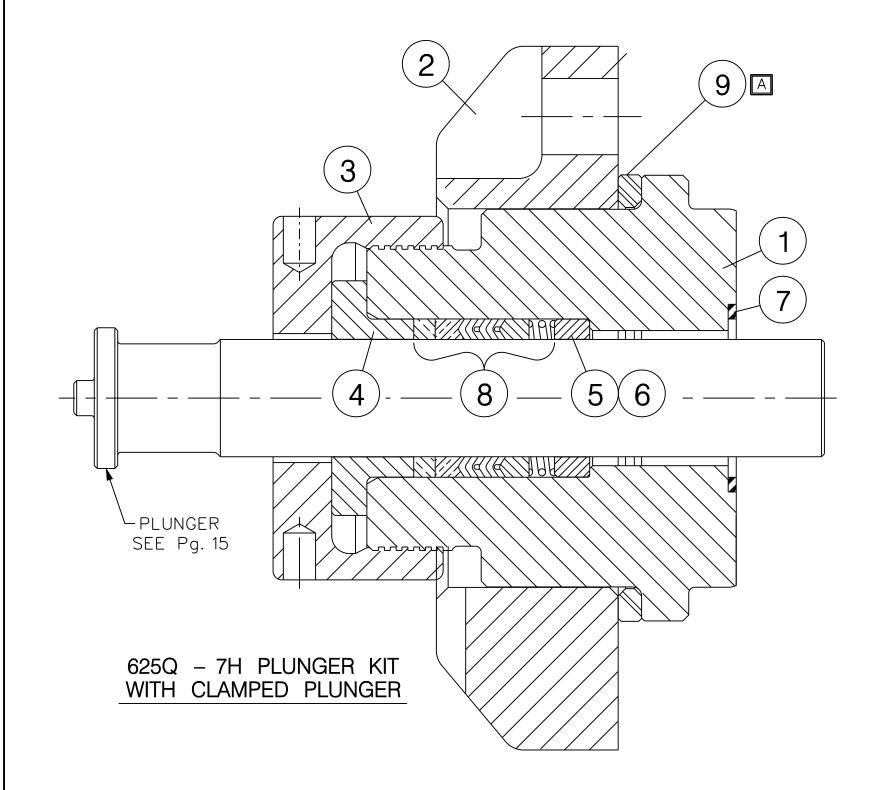
625Q – 7L & M PLUNGER KIT WITH CLAMPED PLUNGER



6. USE ONLY WITH CERAMIC PLUNGER. REPLACE ITEM #5 WITH ITEM #6.

N		NAT		IAL	. OIL	WELI	<b>L VA</b>	RCO
TITLE	۸۵۵۱	_ \	)   \/		1 1 1 1 1 1	$\sim$ $\sim$ $\sim$	IZ I T	
	ASSE			•				
62	25Q-	7L	&	M	TRI	PLE>	( Pl	JMP
SIZE	REFERENC	CE No.	DRAWIN	NG No	. — . r	1		REV
В				•	1/15	551	5	A
SCALE	NONE	EST W	T			SHEET	1 ()	F 1

LTR	DESCRIPTION OF CHANGE	MADE CHKD	DATE	APPROVED	М	NO
Α	ADDED RETAINER SPACER RING	DCP RPQ	10.30.01	JCA		



1	17150994	RING, RETAINER SPACER	9
1	6423209	23/8" 805-4 HIGH PRESSURE PACKING	
1	6423210	21/2" 805-4 HIGH PRESSURE PACKING	1
1	6423211	25/8" 805-4 HIGH PRESSURE PACKING	1 ,
1	6423212	23/4" 805-4 HIGH PRESSURE PACKING	8
1	6423213	21/8" 805-4 HIGH PRESSURE PACKING	1
1	6423214	3" 805-4 HIGH PRESSURE PACKING	1
1	1715149	2½" - 2½" SEAL, STUFFING BOX	1 ,
1	2410031-429	3" SEAL, STUFFING BOX	7
1	17151012	23/8" SLEEVE WASHER	
1	17151022	21/2" SLEEVE WASHER	1
1	17141022	25/8" SLEEVE WASHER	
1	17151032	2¾" SLEEVE WASHER	7 20
1	17141032	2%" SLEEVE WASHER	1
1	17151042	3" SLEEVE WASHER	1
1	17141712	2¾" WASHER	
1	17151722	21/2" WASHER	1
1	17141722	25/8" WASHER	٦ ,
1	17151732	2¾" WASHER	5
1	17141732	278" WASHER	1
1	17151742	3" WASHER	1
1	17140812	2%" GLAND	
1	17150822	21/2" GLAND	1
1	17140822	25/8" GLAND	7 ,
1	17150832	2¾" GLAND	4
1	17140832	2 1/8" GL AND	1
1	17150842	3" GLAND	7
1	17150442	NUT, ADJUSTING (25/8" - 23/8" PLG'R.)	7
1	17150402	NUT, ADJUSTING (3" - 23/4" PLG'R.)	3
1	1715034	RETAINER, STUFFING BOX	2
1	17150482	2%" PLG'R x 3%" DIA. BORE ST. BOX	
1	17150482	$2\frac{1}{2}$ " PLG'R x $3\frac{3}{8}$ " DIA. BORE ST. BOX	
1	17150482	2%" PLG'R x 3%" DIA. BORE ST. BOX	7 ,
1	17150472	2¾" PLG'R x 3¾" DIA. BORE ST. BOX	1 1
1	17150472	278" PLG'R x 358" DIA. BORE ST. BOX	7
1	17150732	3" PLG'R x 33/4" DIA. BORE STUFFING BOX	7
QTY.	PART NO.	DESCRIPTION	ITEM No.
	•	LIST OF MATERIAL	

NOT NATIONAL OILWELL VARCO

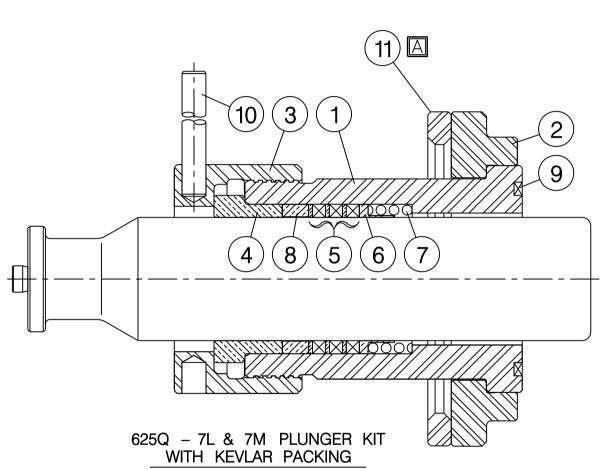
ASSEMBLY, PLUNGER KITS 625Q-7H TRIPLEX PUMP

SIZE REFERENCE NO. DRAWING NO.


SCALE NONE EST WT 1715516 SHEET 1 OF 1

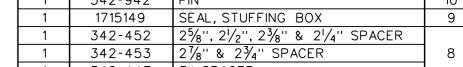
6. USE ONLY WITH CERAMIC PLUNGER. REPLACE ITEM #5 WITH ITEM #6.

LTR	DESCRIPTION OF CHANGE	MADE CHKD	DATE	APPROVED	M NO
Α	ADDED RETAINER SPACER RING	DCP RPQ	10.30.01		



1   17150994   RING, RETAINER SPACER   11   1   342-942   PIN				
1   2410031-429   SEAL, STUFFING BOX   9   1   342-447   3" SPACER   8   8   1   342-448   3/y" & SPACER   8   1   342-449   4" & 3/y" SPACER   8   1   342-007   3/y" SPRING   1   342-007   3/y" SPRING   7   1   342-269   3/y" SPRING   1   342-269   3/y" SPRING   1   342-269   3/y" SPRING   1   342-269   3/y" FOLLOWER   1   342-905   3/y" FOLLOWER   1   342-942   PIN   1   17150994   RING, RETAINER SPACER   1   342-942   PIN   1   1715146   SEAL, STUFFING BOX   1   342-942   PIN   1   342-945   4/y" SPACER   1   342-945   4/y" SPACER   1   342-945   4/y" SPACER   1   342-945   4/y" SPRING   1   342-945   4/y" SPRING   1   342-945   4/y" SPRING   1   342-945   4/y" SPRING   1   342-947   4/y" & 4/y" SPRING   1   342-945   4/y" FOLLOWER   1   342-945   4/y" FOLLOWER   1   342-945   4/y" FOLLOWER   1   342-945   4/y" FOLLOWER   1   342-945   4/y" & FOLLOWER   1   342-945   4/y"	1	RING, RETAINER SPACER 11		
1 342-447 3" SPACER 1 342-448 3½" & 3½" SPACER 1 342-408 3" SPRING 1 342-007 3½" SPRING 1 342-007 3½" SPRING 1 342-269 3¾" SPRING 1 342-269 4" SPRING 1 342-269 4" SPRING 1 342-269 4" SPRING 1 342-269 3½" FOLLOWER 1 342-353 3½" FOLLOWER 1 342-356 4" FOLLOWER 1 342-360 4" FOLLOWER 1 342-360 4" FOLLOWER 1 342-019 3" KEVLAR PACKING 1 342-017 3½" KEVLAR PACKING 1 342-757 3¾" KEVLAR PACKING 1 342-757 3¾" KEVLAR PACKING 1 342-23 3" GLAND 1 342-23 3" GLAND 1 342-23 3" GLAND 1 342-217 3½" GLAND 1 342-217 3½" GLAND 1 342-218 4" GLAND 1 342-217 3½" GLAND 1 342-296 3¼" SPLGR X 3¾" NUT, ADJUSTING 1 342-966 4" - 3½" RETAINER, STUFFING BOX 1 342-965 3½" PLGR X 4½" DIA, BORE ST, BOX 1 342-966 3¾" PLGR X 4½" DIA, BORE ST, BOX 1 342-968 4" HCGR X 4¾" DIA, BORE ST, BOX 1 342-968 4" PLGR X 4½" DIA, BORE ST, BOX 1 342-968 5" PLGR X 5½" DIA, BORE ST, BOX 1 342-968 4" PLGR X 4½" DIA, BORE ST, BOX 1 342-968 5" PLGR X 5½" D	1	PIN 10		
1   342-448   3½" & 3½" SPACER   8   1   342-449   4" & 3¾" SPACER   1   342-007   3½" SPRING   1   342-007   3½" SPRING   1   342-269   4" SPRING   1   342-269   4" SPRING   1   342-269   4" SPRING   1   342-009   3½" FOLLOWER   1   342-028   3½" FOLLOWER   1   342-359   3½" FOLLOWER   1   342-359   3½" FOLLOWER   1   342-359   3½" FOLLOWER   1   342-360   4" FOLLOWER   1   342-360   4" FOLLOWER   1   342-379   3" KEVLAR PACKING   1   342-019   3" KEVLAR PACKING   1   342-017   3½" KEVLAR PACKING   1   342-757   3½" KEVLAR PACKING   1   342-757   3½" KEVLAR PACKING   1   342-758   4" KEVLAR PACKING   1   342-202   3½" GLAND   1   342-202   3½" GLAND   1   342-273   3½" KEVLAR PACKING   1   342-273   3½" KEVLAR PACKING   1   342-273   3½" KEVLAR PACKING   1   342-279   3½" GLAND   1   342-279   3½" KEVLAR PACKING   1   342-279   3½" KEVLAR PA	1	SEAL, STUFFING BOX 9		
1   342-449   4" & 3½" SPRING   1   342-007 31½" SPRING   1   342-007 31½" SPRING   1   342-269 3½" SPRING   1   342-269 3½" SPRING   1   342-269 3½" SPRING   1   342-269 3½" SPRING   1   342-015 3" FOLLOWER   1   342-015 3" FOLLOWER   1   342-020 31½" FOLLOWER   1   342-359 3½" KEVLAR PACKING   1   342-758 4" KEVLAR PACKING   1   342-758 4" KEVLAR PACKING   1   342-758 4" KEVLAR PACKING   1   342-202 31½" GLAND   1   342-202 31½" GLAND   1   342-202 31½" GLAND   1   342-296 31½" GLAND   1   342-963 4" - 31½" NUT, ADJUSTING   1   342-791 4½" KEVLAR PACKING   1   342-791 4½" KEVLAR PACKING   1   342-792 5" KEVLAR PACKING   1   342-968 3", PLO'R x 3½" DIA, BORE ST, BOX   1   342-965 3", PLO'R x 3½" DIA, BORE ST, BOX   1   342-966 3", PLO'R x 4½" DIA, BORE ST, BOX   1   342-966 3", PLO'R x 4½" DIA, BORE ST, BOX   1   342-966 3", PLO'R x 4½" DIA, BORE ST, BOX   1   342-966 3", PLO'R x 4½" DIA, BORE ST, BOX   1   342-966 3", PLO'R x 4½" DIA, BORE ST, BOX   1   342-967 3½" PLO'R x 5½" DIA, BORE ST, BOX   1   342-966 3", PLO'R x 4½" DIA, BORE ST, BOX   1   342-967 3½" PLO'R x 5½" DIA, BORE ST, BOX   1   342-966 3", PLO'R x	1	3" SPACER		
1 342-008 3" SPRING 1 342-007 3"/2" SPRING 1 342-269 3¾" SPRING 1 342-269 4" SPRING 1 342-269 4" SPRING 1 342-015 3" FOLLOWER 1 342-015 3" FOLLOWER 1 342-028 3½" FOLLOWER 1 342-028 3½" FOLLOWER 1 342-359 3½" FOLLOWER 1 342-359 3½" FOLLOWER 1 342-359 3½" FOLLOWER 1 342-019 3" KEVLAR PACKING 1 342-019 3½" KEVLAR PACKING 1 342-021 3½" GLAND 1 342-021 3½" GLAND 1 342-021 3½" GLAND 1 342-021 3½" GLAND 1 342-061 3½" SPRING 1 342-061 3½" KEVLAR PACKING 1 342-061 3½" KEVLAR PACKING 1 342-061 3½" SPRING 1 34	1			
1   342-007   31/4"   SPRING   7   1   342-007   31/2"   SPRING   1   342-269   33/4"   SPRING   1   342-269   33/4"   SPRING   1   342-269   4"   SPRING   1   342-269   4"   SPRING   1   342-015   3"   FOLLOWER   1   342-028   31/2"   FOLLOWER   1   342-359   33/4"   FOLLOWER   1   342-359   33/4"   FOLLOWER   1   342-360   4"   FOLLOWER   1   342-273   5"   & 41/4"   SPRING   1   342-393   41/4"   FOLLOWER   1   34	1	4" & 3¾" SPACER		
1 342-007 3½" SPRING 1 342-269 3¾" SPRING 1 342-269 3¾" SPRING 1 342-269 3½" FOLLOWER 1 342-015 3" FOLLOWER 1 342-020 3½" FOLLOWER 1 342-359 3¾" FOLLOWER 1 342-359 3¾" FOLLOWER 1 342-359 3¾" FOLLOWER 1 342-360 4" FOLLOWER 1 342-360 4" FOLLOWER 1 342-019 3" KEVLAR PACKING 1 342-019 3" KEVLAR PACKING 1 342-017 3½" KEVLAR PACKING 1 342-020 3¼" KEVLAR PACKING 1 342-033 3" GLAND 1 342-021 3½" CLAND 1 342-021 3½" CLAND 1 342-020 3¼" GLAND 1 342-021 3½" CLAND 1 342-020 3½" GLAND 1 342-020 3½" KEVLAR PACKING 1 342-020 3½" SULAND 1 342-020 3½" CLAND 1 342-021 3½" CLAND 1 342-020 3½" GLAND 1 342-034 3" SPRING 1 342-034 3" SPRING 1 342-035 3" GLAND 1 342-040 3" NUT, ADJUSTING 1 342-056 4" - 3½" NUT, ADJUSTING 1 342-056 4" - 3½" RETAINER, STUFFING BOX 1 342-056 3½" PLG'R x 4½" DIA. BORE ST. BOX 1 342-066 3¾" PLG'R x 4½" DIA. BORE ST. BOX 1 342-066 4" PLG'R x 4½" DIA. BORE ST. BOX 1 342-066 4" PLG'R x 4½" DIA. BORE ST. BOX 1 342-066 4" PLG'R x 4½" DIA. BORE ST. BOX 1 342-066 4" PLG'R x 4½" DIA. BORE ST. BOX 1 342-066 5" PLG'R x 5½" DIA. BORE ST. BOX 1 342-066 4" PLG'R x 4½" DIA. BORE ST. BOX 1 342-066 5" PLG'R x 5½" DIA. BORE ST. BOX 1 3	1	3" SPRING		
1 342-269 3¾" SPRING 1 342-269 4" SPRING 1 342-269 4" SPRING 1 342-015 3" FOLLOWER 1 342-028 3½" FOLLOWER 1 342-360 4" FOLLOWER 1 342-359 3¾" FOLLOWER 1 342-360 4" FOLLOWER 1 342-016 3½" KEVLAR PACKING 1 342-017 3½" KEVLAR PACKING 1 342-017 3½" KEVLAR PACKING 1 342-019 3" KEVLAR PACKING 1 342-019 3" KEVLAR PACKING 1 342-019 3½" FOLLOWER 1 342-010 3½" KEVLAR PACKING 1 342-010 3½" GLAND 1 342-020 3½"	1	31/4" SPRING		
1 342-269 4" SPRING 1 342-015 3" FOLLOWER 1 342-028 3/2" FOLLOWER 1 342-359 3/4" FOLLOWER 1 342-359 3/4" FOLLOWER 1 342-350 4" FOLLOWER 1 342-360 4" FOLLOWER 1 342-360 4" FOLLOWER 1 342-360 4" FOLLOWER 1 342-019 3" KEVLAR PACKING 1 342-019 3" KEVLAR PACKING 1 342-017 3/2" KEVLAR PACKING 1 342-017 3/2" KEVLAR PACKING 1 342-017 3/2" KEVLAR PACKING 1 342-021 3/4" KEVLAR PACKING 1 342-020 3/4" GLAND 1 342-020 3/4" GLAND 1 342-021 3/2" GLAND 1 342-036 4" GLAND 1 342-036 5" GLAND 1 342-036 5" GLAND 1 342-036 5" GLAND 1 342-036 5" GLAND 1 342-03	1	$3\frac{1}{2}$ " SPRING 7		
1 342-015 3" FOLLOWER 1 342-009 3/4" FOLLOWER 1 342-028 3/2" FOLLOWER 1 342-359 3/4" FOLLOWER 1 342-360 4" FOLLOWER 1 342-360 4" FOLLOWER 1 342-019 3" KEVLAR PACKING 1 342-019 3" KEVLAR PACKING 1 342-017 3/2" KEVLAR PACKING 1 342-757 3/4" KEVLAR PACKING 1 342-758 4" KEVLAR PACKING 1 342-020 3/4" KEVLAR PACKING 1 342-021 3/2" GLAND 1 342-020 3/4" GLAND 1 342-020 3/4" GLAND 1 342-021 3/2" GLAND 1 342-020 3/4" GLAND 1 342-020 3/4" SELAND 1 342-021 3/2" GLAND 1 342-020 3/4" SELAND 1	1	3¾" SPRING		
1 342-099 3/4" FOLLOWER 1 342-359 3/4" FOLLOWER 1 342-359 3/4" FOLLOWER 1 342-350 4" FOLLOWER 1 342-360 4" FOLLOWER 1 342-360 4" FOLLOWER 1 342-019 3" KEVLAR PACKING 1 342-016 3/4" KEVLAR PACKING 1 342-017 3/2" KEVLAR PACKING 1 342-757 3/4" KEVLAR PACKING 1 342-757 3/4" KEVLAR PACKING 1 342-758 4" KEVLAR PACKING 1 342-023 3" GLAND 1 342-021 3/2" GLAND 1 342-021 3/4" GLAND 1 342-127 3/4" GLAND 1 342-127 3/4" KEVLAR PACKING 1 342-128 4" GLAND 1 342-940 3" NUT, ADJUSTING 1 342-940 3" NUT, ADJUSTING 1 342-956 4" - 3/4" NUT, ADJUSTING 1 342-956 4" - 3/4" RETAINER, STUFFING BOX 1 342-956 3/4" PLG'R x 3/4" DIA. BORE ST. BOX 1 342-966 4" - 3/4" DIA. BORE ST. BOX 1 342-966 4" PLG'R x 4/4" DIA. BORE ST. BOX 1 342-966 4" PLG'R x 4/4" DIA. BORE ST. BOX 1 342-966 4" PLG'R x 4/4" DIA. BORE ST. BOX 1 342-966 4" PLG'R x 4/4" DIA. BORE ST. BOX 1 342-966 5" PLG'R x 5/4" DIA. BORE ST. BOX 1 342-966 5" PLG'R	1	4" SPRING 1 17150994 RING, RETAINER SPACER	11	
1 342-028 3½" FOLLOWER 1 342-359 3¾" FOLLOWER 1 342-359 3¾" FOLLOWER 1 342-359 3¾" FOLLOWER 1 342-360 4" FOLLOWER 1 342-360 4" FOLLOWER 1 342-019 3" KEVLAR PACKING 1 342-016 3¼" KEVLAR PACKING 1 342-017 3½" KEVLAR PACKING 1 342-77 3½" KEVLAR PACKING 1 342-77 3½" KEVLAR PACKING 1 342-75 3¾" KEVLAR PACKING 1 342-75 3¾" KEVLAR PACKING 1 342-023 3" GLAND 1 342-020 3¼" GLAND 1 342-020 3¼" GLAND 1 342-127 3¾" GLAND 1 342-127 3¾" KEVLAR PACKING 1 342-128 4" GLAND 1 342-128 4" GLAND 1 342-940 3" NUT, ADJUSTING 1 342-940 3" NUT, ADJUSTING 1 342-956 4" - 3¼" NUT, ADJUSTING 1 342-956 4" - 3½" RETAINER, STUFFING BOX 1 342-956 3½" PLG'R x 3¾" DIA. BORE ST. BOX 1 342-966 4" PLG'R x 4¾" DIA. BORE ST. BOX 1 342-966 4" PLG'R x 4¾" DIA. BORE ST. BOX 1 342-966 4" PLG'R x 4¾" DIA. BORE ST. BOX 1 342-966 4" PLG'R x 4¾" DIA. BORE ST. BOX 1 342-966 4" PLG'R x 4¾" DIA. BORE ST. BOX 1 342-966 5" PLG'R x 5¾" DIA. BORE ST. BOX 1 542-967 5½" PLG'R x 5¾" DIA. BORE ST. BOX 1 542-968 5" PLG'R x 5¾" DIA. BORE ST. BOX 1 542-968 5" PLG'R x 5¾" DIA. BORE ST. BOX 1 542-968 5" PLG'R x 5¾" DIA. BORE ST. BOX 1 542-966 5" PLG'R x 5¾" DIA. BORE ST. BOX 1 542-966 5"	1	3" FOLLOWER 1 342-942 PIN	10	
1 342-359 3¾" FOLLOWER 1 342-360 4" FOLLOWER 1 342-019 3" KEVLAR PACKING 1 342-017 3½" KEVLAR PACKING 1 342-757 3¾" KEVLAR PACKING 1 342-758 4" KEVLAR PACKING 1 342-023 3" GLAND 1 342-020 3½" GLAND 1 342-021 3½" GLAND 1 342-172 3¾" GLAND 1 342-173 3¾" KEVLAR PACKING 1 342-173 3¾" KEVLAR PACKING 1 342-174 4½" KEVLAR PACKING 1 342-175 3¾" SLAND 1 342-175 3¾" SLAND 1 342-175 3¾" SLAND 1 342-176 5" & 4¾" SPRING 1 342-391 4½" FOLLOWER 1 342-392 4½" FOLLOWER 1 342-392 4½" FOLLOWER 1 342-394 5" FOLLOWER 1 342-799 4½" KEVLAR PACKING 1 342-791 4½" KEVLAR PACKING 1 342-792 5" KEVLAR PACKING 1 342-792 5" KEVLAR PACKING 1 342-941 3" RETAINER, STUFFING BOX 1 342-956 4" - 3½" NUT, ADJUSTING 1 342-965 3½" PLG'R x 4½" DIA. BORE ST. BOX 1 342-966 3½" PLG'R x 4½" DIA. BORE ST. BOX 1 342-966 3½" PLG'R x 4½" DIA. BORE ST. BOX 1 342-966 4" PLG'R x 4¾" DIA. BORE ST. BOX 1 342-966 4" PLG'R x 4¾" DIA. BORE ST. BOX 1 342-966 4" PLG'R x 4¾" DIA. BORE ST. BOX 1 342-966 4" PLG'R x 4¾" DIA. BORE ST. BOX 1 342-966 4" PLG'R x 4¾" DIA. BORE ST. BOX 1 342-966 5" PLG'R x 5¾" DIA. BORE ST. BOX 1 342-966 4" PLG'R x 4¾" DIA. BORE ST. BOX 1 342-966 5" PLG'R x 5¾" DIA. BORE ST. BOX 1 342-966 5" PLG'R x 5¾" DIA. BORE ST. BOX 1 342-966 5" PLG'R x 5¾" DIA. BORE ST. BOX 1 342-966 5" PLG'R x 5¾" DIA. BORE ST. BOX 1 342-966 5" PLG'R x 5¾" DIA. BORE ST. BOX 1 342-966 5" PLG'R x 5¾" DIA. BORE ST. BOX 1 342-966 5" PLG'R x 5¾" DIA. BORE ST. BOX 1 342-968 5" PLG'R x 5¾" DIA. BORE ST. BOX 1 342-968 5" PLG'R x 5¾" DIA. BORE ST. BOX 1 342-968 5" PLG'R x 5¾" DIA. BORE ST. BOX 1 342-968 5" PLG'R x 5¾" DIA. BORE ST. BOX 1 342-968 5" PLG'R x 5¾" DIA. BORE ST. BOX 1 342-968 5" PLG'R x 5¾" DIA. BORE ST. BOX 1 342-968 5" PLG'R x 5¾" DIA. BORE ST. BOX 1 342-968 5" PLG'R x 5¾" DIA. BORE ST. BOX 1 342-968 5" PLG'R x 5¾" DIA. BORE ST. BOX 1 342-968 5" PLG'R x 5¾" DIA. BORE ST. BOX 1 342-968 5" PLG'R x 5¾" DIA. BORE ST. BOX 1 342-968 5" PLG'R x 5¾" DIA. BORE ST. BOX 1 342-968 5" PLG'R x 5¾	1		9	
1 342-360 4" FOLLOWER 1 342-019 3" KEVLAR PACKING 1 342-019 3" KEVLAR PACKING 1 342-016 3"," KEVLAR PACKING 1 342-017 3½" KEVLAR PACKING 1 342-757 3¾" KEVLAR PACKING 1 342-758 4" KEVLAR PACKING 1 342-758 4" KEVLAR PACKING 1 342-393 3" GLAND 1 342-020 3"," GLAND 1 342-021 3½" GLAND 1 342-127 3¾" GLAND 1 342-127 3¾" GLAND 1 342-128 4" GLAND 1 342-128 4" GLAND 1 342-940 3" NUT, ADJUSTING 1 342-940 3" NUT, ADJUSTING 1 342-956 4" - 3¼" NUT, ADJUSTING 1 342-956 4" - 3¼" RETAINER, STUFFING BOX 1 342-956 3"," PLG'R x 4¼" DIA. BORE ST. BOX 1 342-966 3¾" PLG'R x 4¼" DIA. BORE ST. BOX 1 342-966 4" PLG'R x 4¾" DIA. BORE ST. BOX 1 342-966 4" PLG'R x 4¾" DIA. BORE ST. BOX 1 342-966 4" PLG'R x 4¾" DIA. BORE ST. BOX 1 342-966 5" PLG'R x 5¾" DIA. BORE ST. BOX 1 342-966 4" PLG'R x 4¾" DIA. BORE ST. BOX 1 342-966 5" PLG'R x 5¾" DIA. BORE ST. BOX 1 342-966 4" PLG'R x 4¾" DIA. BORE ST. BOX 1 342-966 5" PLG'R x 5¾" DIA. BORE ST. BOX 1 3	1			
1 342-019 3" KEVLAR PACKING 1 342-016 3½" KEVLAR PACKING 1 342-017 3½" KEVLAR PACKING 1 342-757 3¾" KEVLAR PACKING 1 342-758 4" KEVLAR PACKING 1 342-758 4" KEVLAR PACKING 1 342-023 3" GLAND 1 342-021 3½" GLAND 1 342-021 3½" GLAND 1 342-127 3¾" KEVLAR PACKING 1 342-127 3¾" KEVLAR PACKING 1 342-127 3¾" GLAND 1 342-128 4" GLAND 1 342-940 3" NUT, ADJUSTING 1 342-940 3" NUT, ADJUSTING 1 342-941 3" RETAINER, STUFFING BOX 1 342-956 4" - 3½" NUT, ADJUSTING 1 342-956 4" - 3½" RETAINER, STUFFING BOX 1 342-965 3½" PLG'R x 4½" DIA. BORE ST. BOX 1 342-966 3¾" PLG'R x 4½" DIA. BORE ST. BOX 1 342-966 4" PLG'R x 4¾" DIA. BORE ST. BOX 1 342-966 4" PLG'R x 4¾" DIA. BORE ST. BOX 1 342-966 4" PLG'R x 4¾" DIA. BORE ST. BOX 1 342-966 4" PLG'R x 4¾" DIA. BORE ST. BOX 1 342-966 5½" PLG'R x 4¾" DIA. BORE ST. BOX 1 342-966 4" PLG'R x 4¾" DIA. BORE ST. BOX 1 342-966 4" PLG'R x 4¾" DIA. BORE ST. BOX 1 342-966 4" PLG'R x 4¾" DIA. BORE ST. BOX 1 342-968 5" PLG'R x 5¾" DIA. BORE ST. BOX 1 342-968 5" PLG'R x 5¾" DIA. BORE ST. BOX 1 342-968 5" PLG'R x 5¾" DIA. BORE ST. BOX 1 342-968 5" PLG'R x 5¾" DIA. BORE ST. BOX 1 342-968 5" PLG'R x 5¾" DIA. BORE ST. BOX 1 342-968 5" PLG'R x 5¾" DIA. BORE ST. BOX 1 342-968 5" PLG'R x 5¾" DIA. BORE ST. BOX 1 1 342-968 5" PLG'R x 5¾" DIA. BORE ST. BOX 1 1 342-968 5" PLG'R x 5¾" DIA. BORE ST. BOX 1 1 342-968 5" PLG'R x 5¾" DIA. BORE ST. BOX 1 1 342-968 5" PLG'R x 5¾" DIA. BORE ST. BOX 1 1 342-968 5" PLG'R x 5¾" DIA. BORE ST. BOX 1 1 342-968 5" PLG'R x 5¾" DIA. BORE ST. BOX 1 1 342-968 5" PLG'R x 5¾" DIA. BORE ST. BOX 1 1 342-968 5" PLG'R x 5¾" DIA. BORE ST. BOX 1 1 342-968 5" PLG'R x 5¾" DIA. BORE ST. BOX 1 1 342-968 5" PLG'R x 5¾" DIA. BORE ST. BOX 1 1 342-968 5" PLG'R x 5¾" DIA. BORE ST. BOX 1 1 342-968 5" PLG'R x 5¾" DIA. BORE ST. BOX 1 1 342-968 5" PLG'R x 5¾" DIA. BORE ST. BOX 1 1 342-968 5" PLG'R x 5¾" DIA. BORE ST. BOX 1 1 342-968 5" PLG'R x 5¾" DIA. BORE ST. BOX 1 1 342-968 5" PLG'R x 5¾" DIA. BORE ST. BOX 1 1 342-968 5" PLG'R x 5¾" DIA. BORE ST. BOX 1 1 342-968 5" PLG'R x 5¾" DIA. BORE ST. BOX 1 1 342	1	3¾" FOLLOWER 1 342-451 5" & 4¾" SPACER	☐°	
1 342-016 3¼" KEVLAR PACKING 1 342-017 3½" KEVLAR PACKING 1 342-757 3¾" KEVLAR PACKING 1 342-758 4" KEVLAR PACKING 1 342-758 4" KEVLAR PACKING 1 342-023 3" GLAND 1 342-020 3¼" GLAND 1 342-021 3½" GLAND 1 342-177 3¾" GLAND 1 342-177 3¾" GLAND 1 342-188 4" GLAND 1 342-940 3" NUT, ADJUSTING 1 342-963 4" - 3¼" NUT, ADJUSTING 1 342-956 4" - 3¼" RETAINER, STUFFING BOX 1 342-956 4" - 3¼" RETAINER, STUFFING BOX 1 342-956 3½" PLG'R x 4¾" DIA. BORE ST. BOX 1 342-966 3¾" PLG'R x 4¾" DIA. BORE ST. BOX 1 342-966 4" PLG'R x 4¾" DIA. BORE ST. BOX 1 342-966 4" PLG'R x 4¾" DIA. BORE ST. BOX 1 342-966 4" PLG'R x 4¾" DIA. BORE ST. BOX 1 342-966 4" PLG'R x 4¾" DIA. BORE ST. BOX 1 342-968 5" PLG'R x 5¾" DIA. BORE ST. BOX 1 342-968 5" PLG'R x 5¾" DIA. BORE ST. BOX 1 342-968 5" PLG'R x 5¾" DIA. BORE ST. BOX 1 342-968 5" PLG'R x 5¾" DIA. BORE ST. BOX 1 342-968 5" PLG'R x 5¾" DIA. BORE ST. BOX 1 342-968 5" PLG'R x 5¾" DIA. BORE ST. BOX 1 342-968 5" PLG'R x 5¾" DIA. BORE ST. BOX 1 342-968 5" PLG'R x 5¾" DIA. BORE ST. BOX 1 342-968 5" PLG'R x 5¾" DIA. BORE ST. BOX 1 342-968 5" PLG'R x 5¾" DIA. BORE ST. BOX 1 1	1	4" FOLLOWER 1 342-272 $4\frac{1}{2}$ " & $4\frac{1}{4}$ " SPRING	7	
1 342-017 3½" KEVLAR PACKING 1 342-757 3¾" KEVLAR PACKING 1 342-758 4" KEVLAR PACKING 1 342-023 3" GLAND 1 342-020 3¼" GLAND 1 342-021 3½" GLAND 1 342-127 3¾" GLAND 1 342-127 3¾" GLAND 1 342-940 3" NUT, ADJUSTING 1 342-940 3" NUT, ADJUSTING 1 342-941 3" RETAINER, STUFFING BOX 1 342-956 4" - 3½" NIF, ADJUSTING 1 342-956 3½" PLG'R x 4¾" DIA. BORE ST. BOX 1 342-966 4" PLG'R x 4¾" DIA. BORE ST. BOX 0 TY, PART NO.  1 342-966 4" PLG'R x 4¾" DIA. BORE ST. BOX 0 TY, PART NO.  1 342-968 5" PLG'R x 5¾" DIA. BORE ST. BOX 0 TY, PART NO.  1 342-968 5" PLG'R x 5¾" DIA. BORE ST. BOX 0 TY, PART NO.  1 342-968 5" PLG'R x 5¾" DIA. BORE ST. BOX 0 TY, PART NO.  1 342-968 5" PLG'R x 5¾" DIA. BORE ST. BOX 1 342-968 5" PLG'R x 5¾" DIA. BORE ST. BOX 1 342-968 5" PLG'R x 5¾" DIA. BORE ST. BOX 1 342-968 5" PLG'R x 5¾" DIA. BORE ST. BOX 1 342-968 5" PLG'R x 5¾" DIA. BORE ST. BOX 1 342-968 5" PLG'R x 5¾" DIA. BORE ST. BOX 1 342-968 5" PLG'R x 5¾" DIA. BORE ST. BOX 1 342-968 5" PLG'R x 5¾" DIA. BORE ST. BOX 1 342-968 5" PLG'R x 5¾" DIA. BORE ST. BOX 1 342-968 5" PLG'R x 5¾" DIA. BORE ST. BOX 1 342-968 5" PLG'R x 5¾" DIA. BORE ST. BOX 1 342-968 5" PLG'R x 5¾" DIA. BORE ST. BOX 1 342-968 5" PLG'R x 5¾" DIA. BORE ST. BOX 1 1 342-968 5" PLG'R x 5¾" DIA. BORE ST. BOX 1 1 342-968 5" PLG'R x 5¾" DIA. BORE ST. BOX 1 1 342-968 5" PLG'R x 5¾" DIA. BORE ST. BOX 1 1 342-968 5" PLG'R x 5¾" DIA. BORE ST. BOX 1 1 342-968 5" PLG'R x 5¾" DIA. BORE ST. BOX 1 1 342-968 5" PLG'R x 5¾" DIA. BORE ST. BOX 1 1 342-968 5" PLG'R x 5¾" DIA. BORE ST. BOX 1 1 342-968 5" PLG'R x 5¾" DIA. BORE ST. BOX 1 1 342-968 5" PLG'R x 5¾" DIA. BORE ST. BOX 1 1 342-968 5" PLG'R x 5¾" DIA. BORE ST. BOX 1 1 342-968 5" PLG'R x 5¾" DIA. BORE ST. BOX 1 1 342-968 5" PLG'R x 5¾" DIA. BORE ST. BOX 1 1 342-968 5" PLG'R x 5¾" DIA. BORE ST. BOX 1 1 342-968 5" PLG'R x 5¾" DIA. BORE ST. BOX 1 1 342-968 5" PLG'R x 5¾" DIA. BORE ST. BOX 1 1 342-968 5" PLG'R x 5¾" DIA. BORE ST. BOX 1 1 342-968 5" PLG'R x 5¾" DIA. BORE ST. BOX 1 1 342-968 5" PLG'R x 5¾" DIA. BORE ST. BOX 1 1 342-968 5" PLG'R x 5¾"	1	3" KEVLAR PACKING 1 342-273 5" & 4¾" SPRING	$\Box$ $'$	
1 342-757 3¾" KEVLAR PACKING 1 342-758 4" KEVLAR PACKING 1 342-023 3" GLAND 1 342-020 3¼" GLAND 1 342-021 3½" GLAND 1 342-021 3½" GLAND 1 342-127 3¾" GLAND 1 342-127 3¾" GLAND 1 342-128 4" GLAND 1 342-940 3" NUT, ADJUSTING 1 342-940 3" NUT, ADJUSTING 1 342-941 3" RETAINER, STUFFING BOX 1 342-965 4" - 3¼" RETAINER, STUFFING BOX 1 342-965 3½" PLG'R x 4¾" DIA. BORE ST. BOX 1 342-966 4" PLG'R x 4¾" DIA. BORE ST. BOX OTY. PART NO. DESCRIPTION  I 342-968 5" FOLLOWER 1 342-393 4¾" FOLLOWER 1 342-394 5" FOLLOWER 1 342-394 5" FOLLOWER 1 342-394 5" FOLLOWER 1 342-789 4¼" KEVLAR PACKING 1 342-790 4½" KEVLAR PACKING 1 342-791 4¾" KEVLAR PACKING 1 342-792 5" KEVLAR PACKING 1 342	1	31/4" KEVLAR PACKING 1 342-391 41/4" FOLLOWER		
1 342-758 4" KEVLAR PACKING 1 342-023 3" GLAND 1 342-020 3'/4" GLAND 1 342-021 3'/2" GLAND 1 342-127 3¾" GLAND 1 342-128 4" GLAND 1 342-940 3" NUT, ADJUSTING 1 342-941 3" RETAINER, STUFFING BOX 1 342-956 4" - 3'/4" RETAINER, STUFFING BOX 1 342-965 3'/4" PLG'R x 4¾" DIA. BORE ST. BOX 1 342-966 4" PLG'R x 4¾" DIA. BORE ST. BOX 1 342-968 5" FOLLOWER 1 342-789 4'/4" KEVLAR PACKING 1 342-790 4'/2" KEVLAR PACKING 1 342-791 4¾" KEVLAR PACKING 1 342-792 5" KEVLAR PACKING 1 342-964 NUT, ADJUSTING 1 342-964 NUT, ADJUSTING 1 342-967 4'/4" PLG'R x 5'/4" DIA. BORE ST. BOX 1 342-968 4"/4" PLG'R x 5'/4" DIA. BORE ST. BOX 1 342-968 4"/4" PLG'R x 5'/4" DI	1			
1 342-023 3" GLAND 1 342-020 3"/4" GLAND 1 342-021 3"/2" GLAND 1 342-127 3¾" GLAND 1 342-127 3¾" GLAND 1 342-128 4" GLAND 1 342-128 4" GLAND 1 342-963 4" - 3"/4" NUT, ADJUSTING 1 342-963 4" - 3"/4" NUT, ADJUSTING 1 342-956 4" - 3"/4" RETAINER, STUFFING BOX 1 342-956 4" - 3"/4" RETAINER, STUFFING BOX 1 342-965 3"/4" PLG'R x 4"/4" DIA. BORE ST. BOX 1 342-966 3¾" PLG'R x 4¾" DIA. BORE ST. BOX 1 342-966 4" PLG'R x 4¾" DIA. BORE ST. BOX 1 342-968 4" - 10 A B B B B B B B B B B B B B B B B B B	1		`	
1 342-020 3½" GLAND 1 342-127 3¾" GLAND 1 342-128 4" GLAND 1 342-128 4" GLAND 1 342-940 3" NUT, ADJUSTING 1 342-963 4" - 3½" NUT, ADJUSTING 1 342-956 4" - 3½" RETAINER, STUFFING BOX 1 342-956 4" - 3½" RETAINER, STUFFING BOX 1 342-965 3½" PLG'R x 4½" DIA. BORE ST. BOX 1 342-966 4" PLG'R x 4¾" DIA. BORE ST. BOX QTY. PART NO.  1 342-968 4" PLG'R x 4¾" DIA. BORE ST. BOX QTY. PART NO.  1 342-020 3½" GLAND 1 342-791 4¾" KEVLAR PACKING 1 342-792 5" KEVAR PACKING 1 342-792 5" KEVAR	1			
1 342-021 3½" GLAND 1 342-127 3¾" GLAND 1 342-128 4" GLAND 1 342-940 3" NUT, ADJUSTING 1 342-963 4" - 3¼" NUT, ADJUSTING 1 342-965 4" - 3¼" RETAINER, STUFFING BOX 1 342-956 4" - 3¼" RETAINER, STUFFING BOX 1 342-965 3½" PLG'R x 3¾" DIA. BORE ST. BOX 1 342-966 4" PLG'R x 4¾" DIA. BORE ST. BOX 1 342-966 4" PLG'R x 4¾" DIA. BORE ST. BOX QTY. PART NO.  1 342-968 4" A 3½" GLAND 1 342-174 4½" GLAND 1 342-175 4¾" GLAND 1 342-176 5" GLAND 1 342-964 NUT, ADJUSTING 1 342-967 NUT, ADJUSTING 1 342-967 4½" PLG'R x 5½" DIA. BORE ST. BOX 1 342-967 4½" PLG'R x 5½" DIA. BORE ST. BOX 1 342-966 4" PLG'R x 4¾" DIA. BORE ST. BOX 1 342-968 5" PLG'R x 5¾" DIA. BORE ST. BOX 1 342-968 5" PLG'R x 5¾" DIA. BORE ST. BOX 1 342-968 5" PLG'R x 5¾" DIA. BORE ST. BOX 1 342-968 5" PLG'R x 5¾" DIA. BORE ST. BOX 1 342-968 5" PLG'R x 5¾" DIA. BORE ST. BOX 1 342-968 5" PLG'R x 5¾" DIA. BORE ST. BOX 1 1 342-968 5" PLG'R x 5¾" DIA. BORE ST. BOX	1	3" GLAND 1 342-789 $4\frac{1}{4}$ " KEVLAR PACKING		1
1 342-127 3¾" GLAND 1 342-128 4" GLAND 1 342-940 3" NUT, ADJUSTING 1 342-963 4" - 31¼" NUT, ADJUSTING 1 342-956 4" - 31¼" RETAINER, STUFFING BOX 1 342-956 4" - 31¼" RETAINER, STUFFING BOX 1 342-956 4" - 31¼" RETAINER, STUFFING BOX 1 342-956 3½" PLG'R x 3¾" DIA. BORE ST. BOX 1 342-965 3½" PLG'R x 4½" DIA. BORE ST. BOX 1 342-966 3¾" PLG'R x 4¾" DIA. BORE ST. BOX 1 342-966 4" PLG'R x 4¾" DIA. BORE ST. BOX 1 342-966 4" PLG'R x 4¾" DIA. BORE ST. BOX 1 342-966 4" PLG'R x 4¾" DIA. BORE ST. BOX 1 342-968 5" PLG'R x 5¾" DIA. BORE ST. BOX 1 342-968 5" PLG'R x 5¾" DIA. BORE ST. BOX 1 342-968 5" PLG'R x 5¾" DIA. BORE ST. BOX 1 1 342-968 5" PLG'R x 5¾" DIA. BORE ST. BOX	1		<b></b>	(
1 342-128 4" GLAND 1 342-940 3" NUT, ADJUSTING 1 342-963 4" - 3\frac{1}{4}" NUT, ADJUSTING 1 342-961 3" RETAINER, STUFFING BOX 1 342-956 4" - 3\frac{1}{4}" RETAINER, STUFFING BOX 1 342-956 4" - 3\frac{1}{4}" RETAINER, STUFFING BOX 1 342-965 3\frac{1}{4}" PLG'R x 4\frac{1}{4}" DIA. BORE ST. BOX 1 342-966 3\frac{1}{4}" PLG'R x 4\frac{1}{4}" DIA. BORE ST. BOX 1 342-966 4" PLG'R x 4\frac{1}{4}" DIA. BORE ST. BOX 1 342-966 4" PLG'R x 4\frac{1}{4}" DIA. BORE ST. BOX 1 342-966 4" PLG'R x 4\frac{1}{4}" DIA. BORE ST. BOX 1 342-968 5" PLG'R x 5\frac{1}{4}" DIA. BORE ST. BOX 1 342-968 5" PLG'R x 5\frac{1}{4}" DIA. BORE ST. BOX 1 342-968 5" PLG'R x 5\frac{1}{4}" DIA. BORE ST. BOX 1 342-968 5" PLG'R x 5\frac{1}{4}" DIA. BORE ST. BOX 1 342-968 5" PLG'R x 5\frac{1}{4}" DIA. BORE ST. BOX 1 342-968 5" PLG'R x 5\frac{1}{4}" DIA. BORE ST. BOX 1 342-968 5" PLG'R x 5\frac{1}{4}" DIA. BORE ST. BOX 1 342-968 5" PLG'R x 5\frac{1}{4}" DIA. BORE ST. BOX 1 DESCRIPTION 2 DESCRIPTION 2 DESCRIPTION 3 DESCRIPTION 2 DESCRIPTION 3 DESCRIPTION 3 DESCRIPTION 3 DESCRIPTION 3 DESCRIPTION 3 DESCRIPTION 3 DESCRIPTION 4 DESCRIPTION 5 DESCRIPTION 5 DESCRIPTIO	1			\
1 342-940 3" NUT, ADJUSTING 1 342-963 4" - 3 <sup>1</sup> / <sub>4</sub> " NUT, ADJUSTING 1 342-941 3" RETAINER, STUFFING BOX 1 342-956 4" - 3 <sup>1</sup> / <sub>4</sub> " RETAINER, STUFFING BOX 1 342-956 4" - 3 <sup>1</sup> / <sub>4</sub> " PLG'R x 3 <sup>1</sup> / <sub>4</sub> " DIA. BORE ST. BOX 1 342-965 3 <sup>1</sup> / <sub>4</sub> " PLG'R x 4 <sup>1</sup> / <sub>4</sub> " DIA. BORE ST. BOX 1 342-966 3 <sup>1</sup> / <sub>4</sub> " PLG'R x 4 <sup>1</sup> / <sub>4</sub> " DIA. BORE ST. BOX 1 342-966 4" PLG'R x 4 <sup>1</sup> / <sub>4</sub> " DIA. BORE ST. BOX 1 342-966 4" PLG'R x 4 <sup>1</sup> / <sub>4</sub> " DIA. BORE ST. BOX 1 342-968 4" PLG'R x 5 <sup>1</sup> / <sub>4</sub> " DIA. BORE ST. BOX 1 342-968 5" PLG'R x 5 <sup>1</sup> / <sub>4</sub> " DIA. BORE ST. BOX 1 1 342-968 5" PLG'R x 5 <sup>1</sup> / <sub>4</sub> " DIA. BORE ST. BOX 1 1 342-968 5" PLG'R x 5 <sup>1</sup> / <sub>4</sub> " DIA. BORE ST. BOX 1 1 342-968 5" PLG'R x 5 <sup>1</sup> / <sub>4</sub> " DIA. BORE ST. BOX 2 1 1 342-968 5" PLG'R x 5 <sup>1</sup> / <sub>4</sub> " DIA. BORE ST. BOX 3 1 1 342-968 5" PLG'R x 5 <sup>1</sup> / <sub>4</sub> " DIA. BORE ST. BOX 4 1 342-968 5" PLG'R x 5 <sup>1</sup> / <sub>4</sub> " DIA. BORE ST. BOX 5 1 342-968 5" PLG'R x 5 <sup>1</sup> / <sub>4</sub> " DIA. BORE ST. BOX 6 1 342-968 5" PLG'R x 5 <sup>1</sup> / <sub>4</sub> " DIA. BORE ST. BOX 7 1 342-968 5" PLG'R x 5 <sup>1</sup> / <sub>4</sub> " DIA. BORE ST. BOX 8 1 342-968 5" PLG'R x 5 <sup>1</sup> / <sub>4</sub> " DIA. BORE ST. BOX 9 1 342-968 5" PLG'R x 5 <sup>1</sup> / <sub>4</sub> " DIA. BORE ST. BOX 9 1 342-968 5" PLG'R x 5 <sup>1</sup> / <sub>4</sub> " DIA. BORE ST. BOX 9 1 342-968 5" PLG'R x 5 <sup>1</sup> / <sub>4</sub> " DIA. BORE ST. BOX 9 1 342-968 5" PLG'R x 5 <sup>1</sup> / <sub>4</sub> " DIA. BORE ST. BOX 9 1 342-968 5" PLG'R x 5 <sup>1</sup> / <sub>4</sub> " DIA. BORE ST. BOX 9 1 342-968 5" PLG'R x 5 <sup>1</sup> / <sub>4</sub> " DIA. BORE ST. BOX 9 1 342-968 5" PLG'R x 5 <sup>1</sup> / <sub>4</sub> " DIA. BORE ST. BOX 9 1 342-968 5" PLG'R x 5 <sup>1</sup> / <sub>4</sub> " DIA. BORE ST. BOX 9 1 342-968 5" PLG'R x 5 <sup>1</sup> / <sub>4</sub> " DIA. BORE ST. BOX 9 1 342-968 5" PLG'R x 5 <sup>1</sup> / <sub>4</sub> " DIA. BORE ST. BOX 9 1 342-968 5" PLG'R x 5 <sup>1</sup> / <sub>4</sub> " DIA. BORE ST. BOX 9 1 342-968 5" PLG'R x 5 <sup>1</sup> / <sub>4</sub> " DIA. BORE ST. BOX 9 1 342-968 5" PLG'R x 5 <sup>1</sup> / <sub>4</sub> " DIA. BORE ST. BOX 9 1 342-968 5" PLG'R x 5 <sup>1</sup> / <sub>4</sub> " DIA. BORE ST. BOX 9 1 342-968 5" PLG'R x 5 <sup>1</sup> / <sub>4</sub> " DIA. BORE ST. BOX 9 1 342-968 5" PLG'R x 5 <sup>1</sup> / <sub>4</sub> " DIA. BORE ST. BOX 9 1 342-968 5" PLG'R x 5 <sup>1</sup> / <sub>4</sub> " DIA. BORE ST. BOX 9 1 342-968 5" PLG'R x 5 <sup>1</sup> / <sub>4</sub> " DIA. BORE ST. BOX 9 1 342-968 5" PLG'R x 5 <sup>1</sup> / <sub>4</sub> " DIA. BORE ST. BOX 9 1 342-968 5" PLG'R x 5 <sup>1</sup> / <sub>4</sub> " DIA. BORE	1			
1 342-963 4" - 3 <sup>1</sup> / <sub>4</sub> " NUT, ADJUSTING 1 342-941 3" RETAINER, STUFFING BOX 1 342-956 4" - 3 <sup>1</sup> / <sub>4</sub> " RETAINER, STUFFING BOX 1 342-956 4" - 3 <sup>1</sup> / <sub>4</sub> " RETAINER, STUFFING BOX 1 342-965 3'' <sub>4</sub> " PLG'R x 3 <sup>1</sup> / <sub>4</sub> " DIA. BORE ST. BOX 1 342-965 3 <sup>1</sup> / <sub>4</sub> " PLG'R x 4 <sup>1</sup> / <sub>4</sub> " DIA. BORE ST. BOX 1 342-966 3 <sup>1</sup> / <sub>4</sub> " PLG'R x 4 <sup>1</sup> / <sub>4</sub> " DIA. BORE ST. BOX 1 342-966 4" PLG'R x 4 <sup>1</sup> / <sub>4</sub> " DIA. BORE ST. BOX 1 342-966 4" PLG'R x 4 <sup>1</sup> / <sub>4</sub> " DIA. BORE ST. BOX 1 342-966 5" PLG'R x 5 <sup>1</sup> / <sub>4</sub> " DIA. BORE ST. BOX 1 342-968 5" PLG'R x 5 <sup>1</sup> / <sub>4</sub> " DIA. BORE ST. BOX 1 342-968 5" PLG'R x 5 <sup>1</sup> / <sub>4</sub> " DIA. BORE ST. BOX 1 1 342-968 5" PLG'R x 5 <sup>1</sup> / <sub>4</sub> " DIA. BORE ST. BOX 1 1 342-968 5" PLG'R x 5 <sup>1</sup> / <sub>4</sub> " DIA. BORE ST. BOX 1 1 342-968 5" PLG'R x 5 <sup>1</sup> / <sub>4</sub> " DIA. BORE ST. BOX 1 1 342-968 5" PLG'R x 5 <sup>1</sup> / <sub>4</sub> " DIA. BORE ST. BOX 1 1 342-968 5" PLG'R x 5 <sup>1</sup> / <sub>4</sub> " DIA. BORE ST. BOX 1 1 342-968 5" PLG'R x 5 <sup>1</sup> / <sub>4</sub> " DIA. BORE ST. BOX 1 1 342-968 5" PLG'R x 5 <sup>1</sup> / <sub>4</sub> " DIA. BORE ST. BOX 1 1 342-968 5" PLG'R x 5 <sup>1</sup> / <sub>4</sub> " DIA. BORE ST. BOX 1 1 342-968 5" PLG'R x 5 <sup>1</sup> / <sub>4</sub> " DIA. BORE ST. BOX 1 1 342-968 5" PLG'R x 5 <sup>1</sup> / <sub>4</sub> " DIA. BORE ST. BOX 1 1 342-968 5" PLG'R x 5 <sup>1</sup> / <sub>4</sub> " DIA. BORE ST. BOX 1 1 342-968 5" PLG'R x 5 <sup>1</sup> / <sub>4</sub> " DIA. BORE ST. BOX 1 1 342-968 5" PLG'R x 5 <sup>1</sup> / <sub>4</sub> " DIA. BORE ST. BOX 1 1 342-968 5" PLG'R x 5 <sup>1</sup> / <sub>4</sub> " DIA. BORE ST. BOX 1 1 342-968 5" PLG'R x 5 <sup>1</sup> / <sub>4</sub> " DIA. BORE ST. BOX 1 1 342-968 5" PLG'R x 5 <sup>1</sup> / <sub>4</sub> " DIA. BORE ST. BOX 1 1 342-968 5" PLG'R x 5 <sup>1</sup> / <sub>4</sub> " DIA. BORE ST. BOX 1 1 342-968 5" PLG'R x 5 <sup>1</sup> / <sub>4</sub> " DIA. BORE ST. BOX 1 1 342-968 5" PLG'R x 5 <sup>1</sup> / <sub>4</sub> " DIA. BORE ST. BOX 1 1 342-968 5" PLG'R x 5 <sup>1</sup> / <sub>4</sub> " DIA. BORE ST. BOX	1	4" GLAND 1 342-173 $4\frac{1}{4}$ " GLAND		
1 342-963 4" - 3¼" NUT, ADJUSTING 1 342-941 3" RETAINER, STUFFING BOX 1 342-956 4" - 3¼" RETAINER, STUFFING BOX 1 342-939 3" PLG'R x 3¾" DIA. BORE ST. BOX 1 342-965 3¼" PLG'R x 4¼" DIA. BORE ST. BOX 1 342-965 3½" PLG'R x 4¾" DIA. BORE ST. BOX 1 342-966 3¾" PLG'R x 4¾" DIA. BORE ST. BOX 1 342-966 4" PLG'R x 4¾" DIA. BORE ST. BOX 1 342-966 4" PLG'R x 4¾" DIA. BORE ST. BOX 1 342-966 4" PLG'R x 4¾" DIA. BORE ST. BOX 1 342-968 5" PLG'R x 5¾" DIA. BORE ST. BOX 1 342-968 5" PLG'R x 5¾" DIA. BORE ST. BOX 1 342-968 5" PLG'R x 5¾" DIA. BORE ST. BOX 1 342-968 5" PLG'R x 5¾" DIA. BORE ST. BOX 1 342-968 5" PLG'R x 5¾" DIA. BORE ST. BOX 1 DESCRIPTION  LIST OF MATERIAL  LIST OF MATERIAL	1		4	
1 342-956 4" - 31/4" RETAINER, STUFFING BOX 1 342-939 3" PLG'R x 33/4" DIA. BORE ST. BOX 1 342-965 31/4" PLG'R x 41/4" DIA. BORE ST. BOX 1 342-966 33/4" PLG'R x 41/4" DIA. BORE ST. BOX 1 342-966 4" PLG'R x 43/4" DIA. BORE ST. BOX 1 342-966 4" PLG'R x 43/4" DIA. BORE ST. BOX 1 342-968 5" PLG'R x 51/4" DIA. BORE ST. BOX 1 342-968 5" PLG'R x 53/4" DIA. BORE ST. BOX 1 342-968 5" PLG'R x 53/4" DIA. BORE ST. BOX 1 342-968 5" PLG'R x 53/4" DIA. BORE ST. BOX 1 342-968 5" PLG'R x 53/4" DIA. BORE ST. BOX 1 342-968 5" PLG'R x 53/4" DIA. BORE ST. BOX 1 342-968 5" PLG'R x 53/4" DIA. BORE ST. BOX 1 DESCRIPTION 1 DESCRIPTION 1 LIST OF MATERIAL 1 LIST OF MATERIAL	1	$4'' - 3'/_4'' \text{ NUT, ADJUSTING}                                    $		
1 342-956 4" - 31/4" RETAINER, STUFFING BOX 1 342-939 3" PLG'R x 33/4" DIA. BORE ST. BOX 1 342-965 31/4" PLG'R x 41/4" DIA. BORE ST. BOX 1 342-965 31/2" PLG'R x 41/4" DIA. BORE ST. BOX 1 342-966 33/4" PLG'R x 43/4" DIA. BORE ST. BOX 1 342-966 4" PLG'R x 43/4" DIA. BORE ST. BOX 1 342-968 43/4" PLG'R x 51/4" DIA. BORE ST. BOX 1 342-968 43/4" PLG'R x 53/4" DIA. BORE ST. BOX 1 342-968 5" PLG'R x 53/4" DIA. BORE ST. BOX QTY. PART NO. DESCRIPTION ITEM QTY. PART NO. DESCRIPTION LIST OF MATERIAL  LIST OF MATERIAL  LIST OF MATERIAL	1			
1 342-965 3 <sup>1</sup> / <sub>4</sub> " PLG'R x 4 <sup>1</sup> / <sub>4</sub> " DIA. BORE ST. BOX 1 342-965 3 <sup>1</sup> / <sub>2</sub> " PLG'R x 4 <sup>1</sup> / <sub>4</sub> " DIA. BORE ST. BOX 1 342-966 3 <sup>3</sup> / <sub>4</sub> " PLG'R x 4 <sup>3</sup> / <sub>4</sub> " DIA. BORE ST. BOX 1 342-966 4" PLG'R x 4 <sup>3</sup> / <sub>4</sub> " DIA. BORE ST. BOX QTY. PART NO. DESCRIPTION ITEM QTY. PART NO. DESCRIPTION LIST OF MATERIAL  1 342-967 4 <sup>1</sup> / <sub>4</sub> " PLG'R x 5 <sup>1</sup> / <sub>4</sub> " DIA. BORE ST. BOX 1 342-968 4 <sup>3</sup> / <sub>4</sub> " PLG'R x 5 <sup>3</sup> / <sub>4</sub> " DIA. BORE ST. BOX 1 342-968 5" PLG'R x 5 <sup>3</sup> / <sub>4</sub> " DIA. BORE ST. BOX 1 342-968 5" PLG'R x 5 <sup>3</sup> / <sub>4</sub> " DIA. BORE ST. BOX LIST OF MATERIAL  LIST OF MATERIAL	1	4" - 3'/4" RETAINER, STUFFING BOX     1   342-964  NUT, ADJUSTING	3	
1 342-965 3½" PLG'R x 4¼" DIA. BORE ST. BOX 1 342-966 3¾" PLG'R x 4¾" DIA. BORE ST. BOX 1 342-966 4" PLG'R x 4¾" DIA. BORE ST. BOX QTY. PART NO.  DESCRIPTION  LIST OF MATERIAL  1 342-967 4½" PLG'R x 5¼" DIA. BORE ST. BOX 1 342-968 4¾" PLG'R x 5¾" DIA. BORE ST. BOX 1 342-968 5" PLG'R x 5¾" DIA. BORE ST. BOX 1 342-968 5" PLG'R x 5¾" DIA. BORE ST. BOX 1 ST.	1		2	
1 342-966 3¾" PLG'R x 4¾" DIA. BORE ST. BOX 1 342-966 4" PLG'R x 4¾" DIA. BORE ST. BOX  QTY. PART NO. DESCRIPTION ITEM QTY. PART NO. DESCRIPTION  LIST OF MATERIAL  1 342-968 4¾" PLG'R x 5¾" DIA. BORE ST. BOX 1 342-968 5" PLG'R x 5¾" DIA. BORE ST. BOX 1 DESCRIPTION  LIST OF MATERIAL	1			
1 342-966 4" PLG'R x 4¾" DIA. BORE ST. BOX QTY. PART NO. DESCRIPTION ITEM QTY. PART NO. DESCRIPTION LIST OF MATERIAL  1 342-968 5" PLG'R x 5¾" DIA. BORE ST. BOX DESCRIPTION LIST OF MATERIAL	1	$3\frac{1}{2}$ " PLG'R x $4\frac{1}{4}$ " DIA. BORE ST. BOX   1   1   342-967   $4\frac{1}{2}$ " PLG'R x $5\frac{1}{4}$ " DIA. BORE ST. BO	X 1	
QTY. PART NO. DESCRIPTION ITEM QTY. PART NO. DESCRIPTION LIST OF MATERIAL LIST OF MATERIAL	1		<u> </u>	
LIST OF MATERIAL LIST OF MATERIAL	1			_
	ΓY		ITEN	4
625Q – 7M PLUNGER KIT 625Q – 7L PLUNGER KIT		LIST OF MATERIAL LIST OF MATERIAL		4
		Q – 7M PLUNGER KIT 625Q – 7L PLUNGER KIT		





RING, RETAINER SPACER

17150994

$\vdash$	ı	17130994	INING, INLIAMINEN SPACEN	11
	1	342-942	PIN	10
	1	1715149	SEAL, STUFFING BOX	9
Г	1	342-452	$2\frac{5}{8}$ ", $2\frac{1}{2}$ ", $2\frac{3}{8}$ " & $2\frac{1}{4}$ " SPACER	
Γ	1	342-453	2%" & 2¾" SPACER	8
Γ	1	342-447	3" SPACER	
Γ	1	342-000	$2\frac{1}{2}$ ", $2\frac{3}{8}$ ", & $2\frac{1}{4}$ " SPRING	
Γ	1	342-977	2%" SPRING	7
Γ	1	342-270	2%" & 2¾" SPRING	1 ′
Γ	1	342-008	3" SPRING	1
Γ	1	342-400	21/4" FOLLOWER	
Γ	1	342-387	2¾" FOLLOWER	1
Γ	1	342-388	2½" FOLLOWER	1
Г	1	342-389	2%" FOLLOWER	6
Γ	1	342-390	2¾" FOLLOWER	1
Γ	1	342-377	2½" FOLLOWER	]
Γ	1	342-015	3" FOLLOWER	
Γ	1	342-846	21/4" KEVLAR PACKING	
Γ	1	342-785	23/8" KEVLAR PACKING	
Γ	1	342-786	21/2" KEVLAR PACKING	
Г	1	342-787	2%" KEVLAR PACKING	5
Γ	1	342-788	2¾" KEVLAR PACKING	]
Γ	1	342-775	2%" KEVLAR PACKING	
Γ	1	342-019	3" KEVLAR PACKING	]
Г	1	342-166	21/4" GLAND	
	1	342-169	2¾" GLAND	
	1	342-170	21/2" GLAND	
	1	342-171	2%" GLAND	4
	1	342-172	2¾" GLAND	
	1	342-143	2 1/8" GLAND	
Ĺ	1	342-023	3" GLAND	
Ĺ	1	342-940	NUT, ADJUSTING	3
Ĺ	1	342-941	RETAINER, STUFFING BOX	2
Ĺ	1	342-954	$2\frac{1}{4}$ " PLG'R x $3\frac{3}{8}$ " BORE ST. BOX	
L	1	342-954	$2\frac{3}{8}$ " PLG'R x $3\frac{3}{8}$ " BORE ST. BOX	]
L	1	342-954	$2\frac{1}{2}$ " PLG'R x $3\frac{3}{8}$ " BORE ST. BOX	]
L	1	342-954	$2\frac{1}{8}$ " PLG'R x $3\frac{3}{8}$ " BORE ST. BOX	1
L	1	342-955	$2\frac{3}{4}$ " PLG'R x $3\frac{5}{8}$ " BORE ST. BOX	]
L	1	342-955	$2\frac{7}{8}$ " PLG'R x $3\frac{5}{8}$ " BORE ST. BOX	]
L	1	342-939	3" PLG'R x 3¾" BORE ST. BOX	
Ĺ	QTY.	PART NO.	DESCRIPTION	ITEM No.
L			LIST OF MATERIAL	

625Q - 7H PLUNGER KIT

## NATIONAL OILWELL VARCO

ASSEMBLY, S.S. PLUNGER KITS WITH KEVLAR PACKING 625Q-7H TRIPLEX PUMP

SIZE	REFERENC	CE No.	DRAWING	No.				REV
В					17	<u> 155</u>	18	A
SCALE	NONE	EST W	T			SHEET	1 ()	F 1

$\begin{array}{c} \begin{array}{c} \begin{array}{c} \\ \\ \end{array} \\ \begin{array}{c} \\ \end{array} \\ \begin{array}{c} \\ \end{array} \\ \begin{array}{c} \\ \end{array} \\ \end{array} \\ \begin{array}{c} \\ \end{array} \\ \begin{array}{c} \\ \end{array} \\ \end{array} \\ \begin{array}{c} \\ \end{array} \\ \end{array} \\ \begin{array}{c} \\ \end{array} \\ \begin{array}{c} \\ \end{array} \\ \end{array} \\ \begin{array}{c} \\ \end{array} \\ \begin{array}{c} \\ \end{array} \\ \end{array} \\ \begin{array}{c} \\ \end{array} \\ \begin{array}{c} \\ \end{array} \\ \end{array} \\ \begin{array}{c} \\ \end{array} \\ \begin{array}{c} \\ \end{array} \\ \end{array} \\ \begin{array}{c} \\ \end{array} \\ \begin{array}{c} \\ \end{array} \\ \begin{array}{c} \\ \end{array} \\ \end{array} \\ \begin{array}{c} \\ \\ \end{array} \\ \begin{array}{c} \\ \\ \end{array} \\ \end{array} \\ \begin{array}{c} \\ \\ \end{array} \\ \end{array} \\ \begin{array}{c} \\ \\ \\ \\ \\ \\ \end{array} \\ \begin{array}{c} \\ \\ \\ \\ \\ \\ \end{array} \\ \begin{array}{c} \\ \\ \\ \\ \\ \\ \end{array} \\ \begin{array}{c} \\ \\ \\ \\ \\ \\ \end{array} \\ \begin{array}{c} \\ \\ \\ \\ \\ \\ \end{array} \\ \begin{array}{c} \\ \\ \\ \\ \\ \\ \\ \end{array} \\ \begin{array}{c} \\ \\ \\ \\ \\ \\ \\ \end{array} \\ \begin{array}{c} \\ \\ \\ \\ \\ \\ \\ \\ \\ \end{array} \\ \begin{array}{c} \\ \\ \\ \\ \\ \\ \\ \\ \\ \\ \\ \\ \\ \\ \\ \\ \\ \\ \\$
9
48567
625Q – 7H PLUNGER KIT WITH KEVLAR PACKING

APPROVED M NO

DATE

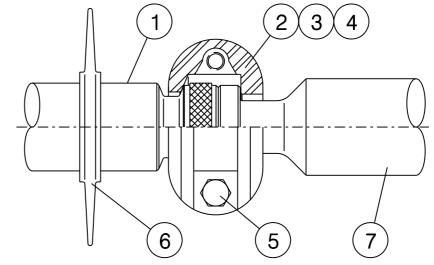
LTR

DESCRIPTION OF CHANGE

ADDED RETAINER SPACER RING DCP RPQ 10.30.01

11

BILL OF MATERIAL						
ITEM	PART NO.	DESCRIPTION				
1	17150064	INTERMEDIATE ROD, S.S.				
2	1715037	CLAMP COMPLETE				
3	1715217	CLAMP, BOLT HALF				
4	1715218	CLAMP, THREAD HALF				
5	700031211	CAPSCREW, HEX HEAD				
6	1714020	BAFFLE, INTERMEDIATE ROD				



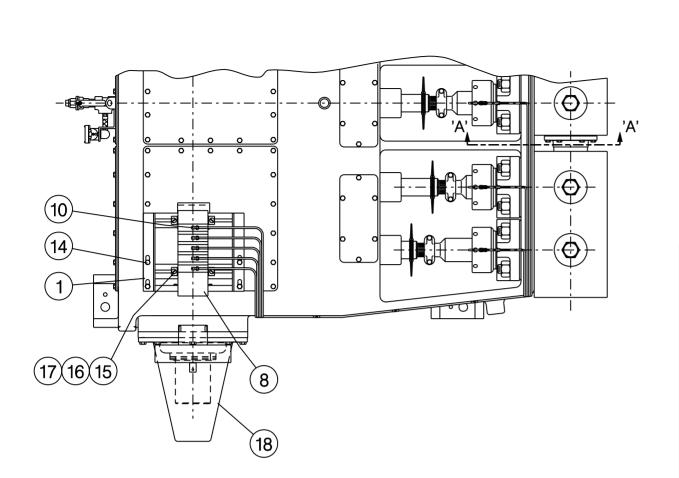
## STRAIGHT / TAPER CLAMP

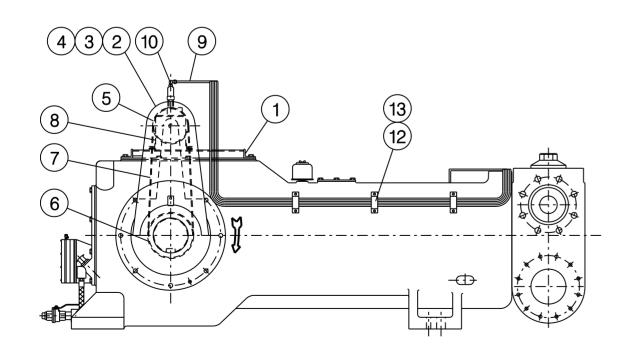
\* LISTED PART No.'s WERE PREVIOUSLY HARD COAT PLUNGERS \*

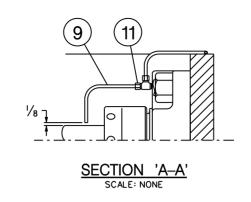
PLUNGERS FOR STRAIGHT / TAPER CLAMPS								
625Q - 7L								
ITEM	M * PART No. * PART No. DESCRIPTION							
7	1715162	340-221	5" CARBIDE PLUNGER					
	1715161	340-220	4¾" CARBIDE PLUNGER					
	1715160	340-219	41/2" CARBIDE PLUNGER					
	1715159	340-218	41/4" CARBIDE PLUNGER					
		625C	2 – 7M					
	1715158	340-217	4" CARBIDE PLUNGER					
	1715157	340-216	3¾" CARBIDE PLUNGER					
	1715156	340-215	31/2" CARBIDE PLUNGER					
	1715155	340-214	31/4" CARBIDE PLUNGER					
	1715154	340-009	3" CARBIDE PLUNGER					
		625C	Q – 7H					
	1714153	340-008	21/8" CARBIDE PLUNGER					
	1715153	340-213	2¾" CARBIDE PLUNGER					
			25/8" CARBIDE PLUNGER					
	1715152		21/2" CARBIDE PLUNGER					
	1714151	340-210	23/8" CARBIDE PLUNGER					

PLU	INGERS FOR	STRAIGHT / TAPER CLAMPS	
		625Q - 7L	
ITEM	PART No.	DESCRIPTION	
7	1715062	5" CERAMIC PLUNGER	
	1715061	4¾" CERAMIC PLUNGER	$\Box$
	1715060	41/2" CERAMIC PLUNGER	
	1715059	41/4" CERAMIC PLUNGER	
		625Q - 7M	
	1715058	4" CERAMIC PLUNGER	
	1715057	3¾" CERAMIC PLUNGER	
	1715056	31/2" CERAMIC PLUNGER	
	1715055	31/4" CERAMIC PLUNGER	
	1715054	3" CERAMIC PLUNGER	
		625Q - 7H	
	1714053	2%" CERAMIC PLUNGER	NATIONAL OILWELL VARCO
		2¾" CERAMIC PLUNGER	TITLE PLUNGER/INTERMEDIATE ROD ASSY. STRAIGHT / TAPER CLAMP
	1714052	2%" CERAMIC PLUNGER	625Q-7 TRIP. PLUNGER PUMP
	1715052	21/2" CERAMIC PLUNGER	SIZE REFERENCE No. DRAWING No. 1715519 REV
	1714051	23/8" CERAMIC PLUNGER	SCALE NONE EST WT SHEET 1 OF 1










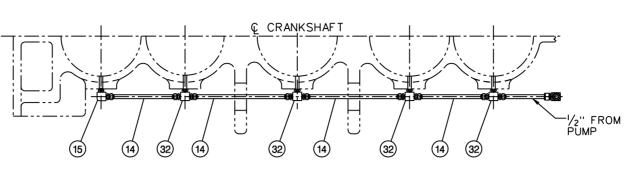
1715212   1715212   COVER, CRANKSHAFT EXTENSION - SHORT W/ CUTOUT R.H.   18										
1715212	1 1	1714530	1714530	COVER, CRANKSHAFT EXTENSION - LONG w/ CUTOUT L.H.	18					
4   7600032   7600032   WASHER, \( \frac{1}{2}\)" N TYPE A 1.062 O.D.   16     4   7801256   7801256   BOLT, OVAL HD \( \frac{1}{6}\)" x 1"   15     4   7000304-11   7000304-11   SCREW, HEX HD CAP \( \frac{1}{2}\)" x 1\( \frac{1}{4}\)" GR5 CAD PLTD   14     10   7168073   7168073   SCREW, HEX HD \( \frac{8}{8}\) - 32 x \( \frac{1}{4}\)" TYPE F SELF TAPPING   13     3   7802201   TED, \( \frac{1}{4}\)" TUBE x \( \frac{1}{4}\)" TUBE x \( \frac{1}{4}\)" NPT S.S.   12     5   \( \frac{64226988}{5649404} \)   TEE, \( \frac{1}{4}\)" TUBE x \( \frac{1}{4}\)" TUBE x \( \frac{1}{4}\)" NPT S.S.   10     5   \( \frac{64226988}{5649404} \)   TEB, \( \frac{1}{4}\)" TUBE x \( \frac{1}{4}\)" TUBE x \( \frac{1}{4}\)" NPT S.S.   10     6   \( \frac{64699402}{7804080} \)   TUBING, STAINLESS STEEL \( \frac{1}{4}\)" OD x .035 WALL   9     7   \( \frac{7811073}{7811073} \)   TUBRICATOR, 5 FEED (RH)   8     1   \( \frac{771073}{7811075} \)   TRIDOTS   TUBRICATOR, 5 FEED (LH)   7     1   \( \frac{7715211}{775211} \)   T175211   SHEAVE, DRIVER 7.6" PD   5     1   \( \frac{77200020}{7200020} \)   T200020   SHEAVE, LUBRICATOR 6.2" PD   5     1   \( \frac{1790074}{1790074} \)   T790074   T790074   T790074   T790075   T790051   T790	'	1715212	1715212	COVER, CRANKSHAFT EXTENSION - SHORT w/ CUTOUT R.H.	2					
4	4	6300070	6300070	NUT, HEX $\frac{7}{16}$ "	17					
4   7000304-11   7000304-11   SCREW, HEX HD CAP \( \frac{1}{2} \)" \( \text{s} \) \( \text{l} \) \( \text{GR5} \) CAD PLTD   14   10   7168073   7168073   SCREW, HEX HD \( \text{RE} \) \( \text{P} \) \( \text{V} \) \( \text{TYPE F SELF TAPPING} \) 13   3   7802201   7802201   CLIP, ADEL 753   12   12   12   12   13   15   15   15   15   15   15   15	4	7600032	7600032	WASHER, $\frac{1}{2}$ " N TYPE A 1.062 O.D.	16					
10	4	7801256	7801256	BOLT, OVAL HD $7_{6}$ " x 1"	15					
3	4	7000304-11	7000304-11	SCREW, HEX HD CAP 1/2" x 11/4" GR5 CAD PLTD	14					
5         25854704         TEE, ¼" TUBE x ¼" TUBE x ¼" TUBE x ½" NPT S.S.         11           5         G7819165         TEE, ¼" TUBE x ¼" TUBE x ½" NPT S.S.         11           5         64226988         ELBOW, 90° x ¼" TUBE x ½" NPT S.S.         10           44FT         7804080         ELBOW, 90° x ¼" TUBE x ½" NPT S.S.         10           44FT         7400420         TUBING, STAINLESS STEEL ¼" OD x .035 WALL PUBING, COPPER ASTM B68 ¼" OD x .032 WALL PUBING, COPPER ASTM B68 ¼" OD x .032 WALL PUBING, STAINLESS STEEL ¼" OD x .032 WALL PUBING, STAINLESS STEEL VAID OF X .032 WALL PUBING, STAINLESS VAID NOT YAID OF X .032 WALL PUBING, STAINLESS VAID NOT YAID OF X .032 WALL PUBING, STAINLESS VAID NOT YAID OF X .032 WALL PUBING, STAINLESS VAID NOT YAID OF X .032 WALL PUBING, STAINLESS VAID NOT YAID OF X .032 WALL PUBING, STAINLESS VAID NOT YAID OF X .032 WALL PUBING, STAINLESS VAID NOT YAID OF X .032 WALL PUBING, STAINLESS VAID NOT YAID OF X .032 WALL PUBING, STAINLES X .032 WALL PUBING, STAINLESS VAID NOT YAID OF X .032 WALL PUBI	10	7168073	7168073	SCREW, HEX HD #8-32 x 1/4" TYPE F SELF TAPPING	13					
G7819165   TEE, \( \frac{1}{4} \) TUBE \( \times \frac{1}{4} \) TUBE \( \times \frac{1}{8} \) NPT   S.S.   10	3	7802201	7802201	CLIP, ADEL 753	12					
G7819165   TEE, 1/4" TUBE x 1/4" TUBE x 1/8" NPT   S.S.     64226988   ELBOW, 90° x 1/4" TUBE x 1/8" NPT   S.S.     7804080   ELBOW, 90° x 1/4" TUBE x 1/8" NPT   S.S.     10	_	25854704		TEE, $\frac{1}{4}$ " TUBE x $\frac{1}{4}$ " TUBE x $\frac{1}{8}$ " NPT S.S.	11					
T804080   ELBOW, 90° x 1/4" TUBE x 1/8" NPT	)		G7819165		11					
Table   Tabl	_	64226988		ELBOW, 90° x 1/4" TUBE x 1/8" NPT S.S.	10					
TUBING, COPPER ASTM B68   1/4   OD x .032 WALL	)		7804080	ELBOW, 90° x 1/4" TUBE x 1/8" NPT	10					
7400420   TUBING, COPPER ASTM B68   74" OD x .032 WALL   1	4457	64699402		TUBING, STAINLESS STEEL 1/4" OD x .035 WALL	9					
7811075	4471		7400420	TUBING, COPPER ASTM B68 1/4" OD x .032 WALL						
7811075       7811075       LUBRICATOR, 5 FEED (LH)         1       4712610       4712610       BELT, V *2610       7         1       1715211       1715211       SHEAVE, DRIVER 7.6" PD       6         1       7200020       7200020       SHEAVE, LUBRICATOR 6.2" PD       5         1       1790074       1790074       BRACKET, LUBRICATOR GUARD - BOTTOM       4         1       1790051       1790051       BRACKET, LUBRICATOR GUARD - TOP       3         1       1715214       GUARD, LUBRICATOR BELT (INCLS ITEMS 3 AND 4)       2         1       1715213       1715213       BRACKET, LUBRICATOR MOUNTING       1         QIY REQID       PART NO.       PART NO.       DESCIPTION /MATERIAL /SPECIFICATION       ITEM NO         LUBRICATOR ASSY. COMPLETE WITH STAINLESS STEEL LINES       COMPLETE WITH COMPLETE WITH SCOPPER LINES       DESCIPTION /MATERIAL /SPECIFICATION	1	7811073	7811073	LUBRICATOR, 5 FEED (RH)	C					
1       1715211       1715211       SHEAVE, DRIVER 7.6" PD       6         1       7200020       7200020       SHEAVE, LUBRICATOR 6.2" PD       5         1       1790074       1790074       BRACKET, LUBRICATOR GUARD - BOTTOM       4         1       1790051       1790051       BRACKET, LUBRICATOR GUARD - TOP       3         1       1715214       GUARD, LUBRICATOR BELT (INCLS ITEMS 3 AND 4)       2         1       1715213       BRACKET, LUBRICATOR MOUNTING       1         0TY REQTO       PART NO.       DESCIPTION /MATERIAL /SPECIFICATION       ITEM NO         LUBRICATOR ASSY. COMPLETE WITH STAINLESS STEEL LINES       LUBRICATOR ASSY. COMPLETE WITH COPPER LINES       COMPLETE WITH COPPER LINES	'	7811075	7811075	LUBRICATOR, 5 FEED (LH)	7 8 1					
1         7200020         7200020         SHEAVE, LUBRICATOR 6.2" PD         5           1         1790074         1790074         BRACKET, LUBRICATOR GUARD - BOTTOM         4           1         1790051         1790051         BRACKET, LUBRICATOR GUARD - TOP         3           1         1715214         1715214         GUARD, LUBRICATOR BELT (INCLS ITEMS 3 AND 4)         2           1         1715213         BRACKET, LUBRICATOR MOUNTING         1           QTY REQID         PART NO.         PART NO.         DESCIPTION /MATERIAL /SPECIFICATION         ITEM NO           LUBRICATOR ASSY. COMPLETE WITH STAINLESS STEEL LINES         COMPLETE WITH COPPER LINES         COMPLETE WITH COPPER LINES         COPPER LINES	1	4712610	4712610	BELT, V #2610	7					
1 1790074 1790074 BRACKET, LUBRICATOR GUARD - BOTTOM 4 1 1790051 1790051 BRACKET, LUBRICATOR GUARD - TOP 3 1 1715214 1715214 GUARD, LUBRICATOR BELT (INCLS ITEMS 3 AND 4) 2 1 1715213 1715213 BRACKET, LUBRICATOR MOUNTING 1 QTY REQD PART NO. PART NO. DESCIPTION /MATERIAL /SPECIFICATION ITEM NO LUBRICATOR ASSY. COMPLETE WITH COMPLETE WITH STAINLESS STEEL LINES COPPER LINES	1	1715211	1715211	SHEAVE, DRIVER 7.6" PD	6					
1 1790051 1790051 BRACKET, LUBRICATOR GUARD - TOP 3 1 1715214 1715214 GUARD, LUBRICATOR BELT (INCLS ITEMS 3 AND 4) 2 1 1715213 1715213 BRACKET, LUBRICATOR MOUNTING 1 0TY REQD PART NO. PART NO. DESCIPTION /MATERIAL /SPECIFICATION ITEM NO LUBRICATOR ASSY. COMPLETE WITH COMPLETE WITH STAINLESS STEEL LINES COPPER LINES	1	7200020	7200020	SHEAVE, LUBRICATOR 6.2" PD	5					
1 1715214 1715214 GUARD, LUBRICATOR BELT (INCLS ITEMS 3 AND 4) 2 1 1715213 1715213 BRACKET, LUBRICATOR MOUNTING 1 QTY REQD PART NO. PART NO. DESCIPTION /MATERIAL /SPECIFICATION ITEM NO LUBRICATOR ASSY. COMPLETE WITH COMPLETE WITH STAINLESS STEEL LINES COPPER LINES	1	1790074	1790074	BRACKET, LUBRICATOR GUARD - BOTTOM	4					
1 1715213 1715213 BRACKET, LUBRICATOR MOUNTING 1 OTY REQ'D PART NO. PART NO. DESCIPTION / MATERIAL / SPECIFICATION ITEM NO LUBRICATOR ASSY. COMPLETE WITH COMPLETE WITH STAINLESS STEEL LINES COPPER LINES	1	1790051	1790051	BRACKET, LUBRICATOR GUARD - TOP	3					
QTY REQ'D PART NO. PART NO. DESCIPTION /MATERIAL /SPECIFICATION ITEM NO LUBRICATOR ASSY. COMPLETE WITH COMPLETE WITH STAINLESS STEEL LINES COPPER LINES	1	1715214	1715214	GUARD, LUBRICATOR BELT (INCLS ITEMS 3 AND 4)	2					
LUBRICATOR ASSY. COMPLETE WITH STAINLESS STEEL LINES COPPER LINES	1	1715213	1715213	BRACKET, LUBRICATOR MOUNTING	1					
COMPLETE WITH COMPLETE WITH STAINLESS STEEL LINES COPPER LINES	QTY REQ'D	PART NO.	PART NO.	DESCIPTION /MATERIAL /SPECIFICATION	ITEM NO.					
STAINLESS STEEL LINES COPPER LINES		LUBRICATOR ASSY.	LUBRICATOR ASSY.							
		COMPLETE WITH	COMPLETE WITH							
LICT OF MATERIAL		STAINLESS STEEL LINES COPPER LINES								
LIST OF MATERIAL		LIST OF MATERIAL								

## NOTES:

R.H. LUBRICATOR SHOWN L.H. OPPOSITE

N		LAT	IONAL (	DILV	VELL	VAI	<b>RCO</b>
LU	BRICA	TOR	TOR PIP - 5 FE -7 PLUI	EED	(R.H.	OR	
SIZE	REFEREN	CE No.	DRAWING No.	17	155		REV
SCALE	NONE	EST W	Τ		SHEET	10	F 1

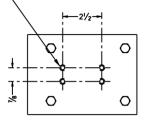




SECTION 'A-A'

4 7621024 WASHER, 3/8" TYPE A

AT ASSEMBLY MOUNT SPROCKET ITEM ② ON PUMP ITEM ④. LOCATE & ALIGN WITH CRANKSHAFT DRIVE SPROCKET. DRILL & TAP THRU 4 HOLES 3/8"-16UNC-3B IN MOUNTING BLOCK ITEM ⑧.

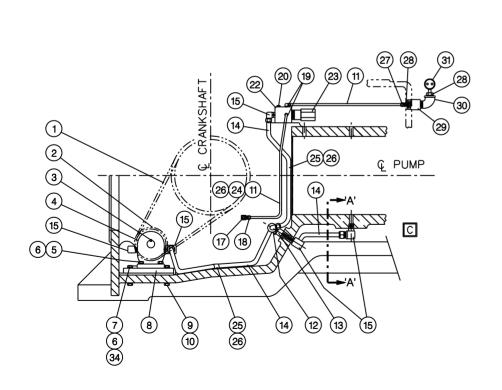


DETAIL SHOWING LOCATION

& TAP OF PUMP MOUNTING BLOCK

SCALE: 2X

34



TO SAFETY VALVE BLOCK

	1 7 1	7021024	WASHER, /8 TIFE A	1 24 1	
	1	75634014	SCREW, SET-SOCKET HD. 10-24 x 1/2" CUP POINT	33	
	4	7804957	TEE, SWAGELOK *B-810-3-8TTM	32	
*	1	7806605	GAGE, MARSH - 21/2" 0-100 P.S.I. 1/4" N.P.T.	31	
	1	6829003	ELBOW, STD. M.I. STREET 90° x 3/8"	30	
	1	G-1717032	ADAPTER, GAGE	29	
	2	6800031	BUSHING, STD. PIPE 3/8" x 1/4"	28	
	1	7804955	CONNECTOR, SWAGELOK *B-400-1-4	27	
	7	7178088	SCREW, RD. HD. DR. TYPE U *10 x 3/8"	26	
	3	7802215	CLIP, PARKER HANNIFIN 3121-1-8	25	
	4	7802204	CLIP 1/4" TUBE PARKER 3121-1-4	24	
	1	2232072	VALVE, SAFETY	23	
	1	1715035	BLOCK, SAFETY VALVE	22	
<b>k</b> *	1	6874002	PLUG, STD. SQ. HD. 1/4"	21	
	2	7000113-11	CAPSCREW, HEX HD. 1/4" x 21/4"	20	
	3	7804951	ELBOW, SWAGELOK *B-400-2-4	19	
	2	7804954	CONNECTOR, SWAGELOK *B-400-1-2	18	
	2	7805050	FITTING, BODY 1/8" N.P.T. M & F LINCOLN *20029	17	
	1	1714375	STRAINER, OIL 1/2"	16	
	9	7804950	ELBOW, SWAGELOK * B-810-2-8	15	
	10 FT	7400820	TUBING, 1/2" COPPER X .032 WALL	14	
	1	86424003	NIPPLE, STD. PIPE 1/2" X 11/2"	13	
	1	6888004	TEE, STD. M.I. PIPE 1/2"	12	
	9 FT	7400420	TUBING, 1/4" COPPER * .032 WALL	11	
	4	7000204-11	CAPSCREW, HEX HD. 3/8" x 11/2"	10	_
	4	7618014	WASHER STAT-O-SEAL PARKER * 600-0101 - 3/8"	9	
	1	1715327	BLOCK, MOUNTING	8	
	4	7000209-11		7	
	8	7619041	WASHER, 3/8" SPRING LOCK	6	TITLE
	4	7000207-11	CAPSCREW, HEX HD. 3/8" x 3/8"	5	F
	1	7815071	PUMP, B&S *2	4	
	1	2402570	KEY, 3/6"x 3/6" X 3/8" RBE	3	
	1	1715369	SPROCKET, %"P 34 TEETH	2	SIZE
	1		CHAIN, RC35-1 3/8"P 135 PITCHES	1	ΙB
	QTY REQ'D	PART NO.	DESCRIPTION/SPECIFICATION	ITEM NO.	SCAL
			LIST OF MATERIAL		

\*\*SHIP SEPARATE

\*\*\*\*FOR SHIPPING PURPOSES ONLY

1715023 IS OIL LUBE PIPING P/N

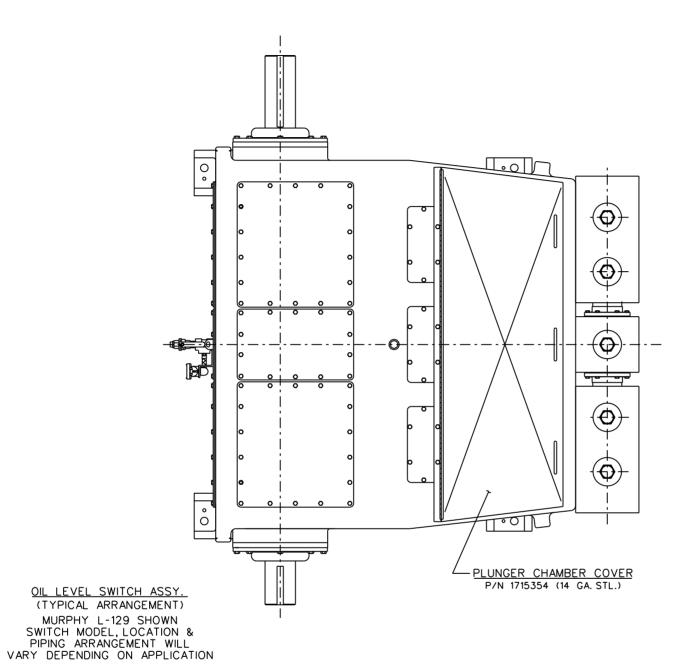
## NOT NATIONAL OILWELL VARCO

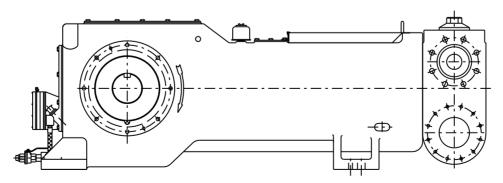
PIPING, OIL LUBRICATION-STD. 625Q-7 POWER END

SIZE B	REFERENC	E No.	DRAWING	No. 171	5521	REV
SCALE		FST W	Т			

ALE NONE EST WT SHEET 1 OF 1





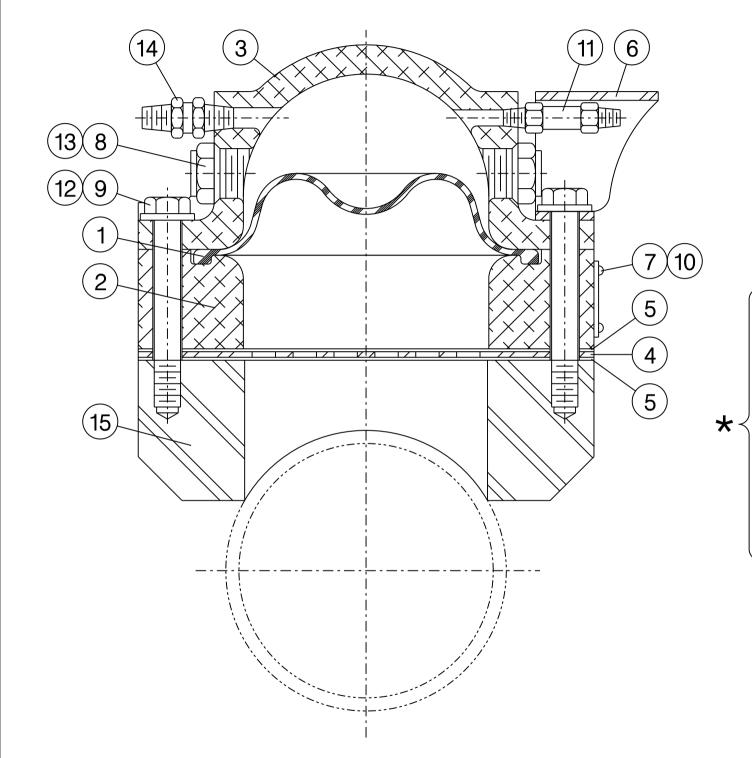


#### NATIONAL OILWELL VARCO

OPTIONAL ACCESSORIES
625Q-7 TRIPLEX PLG'R PUMP

ğΟ	C REFERENCE NO.			1715522				
SCALE	NONE	EST V	VT		SHEET	1 OF	1	



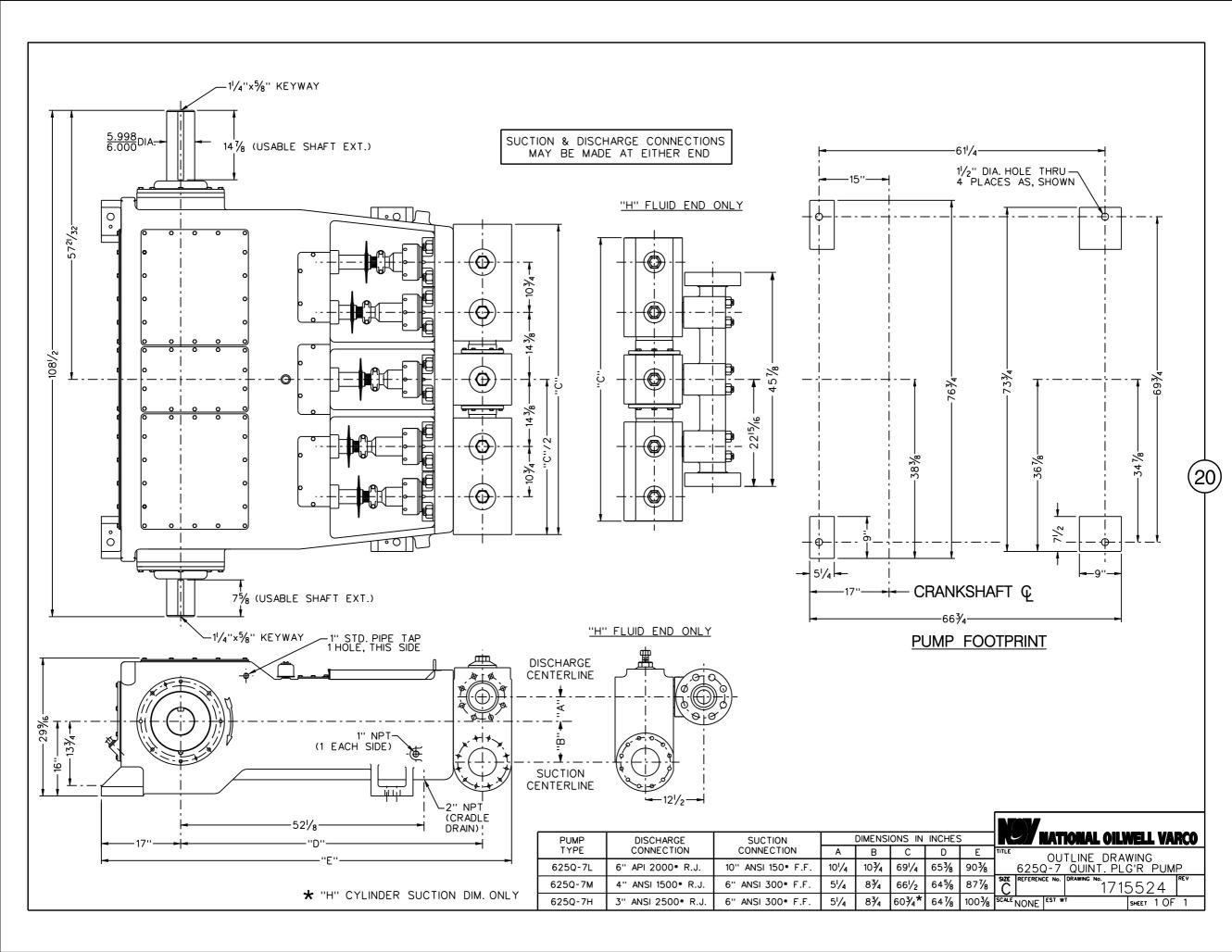


1	1292234 PLATE, MOUNTING (FOR 12")					
1	1290209	PLATE, MOUNTING (FOR 10")	15			
1	1 1290211 PLATE, MOUNTING (FOR 8")					
1	1291271	PLATE, MOUNTING (FOR 6")				
1	7500396	VALVE, RELIEF $\frac{1}{4}$ " NPT #559B-2M-70	14			
1	7815106	PLUG, SIGHT TEDECO #W-54				
32	7600036	WASHER, % N TYPE "A" 1.159 O.D.				
1	7500021	VALVE, CHECK - DILL #02500-100AA-643VC	11			
8	7178025	DRIVESCREW, #2 x 1/4" LG. ROUND HD.				
32	7000361-11	CAPSCREW, %6-12UNC x 4" LG. HEX HD.				
2	2410031-024					
1	2407136	PLATE, INSTRUCTION	7			
1	1290228	GUARD, AIR VALVE				
2	1290199	GASKET	5			
1	1290198	RETAINER	4			
1	1290197	COVER				
1	1290196	SPACER	2			
1	1290195	DIAPHRAGM	1			
	1292233	DAMPENER COMPLETE - 12" (34 $\frac{1}{2}$ " LG.)				
	1290208	DAMPENER COMPLETE - 10" (34 1/2" LG.)				
	1290210	DAMPENER COMPLETE - 8" $(34\frac{1}{2}$ " LG.)				
	1291270	DAMPENER COMPLETE - 6" $(34\frac{1}{2}$ " LG.)				
QTY.	PART NO.	DESCRIPTION	ITEM NO.			
LIST OF MATERIAL						


★ FOR 6", 8", 10" & 12" DIA. DAMPENERS

IN-LINE SUCTION DAMPENER (WELD-ON)
PLUNGER PUMPS

SIZE	REFERENC	CE No.	DRAWING	No.				REV	
В					171	552	23		
SCALE	NONE	EST W	Т			SHEET	10	F	1







With over 120 locations worldwide, National Oilwell Varco is located near you. To find the nearest Distribution Service Center, machinery center or repair facility, please give us a call at our main office listed below.

Or you can access our website at the URL listed below, where you may search by location or country.

#### http://www.nov.com/contactus/

Sales/Technical Information: USA Tollfree: 1 (800) 324-4706

Internet: http://www.nov.com

National Oilwell Varco is a leading manufacturer of reciprocating plunger pumps, Mission Fluid King centrifugal pumps, and fluid end replacement parts. We also offer a complete set of solutions to your fluid transfer challenges. For more Information, contact National Oilwell Varco directly at the Headquarters in Houston, Texas. All National Oilwell Varco products are available throughout the U.S. and around the world from service centers, authorized distributors, and representatives.

© Copyright 1999 by National Oilwell, L.P. All Rights Reserved. NATIONAL OILWELL, NATIONAL, and OILWELL are registered trademarks of NATIONAL OILWELL, L.P. Houston, Texas, USA. All other trademarks used are registered to their respective companies. The information and data in this brochure, including but not limited to pictures, photographs, charts, diagrams, drawings, lists, written comments, and specifications, are accurate to the best of our knowledge and belief, but are intended for general information only. Applications suggested for the materials and other information are described only to help readers make their own evaluations and decisions, and are neither guarantees nor are they to be construed as express or implied warranties of suitability for these or other applications. National Oilwell makes no warranty, either express or implied, beyond that stipulated in National Oilwell's Standard Terms and Conditions of Sale which are available upon request.